# SUMMARY CARDS FOR L1495 CATALOGUE PAPER

Each summary card begins with the source number and name, where the latter is derived from J2000 sexagesimal coordinates. Cards are in order of increasing right ascension and have a 1:1 correspondence with the entries in the catalogue and the table of derived parameters (Tables B1 and B2 of the paper, respectively).

Other information consists of:

1. Cutout image of column density (2' x 2', at 18.2" resolution) with superposed source ellipses:

Black = *getsources* extraction, 50% elliptical contour.

White = CSAR extraction, 50% elliptical contour.

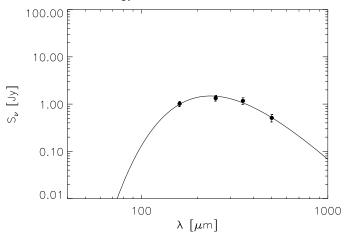
- 2. Spectral energy distribution.
- 3. Cutout images (2' x 2') of the source at the five observational wavelengths, plus a column density image at 18.2" resolution.

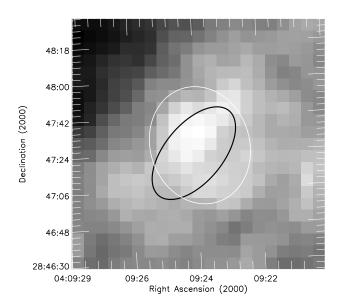
 Source Number:
 1

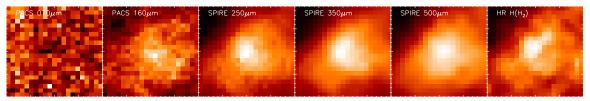
 Source Name:
 HGBS\_J040924.1+284723

 RA,Dec (J2000):
 04:09:24.1
 28:47:23

### Spectral Energy Distribution:

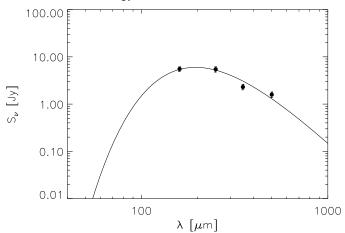


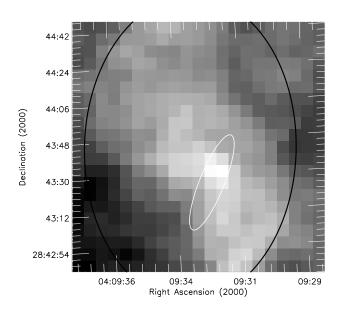


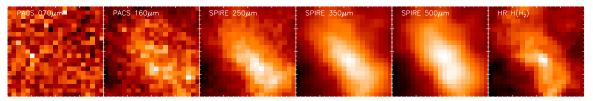


Source Number:2Source Name:HGBS\_J040933.1+284343RA,Dec (J2000):04:09:33.128:43:43

### Spectral Energy Distribution:





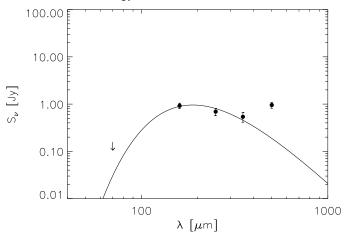


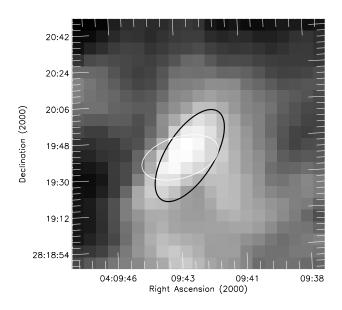
 Source Number:
 3

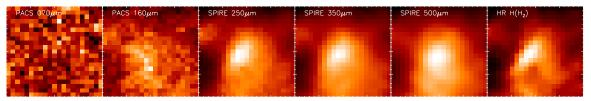
 Source Name:
 HGBS\_J040942.8+281940

 RA,Dec (J2000):
 04:09:42.8
 28:19:40

### Spectral Energy Distribution:





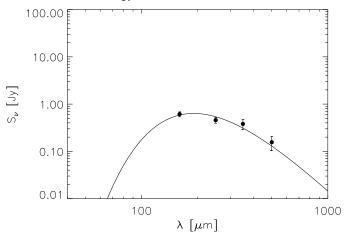


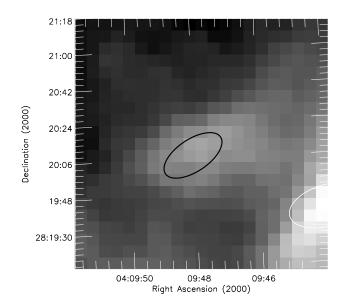
 Source Number:
 4

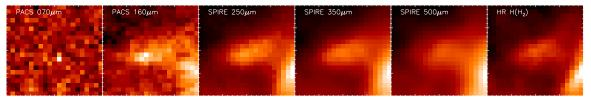
 Source Name:
 HGBS\_J040948.1+282007

 RA,Dec (J2000):
 04:09:48.1
 28:20:07

### Spectral Energy Distribution:





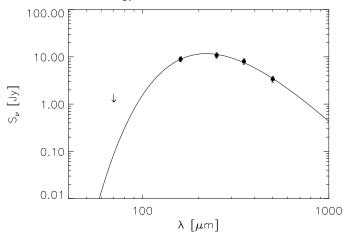


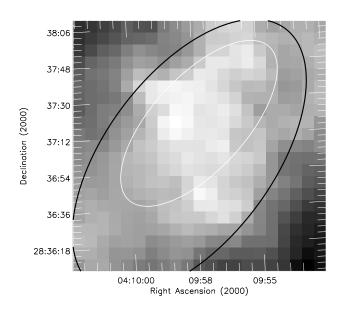
 Source Number:
 5

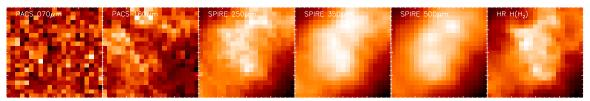
 Source Name:
 HGBS\_J040957.8+283701

 RA,Dec (J2000):
 04:09:57.8
 28:37:01

# Spectral Energy Distribution:

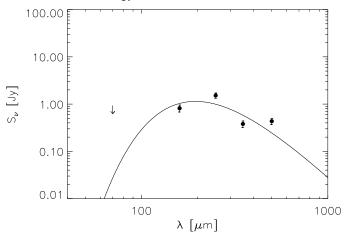


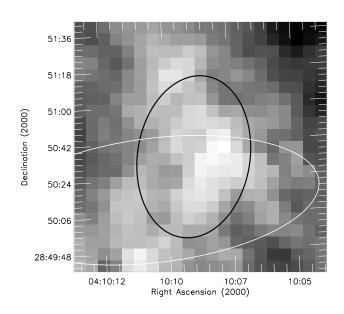


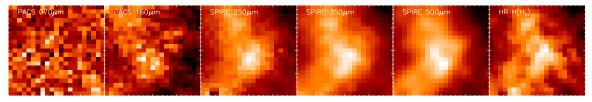


Source Number:6Source Name:HGBS\_J041008.6+285034RA,Dec (J2000):04:10:08.628:50:34

### Spectral Energy Distribution:





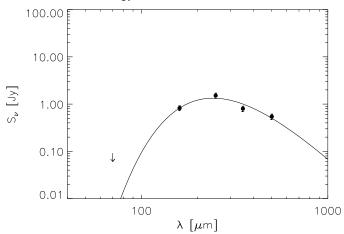


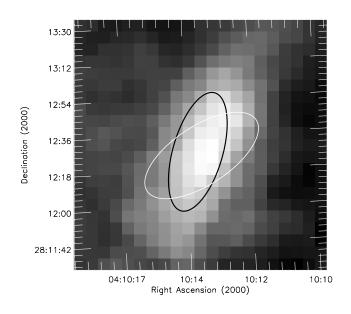
 Source Number:
 7

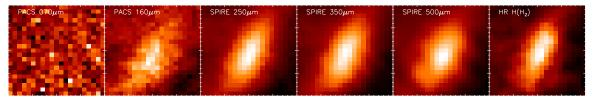
 Source Name:
 HGBS\_J041014.0+281227

 RA,Dec (J2000):
 04:10:14.0
 28:12:27

### Spectral Energy Distribution:





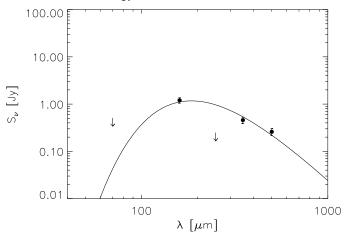


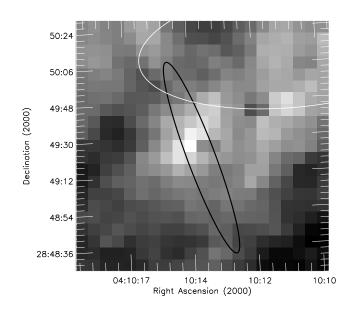
 Source Number:
 8

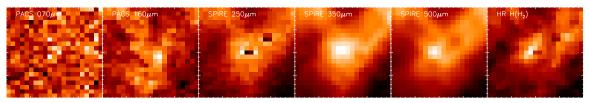
 Source Name:
 HGBS\_J041014.0+284920

 RA,Dec (J2000):
 04:10:14.0
 28:49:20

### Spectral Energy Distribution:





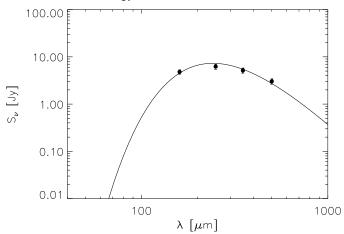


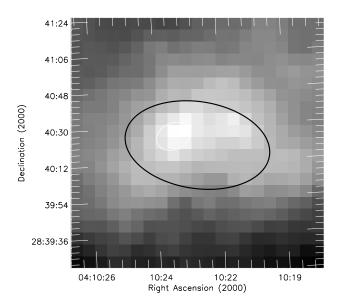
 Source Number:
 9

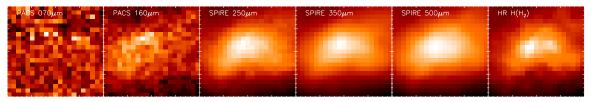
 Source Name:
 HGBS\_J041022.5+284020

 RA,Dec (J2000):
 04:10:22.5
 28:40:20

# Spectral Energy Distribution:

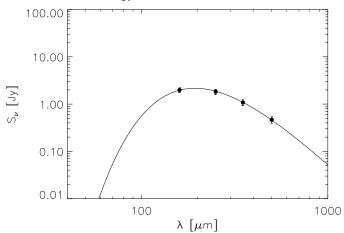


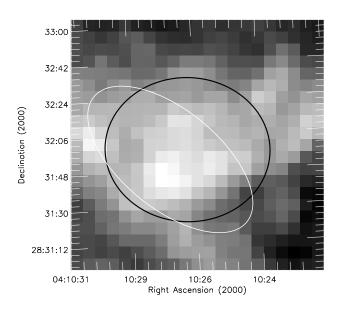


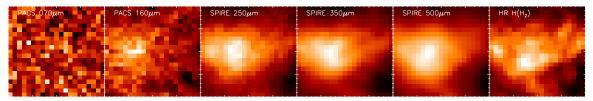


Source Number:10Source Name:HGBS\_J041026.7+283158RA,Dec (J2000):04:10:26.728:31:58

#### Spectral Energy Distribution:

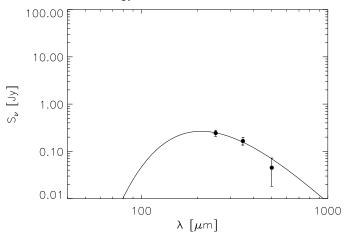


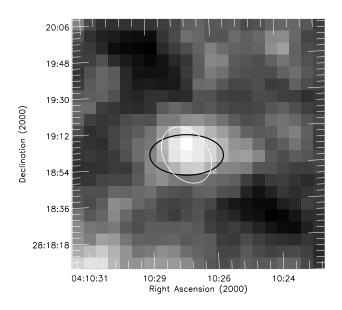


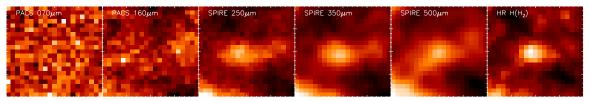


Source Number:11Source Name:HGBS\_J041027.4+281859RA,Dec (J2000):04:10:27.428:18:59

### Spectral Energy Distribution:

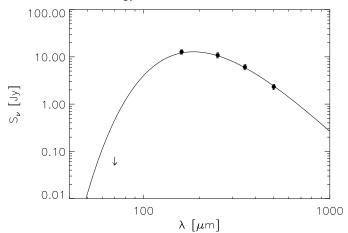


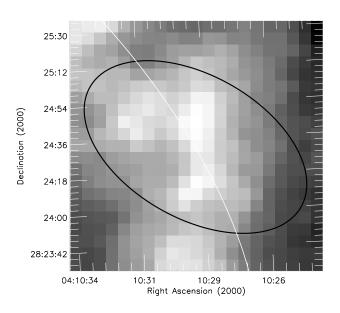





Source Number:12Source Name:HGBS\_J041029.1+282431RA,Dec (J2000):04:10:29.128:24:31

# Spectral Energy Distribution:





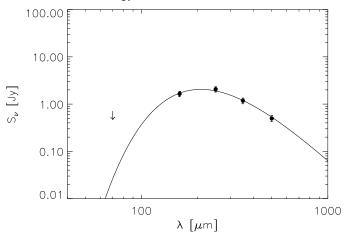


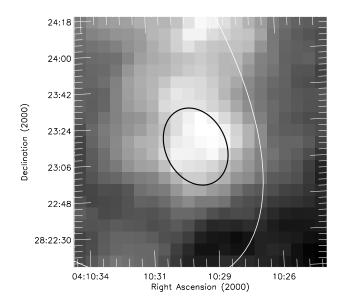
 Source Number:
 13

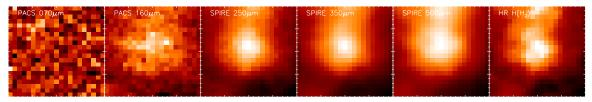
 Source Name:
 HGBS\_J041029.5+282313

 RA,Dec (J2000):
 04:10:29.5
 28:23:13

### Spectral Energy Distribution:

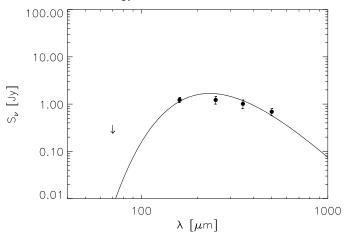


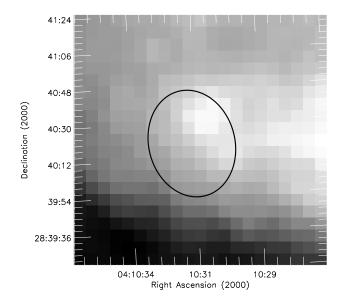


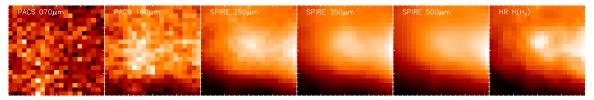


Source Number:14Source Name:HGBS\_J041031.3+284019RA,Dec (J2000):04:10:31.328:40:19

### Spectral Energy Distribution:

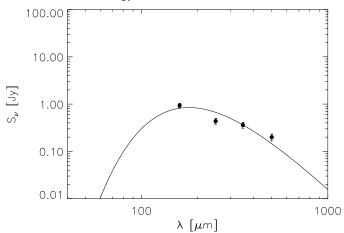


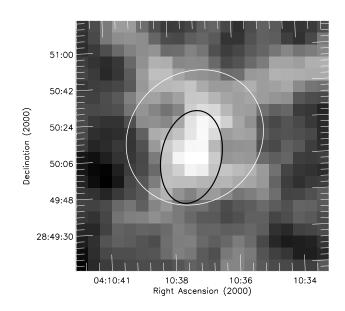


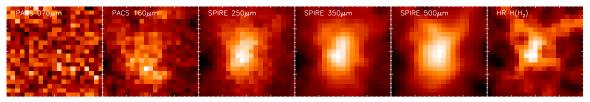


Source Number:15Source Name:HGBS\_J041037.7+285006RA,Dec (J2000):04:10:37.728:50:06

#### Spectral Energy Distribution:

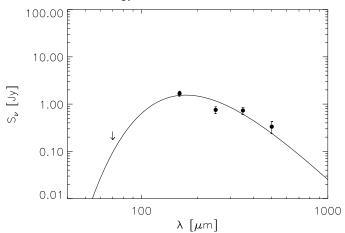


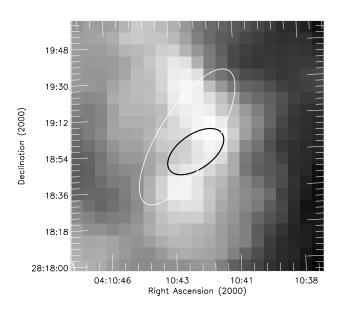


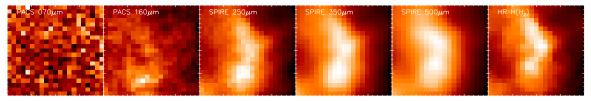


Source Number:16Source Name:HGBS\_J041042.3+281854RA,Dec (J2000):04:10:42.328:18:54

#### Spectral Energy Distribution:





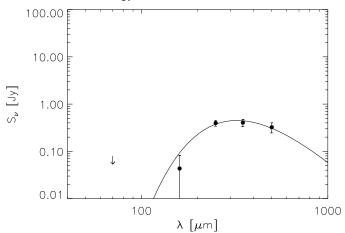


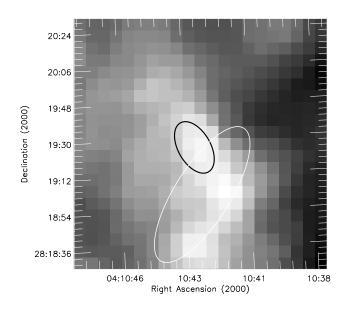
 Source Number:
 17

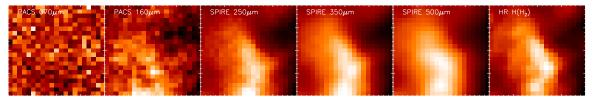
 Source Name:
 HGBS\_J041042.8+281925

 RA,Dec (J2000):
 04:10:42.8
 28:19:25

### Spectral Energy Distribution:





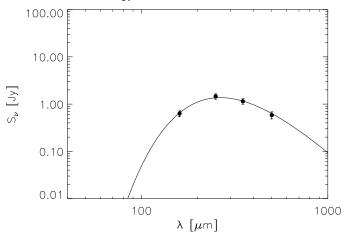


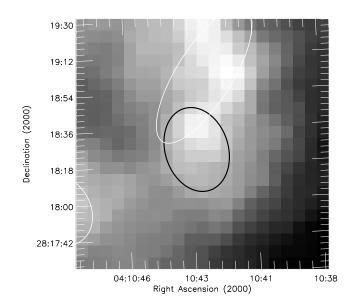
 Source Number:
 18

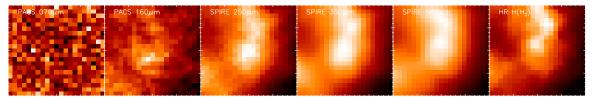
 Source Name:
 HGBS\_J041043.0+281825

 RA,Dec (J2000):
 04:10:43.0
 28:18:25

### Spectral Energy Distribution:

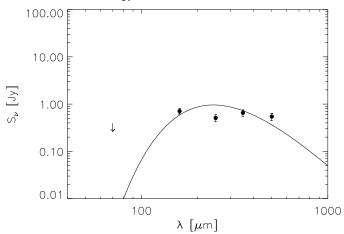


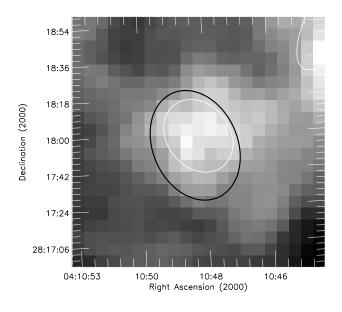


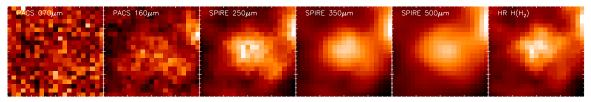


Source Number:19Source Name:HGBS\_J041048.4+281754RA,Dec (J2000):04:10:48.428:17:54

### Spectral Energy Distribution:

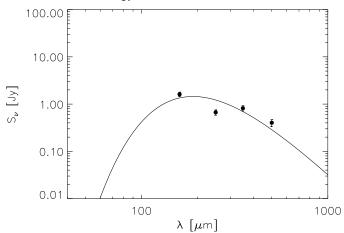


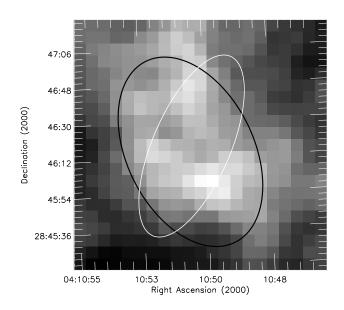


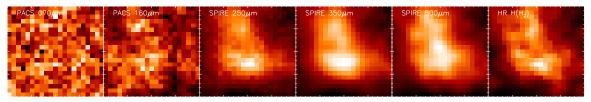


Source Number:20Source Name:HGBS\_J041051.0+284614RA,Dec (J2000):04:10:51.028:46:14

### Spectral Energy Distribution:





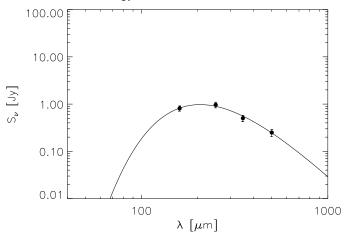


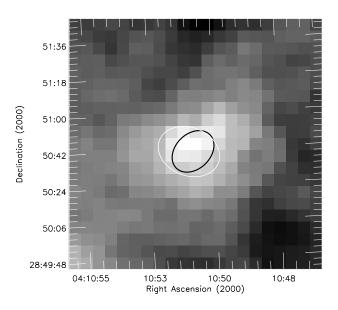
 Source Number:
 21

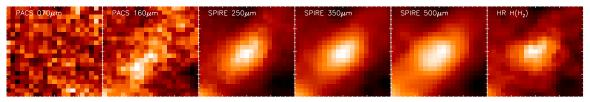
 Source Name:
 HGBS\_J041051.2+285040

 RA,Dec (J2000):
 04:10:51.2
 28:50:40

### Spectral Energy Distribution:





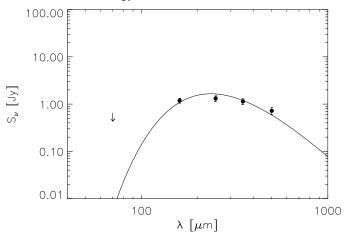


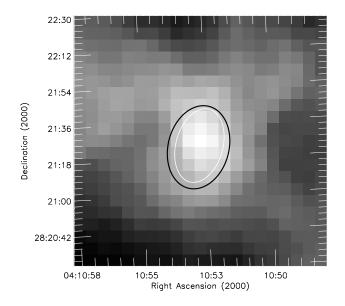
 Source Number:
 22

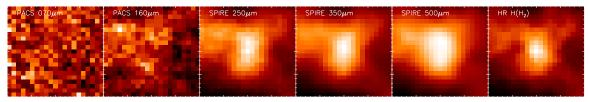
 Source Name:
 HGBS\_J041053.1+282123

 RA,Dec (J2000):
 04:10:53.1
 28:21:23

### Spectral Energy Distribution:





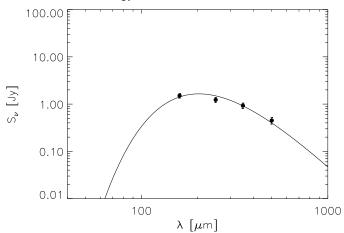


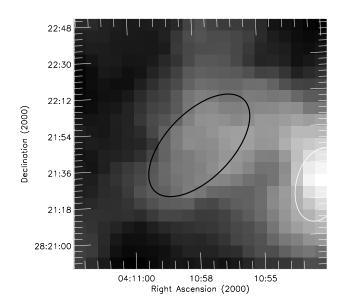
 Source Number:
 23

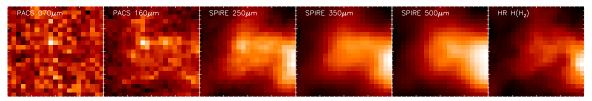
 Source Name:
 HGBS\_J041057.5+282146

 RA,Dec (J2000):
 04:10:57.5
 28:21:46

### Spectral Energy Distribution:





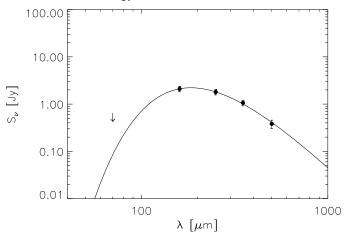


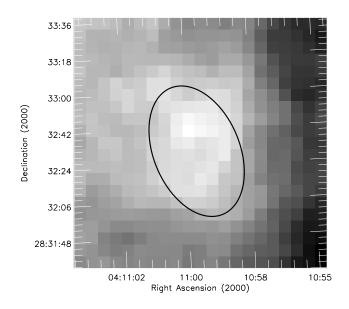
 Source Number:
 24

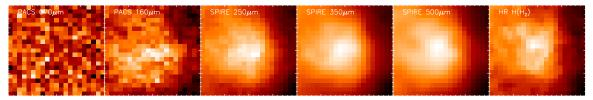
 Source Name:
 HGBS\_J041059.6+283230

 RA,Dec (J2000):
 04:10:59.6
 28:32:30

### Spectral Energy Distribution:

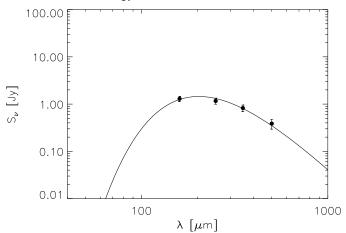


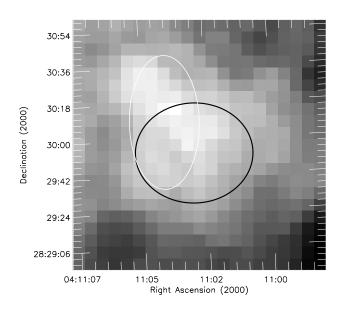


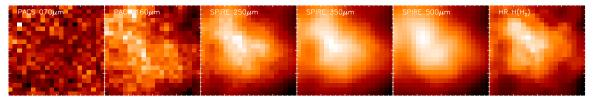


Source Number:25Source Name:HGBS\_J041102.9+282952RA,Dec (J2000):04:11:02.928:29:52

### Spectral Energy Distribution:





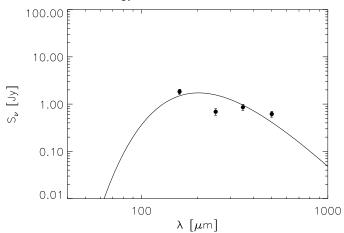


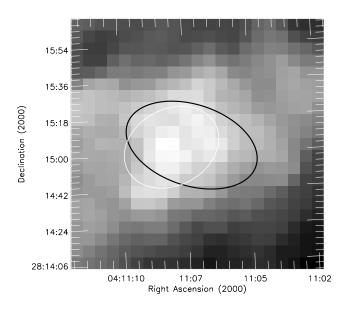
 Source Number:
 26

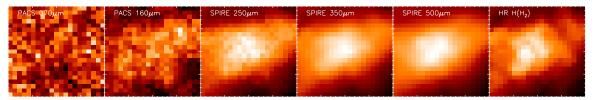
 Source Name:
 HGBS\_J041107.0+281503

 RA,Dec (J2000):
 04:11:07.0
 28:15:03

### Spectral Energy Distribution:

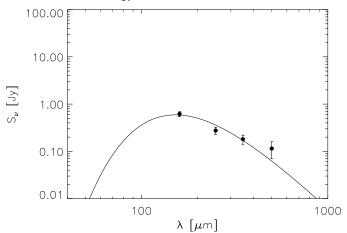


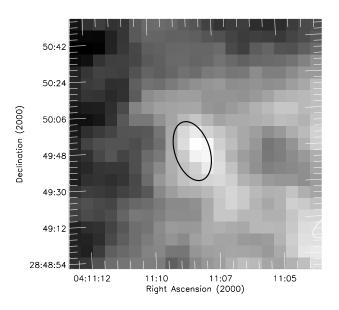


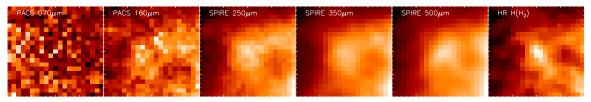


Source Number:27Source Name:HGBS\_J041108.1+284947RA,Dec (J2000):04:11:08.128:49:47

### Spectral Energy Distribution:

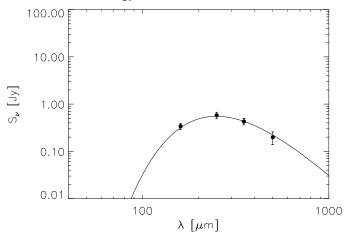


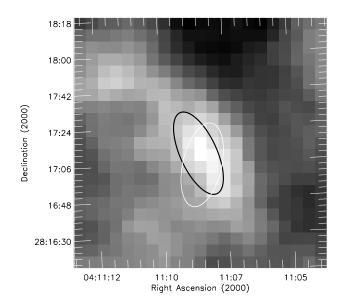


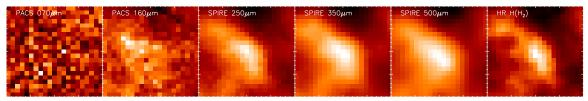


Source Number:	28
Source Name:	HGBS_J041108.2+281710
RA,Dec (J2000):	04:11:08.2 28:17:10

# Spectral Energy Distribution:

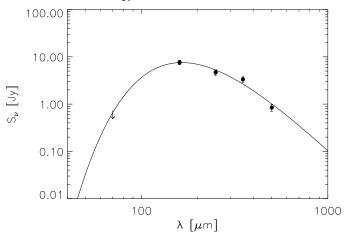


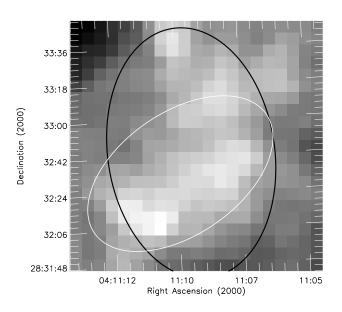


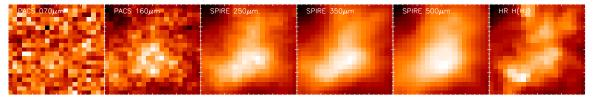


Source Number:29Source Name:HGBS\_J041109.1+283243RA,Dec (J2000):04:11:09.128:32:43

### Spectral Energy Distribution:

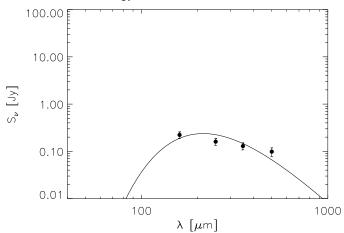


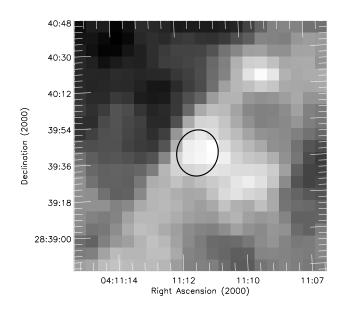


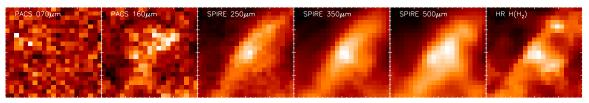


Source Number:30Source Name:HGBS\_J041111.3+283939RA,Dec (J2000):04:11:11.328:39:39

#### Spectral Energy Distribution:

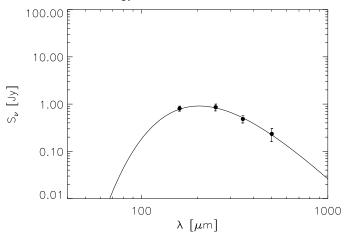


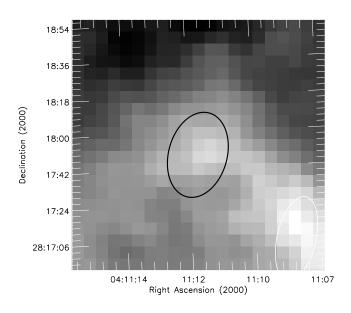


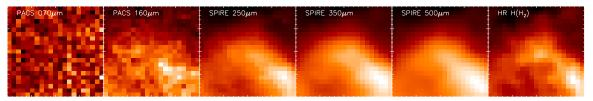


Source Number:31Source Name:HGBS\_J041111.7+281748RA,Dec (J2000):04:11:11.728:17:48

#### Spectral Energy Distribution:





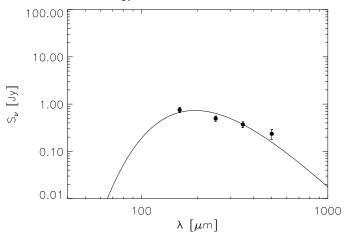


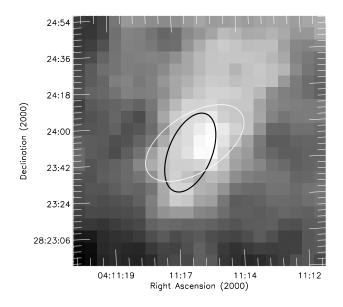
 Source Number:
 32

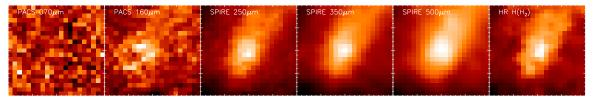
 Source Name:
 HGBS\_J041116.3+282346

 RA,Dec (J2000):
 04:11:16.3
 28:23:46

### Spectral Energy Distribution:





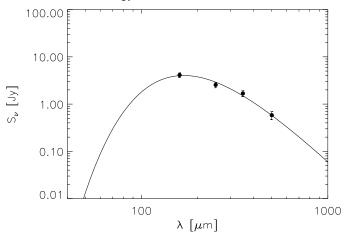


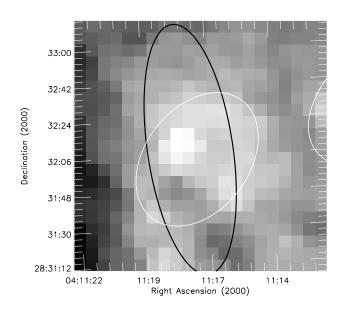
 Source Number:
 33

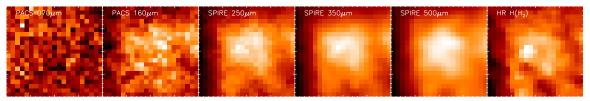
 Source Name:
 HGBS\_J041117.5+283209

 RA,Dec (J2000):
 04:11:17.5
 28:32:09

### Spectral Energy Distribution:

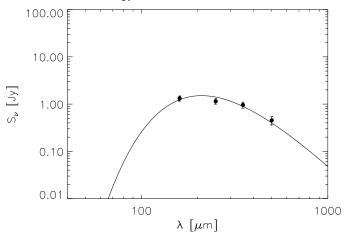


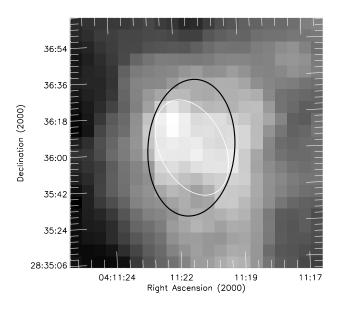


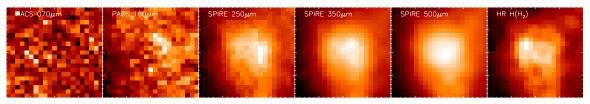


Source Number:34Source Name:HGBS\_J041121.1+283601RA,Dec (J2000):04:11:21.128:36:01

### Spectral Energy Distribution:





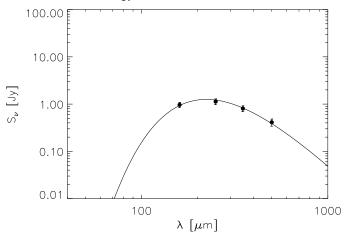


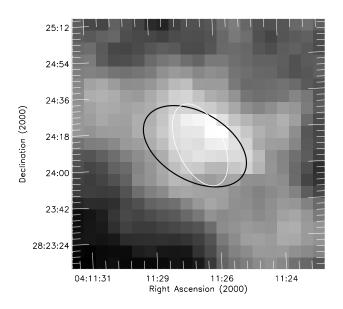
 Source Number:
 35

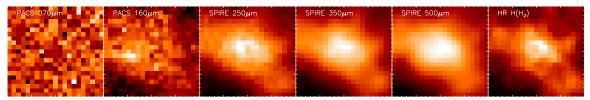
 Source Name:
 HGBS\_J041127.2+282410

 RA,Dec (J2000):
 04:11:27.2
 28:24:10

### Spectral Energy Distribution:

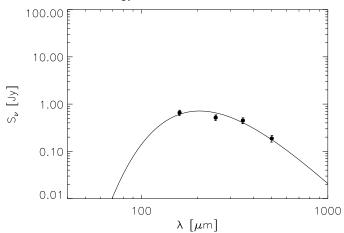


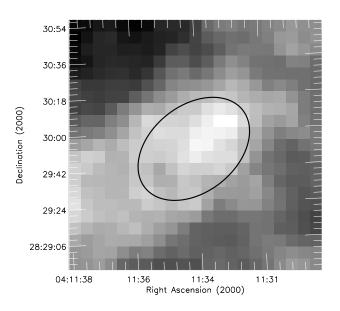


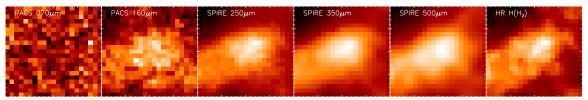


Source Nun	nber:	36		
Source Nan	ne:	HGBS_	J0411	33.8+282951
RA,Dec (J20	000):	04:11:	33.8	28:29:51

# Spectral Energy Distribution:





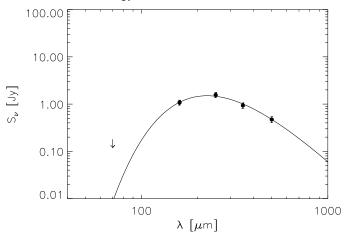


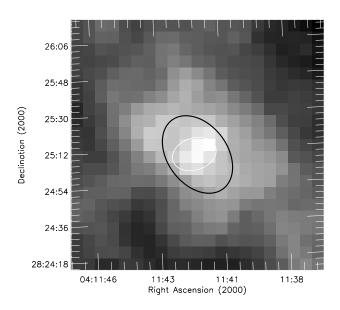
 Source Number:
 37

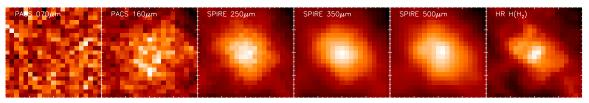
 Source Name:
 HGBS\_J041141.7+282509

 RA,Dec (J2000):
 04:11:41.7
 28:25:09

### Spectral Energy Distribution:

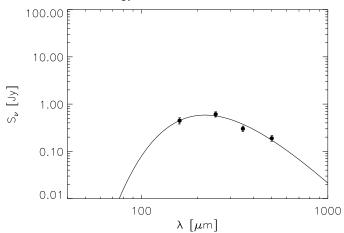


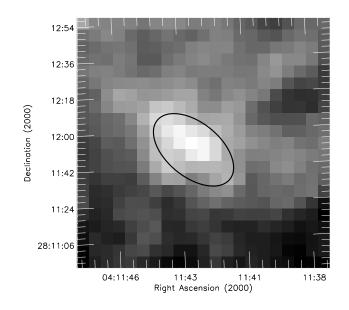


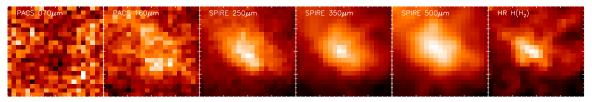


Source Number:38Source Name:HGBS\_J041142.7+281150RA,Dec (J2000):04:11:42.728:11:50

### Spectral Energy Distribution:

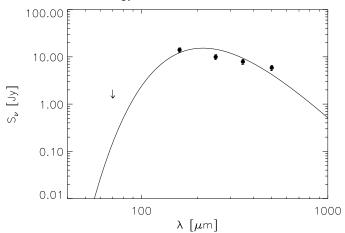


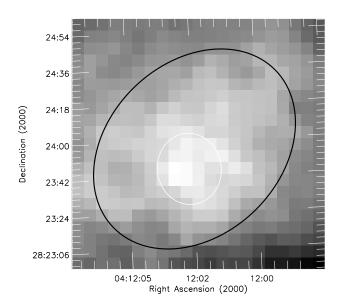


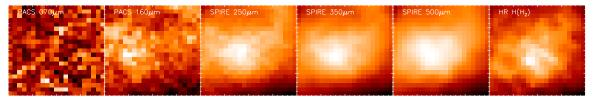


Source Number:39Source Name:HGBS\_J041202.3+282355RA,Dec (J2000):04:12:02.328:23:55

### Spectral Energy Distribution:

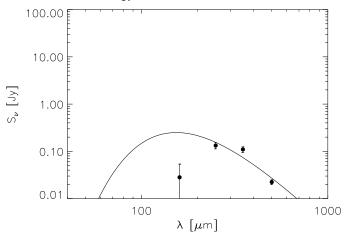


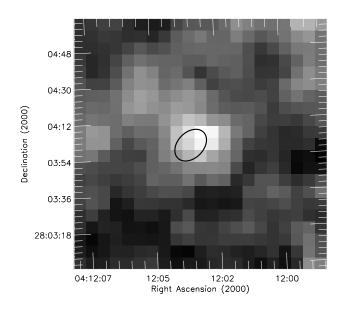


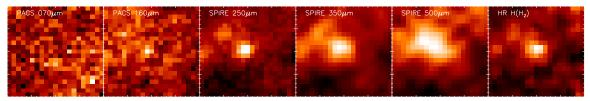


Source Number:40Source Name:HGBS\_J041203.4+280359RA,Dec (J2000):04:12:03.428:03:59

### Spectral Energy Distribution:





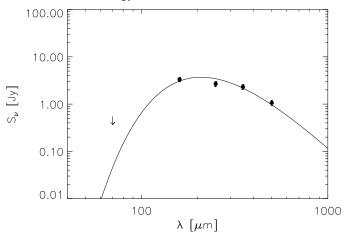


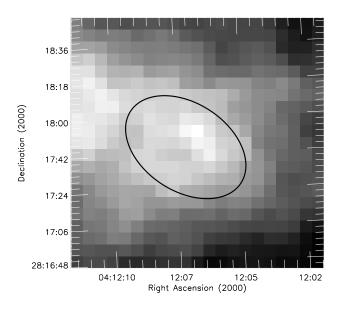
 Source Number:
 41

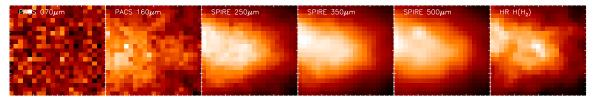
 Source Name:
 HGBS\_J041206.9+281745

 RA,Dec (J2000):
 04:12:06.9
 28:17:45

### Spectral Energy Distribution:

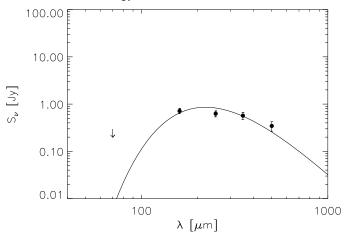


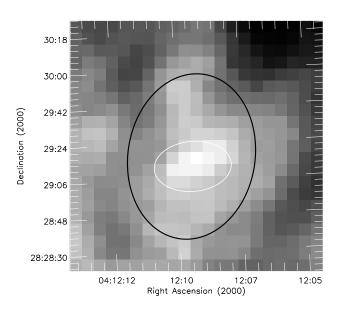


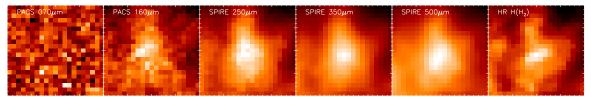


Source Number:42Source Name:HGBS\_J041209.1+282917RA,Dec (J2000):04:12:09.128:29:17

### Spectral Energy Distribution:

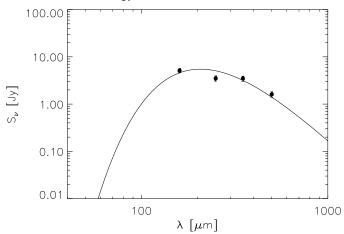


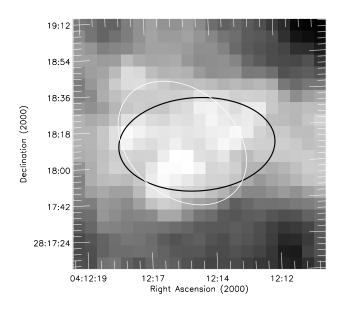


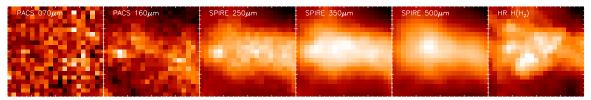


Source Number:43Source Name:HGBS\_J041215.0+281810RA,Dec (J2000):04:12:15.028:18:10

### Spectral Energy Distribution:





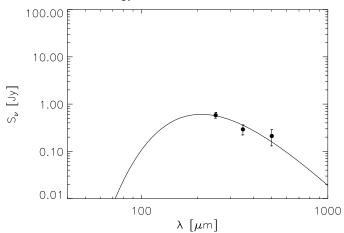


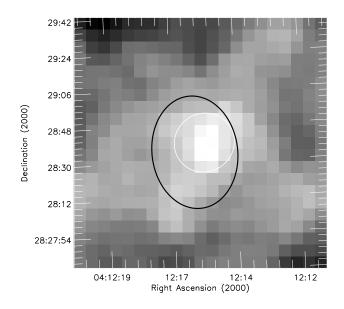
 Source Number:
 44

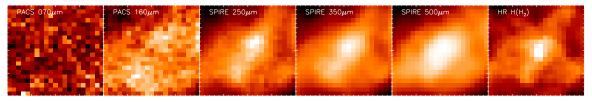
 Source Name:
 HGBS\_J041216.0+282834

 RA,Dec (J2000):
 04:12:16.0
 28:28:34

### Spectral Energy Distribution:

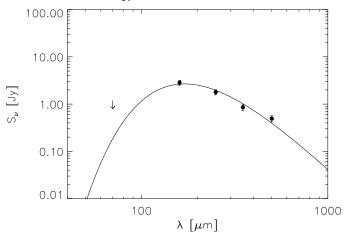


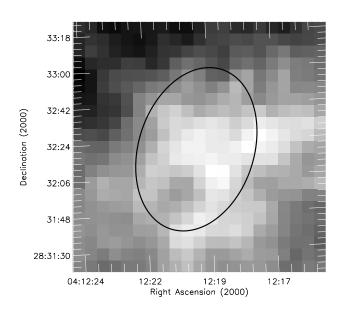


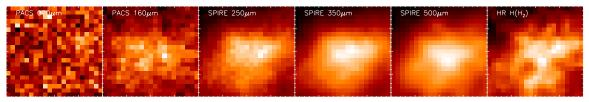


Source Number:45Source Name:HGBS\_J041219.7+283219RA,Dec (J2000):04:12:19.728:32:19

### Spectral Energy Distribution:





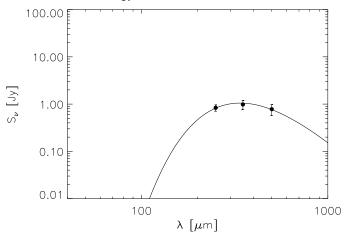


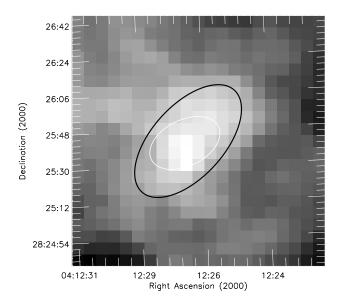
 Source Number:
 46

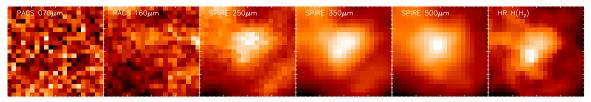
 Source Name:
 HGBS\_J041227.0+282542

 RA,Dec (J2000):
 04:12:27.0
 28:25:42

#### Spectral Energy Distribution:

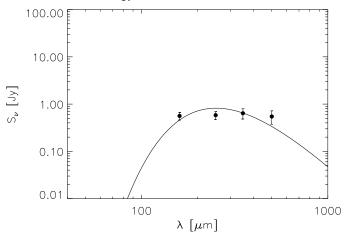


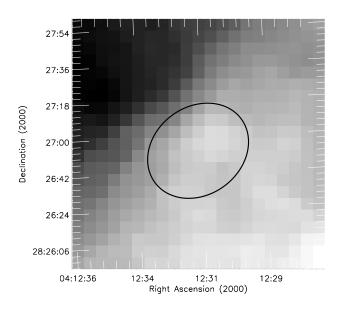


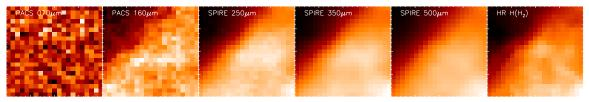


Source Number:47Source Name:HGBS\_J041231.4+282652RA,Dec (J2000):04:12:31.428:26:52

#### Spectral Energy Distribution:

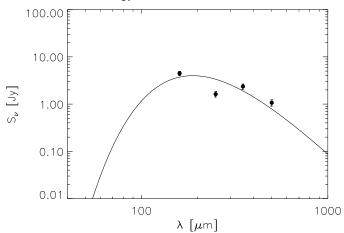


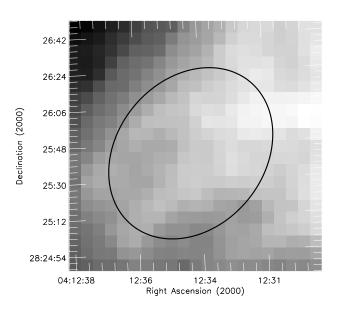


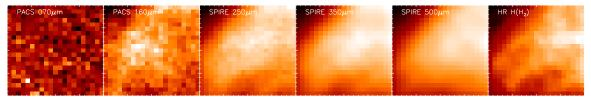


Source Number:48Source Name:HGBS\_J041234.0+282543RA,Dec (J2000):04:12:34.028:25:43

#### Spectral Energy Distribution:

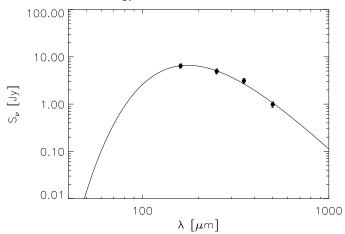


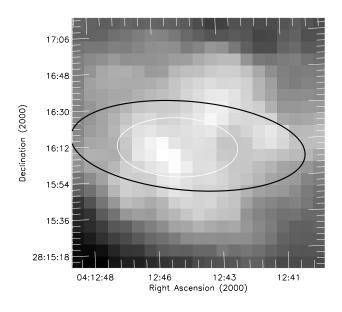


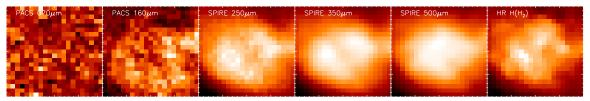


Source Number:49Source Name:HGBS\_J041244.4+281610RA,Dec (J2000):04:12:44.428:16:10

### Spectral Energy Distribution:

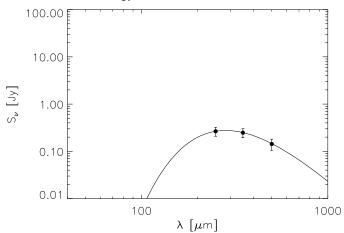


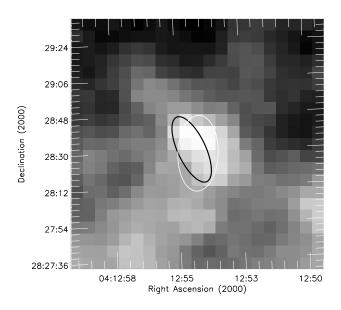


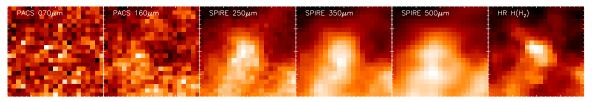


Source Number:50Source Name:HGBS\_J041254.7+282830RA,Dec (J2000):04:12:54.728:28:30

#### Spectral Energy Distribution:

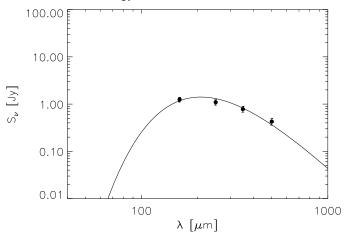


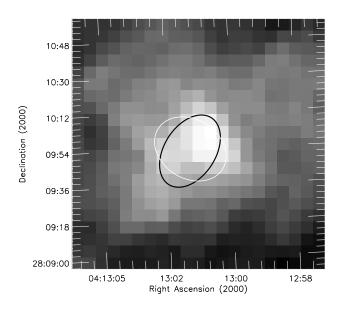


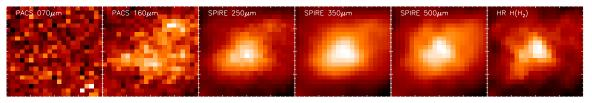


Source Number:51Source Name:HGBS\_J041301.6+280952RA,Dec (J2000):04:13:01.628:09:52

### Spectral Energy Distribution:





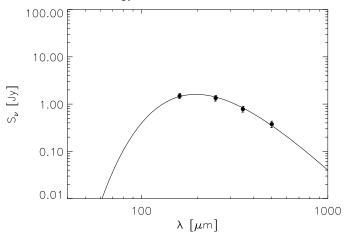


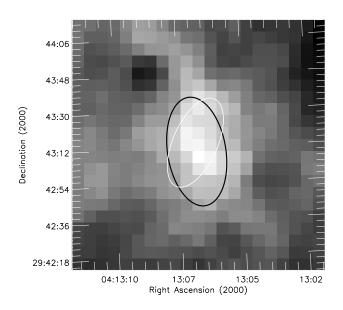
 Source Number:
 52

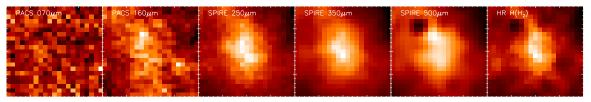
 Source Name:
 HGBS\_J041306.5+294309

 RA,Dec (J2000):
 04:13:06.5
 29:43:09

#### Spectral Energy Distribution:

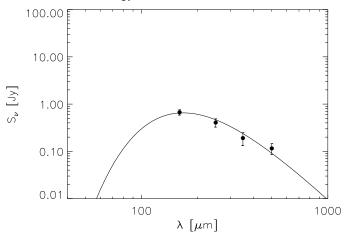


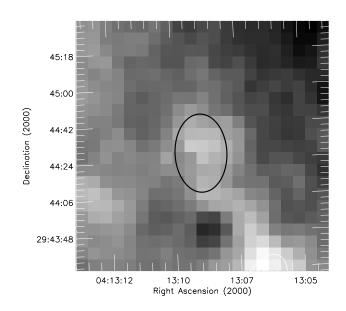





Source Number:53Source Name:HGBS\_J041308.6+294427RA,Dec (J2000):04:13:08.629:44:27

### Spectral Energy Distribution:

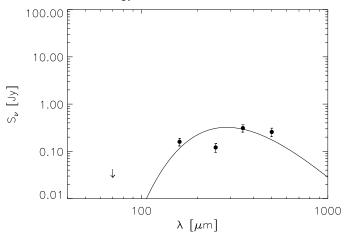


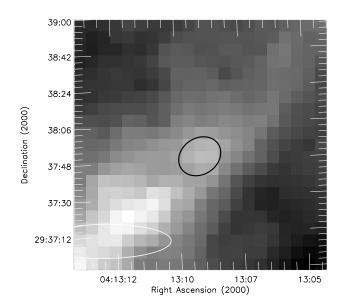


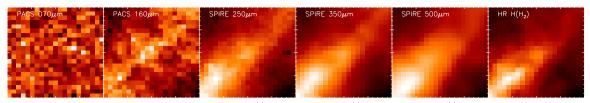


Source Number:54Source Name:HGBS\_J041308.8+293750RA,Dec (J2000):04:13:08.829:37:50

### Spectral Energy Distribution:

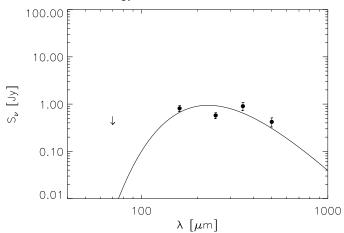


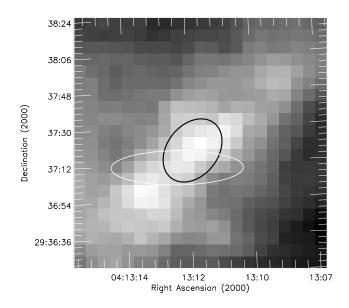


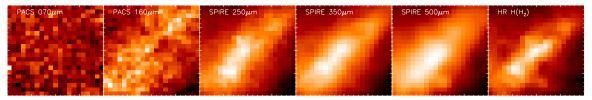


Source Number:55Source Name:HGBS\_J041311.9+293718RA,Dec (J2000):04:13:11.929:37:18

### Spectral Energy Distribution:

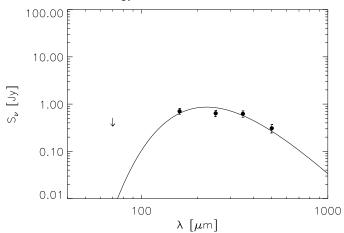


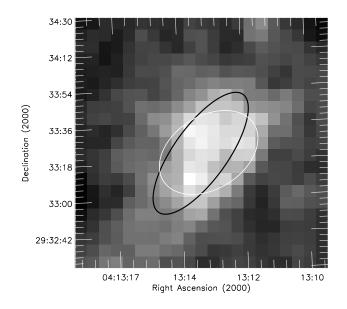


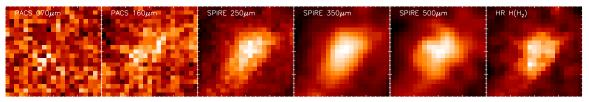


Source Number:56Source Name:HGBS\_J041313.6+293321RA,Dec (J2000):04:13:13.629:33:21

### Spectral Energy Distribution:

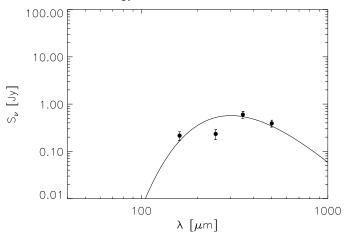


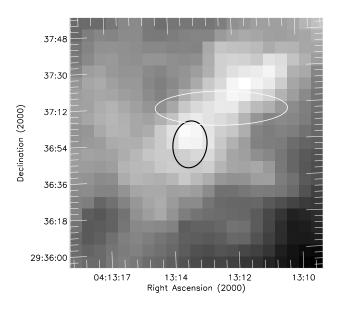


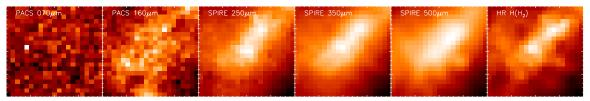


Source Number:57Source Name:HGBS\_J041313.7+293653RA,Dec (J2000):04:13:13.729:36:53

#### Spectral Energy Distribution:

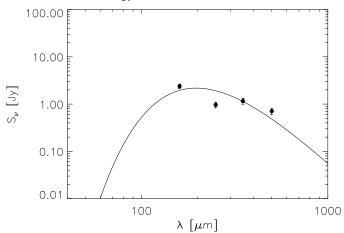


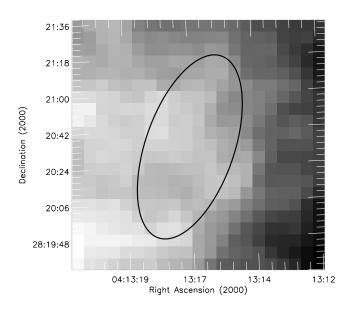


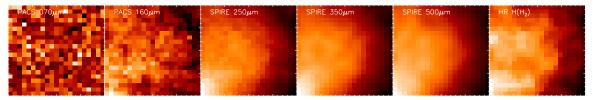


Source Number:58Source Name:HGBS\_J041316.8+282033RA,Dec (J2000):04:13:16.828:20:33

### Spectral Energy Distribution:

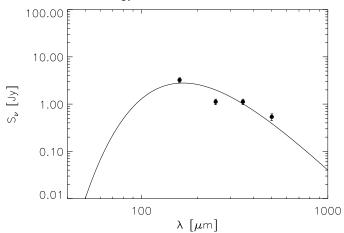


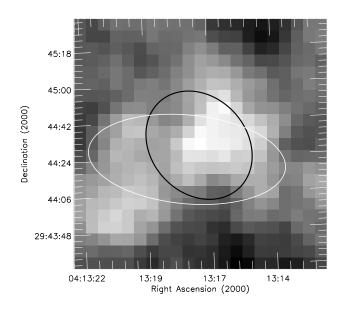


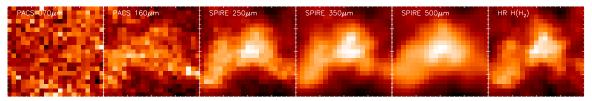


Source Number:59Source Name:HGBS\_J041317.2+294429RA,Dec (J2000):04:13:17.229:44:29

### Spectral Energy Distribution:





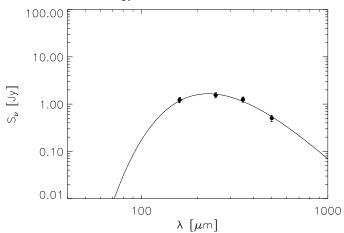


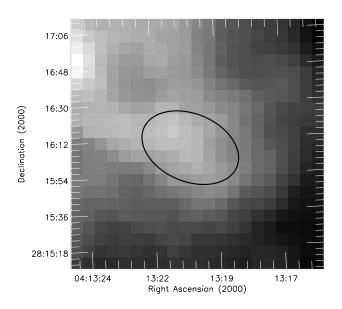
 Source Number:
 60

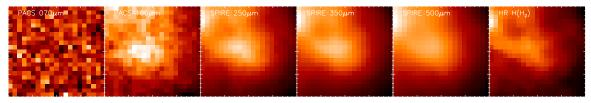
 Source Name:
 HGBS\_J041320.2+281607

 RA,Dec (J2000):
 04:13:20.2
 28:16:07

### Spectral Energy Distribution:

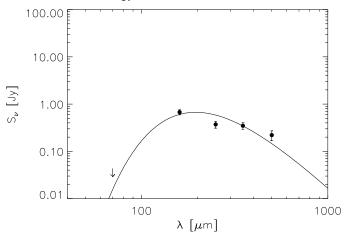


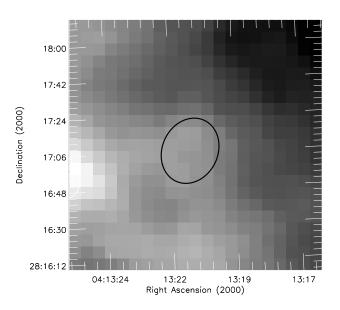


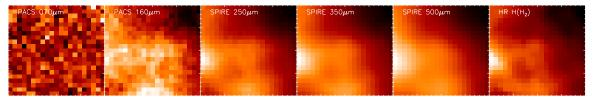


Source Number:61Source Name:HGBS\_J041320.9+281706RA,Dec (J2000):04:13:20.928:17:06

### Spectral Energy Distribution:

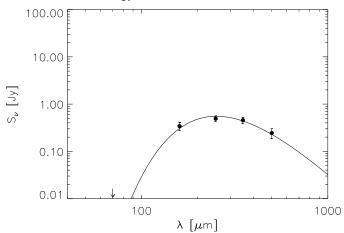


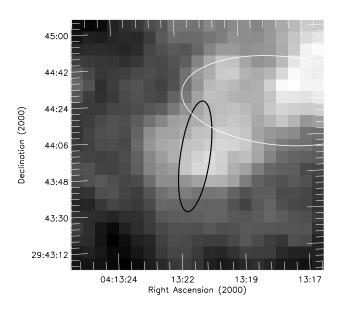


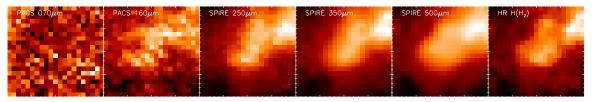


Source Number:62Source Name:HGBS\_J041321.0+294357RA,Dec (J2000):04:13:21.029:43:57

#### Spectral Energy Distribution:





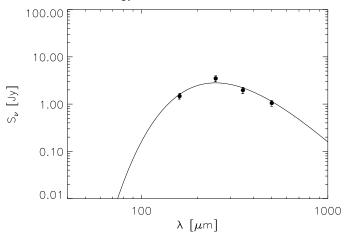


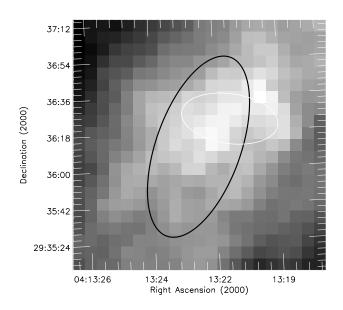
 Source Number:
 63

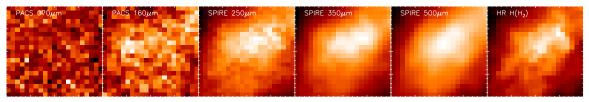
 Source Name:
 HGBS\_J041322.2+293610

 RA,Dec (J2000):
 04:13:22.2
 29:36:10

### Spectral Energy Distribution:





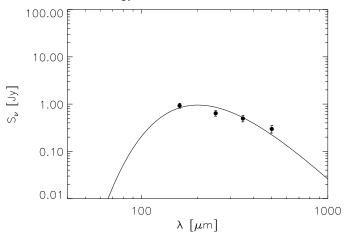


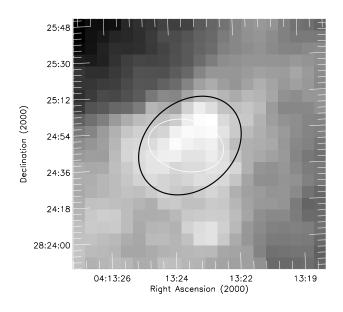
 Source Number:
 64

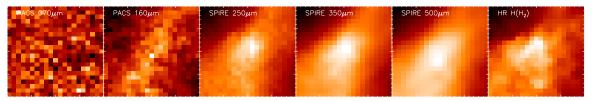
 Source Name:
 HGBS\_J041323.3+282446

 RA,Dec (J2000):
 04:13:23.3
 28:24:46

### Spectral Energy Distribution:





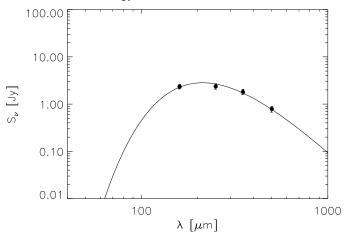


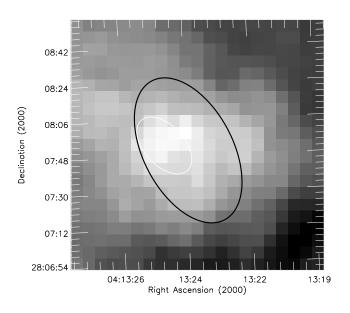
 Source Number:
 65

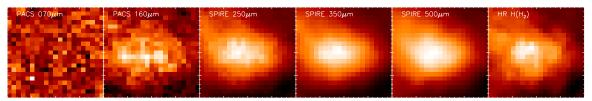
 Source Name:
 HGBS\_J041323.9+280750

 RA,Dec (J2000):
 04:13:23.9
 28:07:50

### Spectral Energy Distribution:

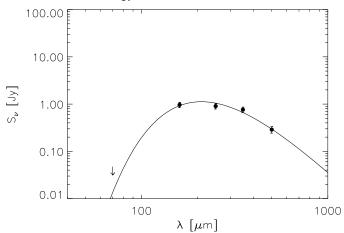


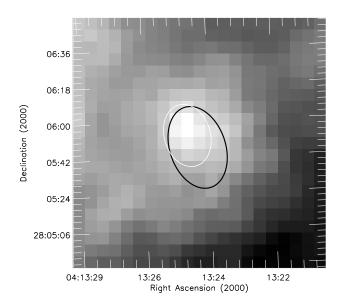


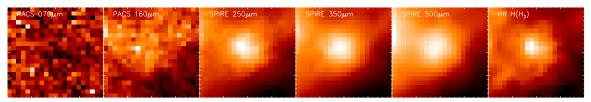


Source Number:66Source Name:HGBS\_J041324.4+280546RA,Dec (J2000):04:13:24.428:05:46

#### Spectral Energy Distribution:

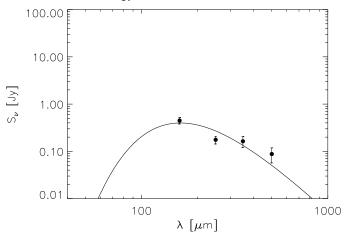


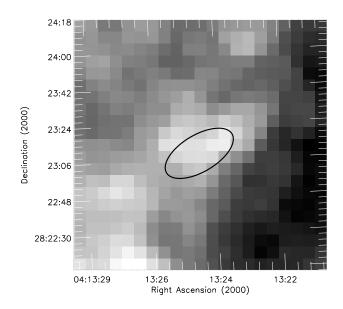


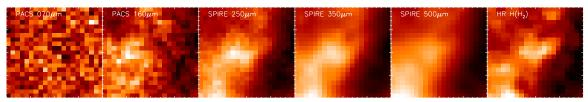


Source Number:67Source Name:HGBS\_J041324.7+282309RA,Dec (J2000):04:13:24.728:23:09

### Spectral Energy Distribution:





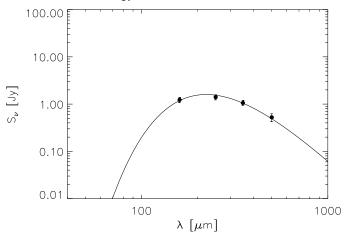


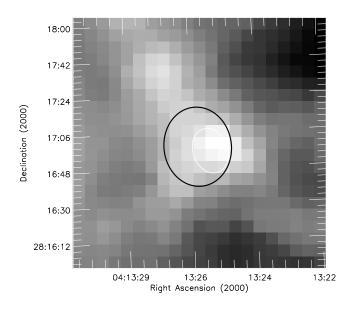
 Source Number:
 68

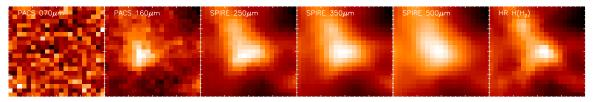
 Source Name:
 HGBS\_J041326.2+281658

 RA,Dec (J2000):
 04:13:26.2
 28:16:58

#### Spectral Energy Distribution:

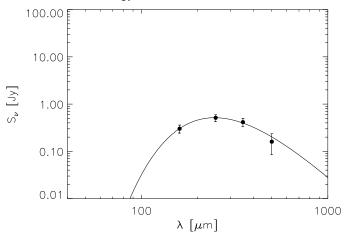


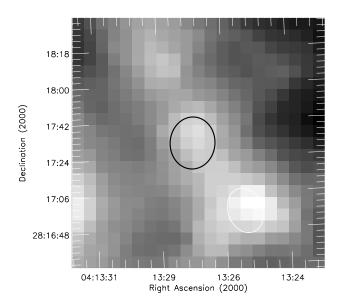


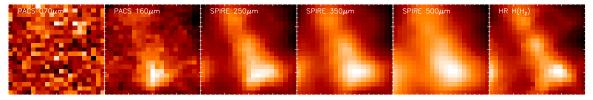


Source Number:69Source Name:HGBS\_J041327.6+281731RA,Dec (J2000):04:13:27.628:17:31

### Spectral Energy Distribution:

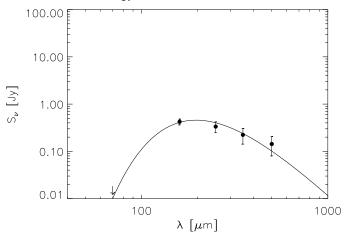


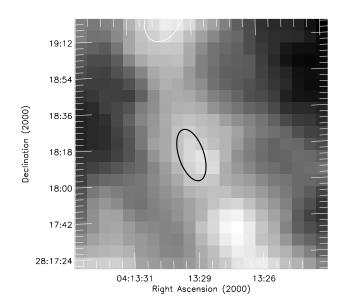


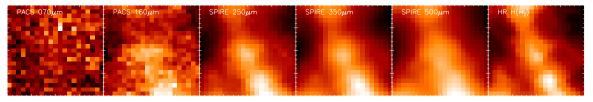


Source Number:70Source Name:HGBS\_J041329.0+281813RA,Dec (J2000):04:13:29.028:18:13

### Spectral Energy Distribution:

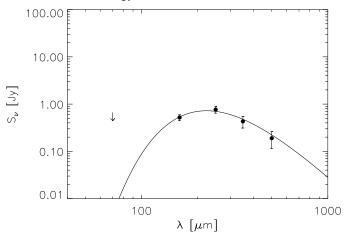


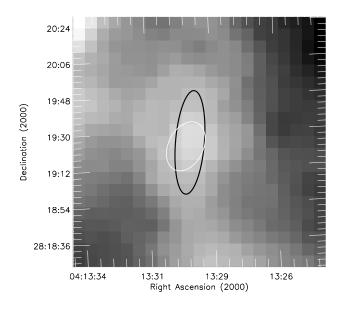





Source Number:71Source Name:HGBS\_J041329.6+281924RA,Dec (J2000):04:13:29.628:19:24

### Spectral Energy Distribution:

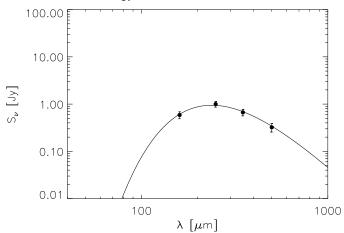


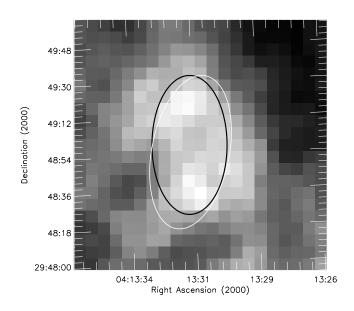


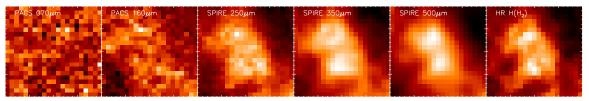


Source Number:72Source Name:HGBS\_J041331.4+294858RA,Dec (J2000):04:13:31.429:48:58

### Spectral Energy Distribution:

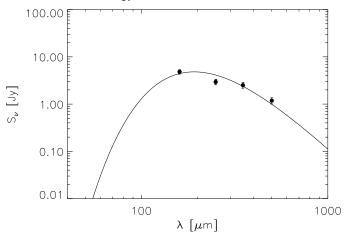


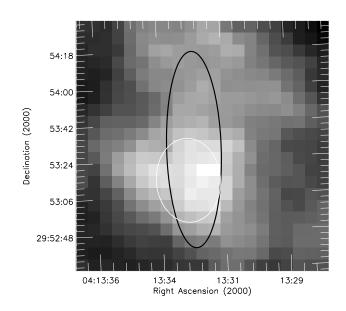


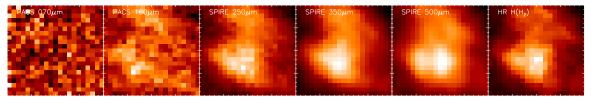


Source Number:73Source Name:HGBS\_J041332.3+295328RA,Dec (J2000):04:13:32.329:53:28

### Spectral Energy Distribution:





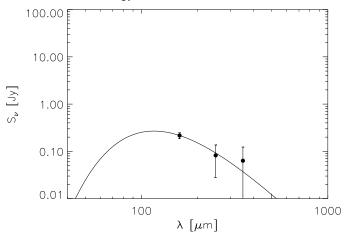


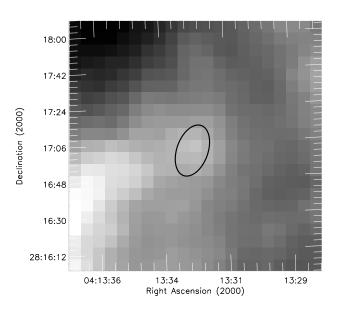
 Source Number:
 74

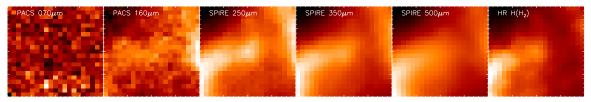
 Source Name:
 HGBS\_J041332.5+281702

 RA,Dec (J2000):
 04:13:32.5
 28:17:02

### Spectral Energy Distribution:

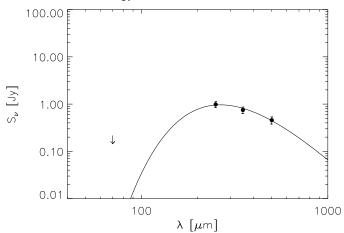


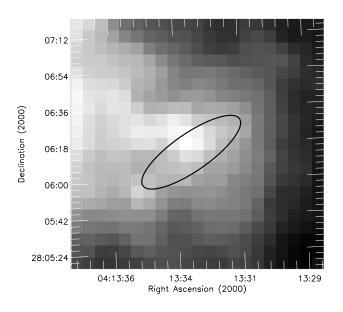


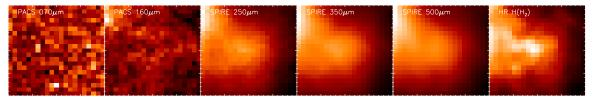


Source Number:75Source Name:HGBS\_J041333.1+280613RA,Dec (J2000):04:13:33.128:06:13

### Spectral Energy Distribution:

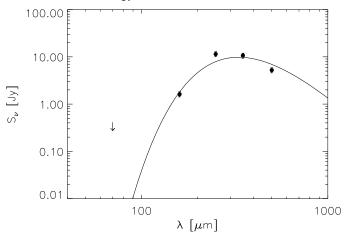


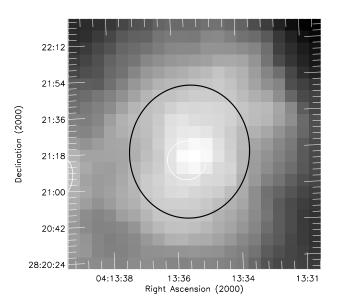


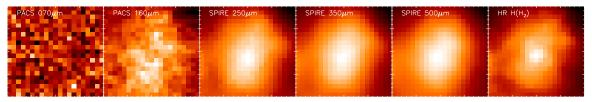


Source Number:76Source Name:HGBS\_J041335.4+282117RA,Dec (J2000):04:13:35.428:21:17

### Spectral Energy Distribution:

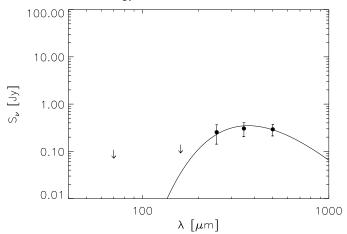


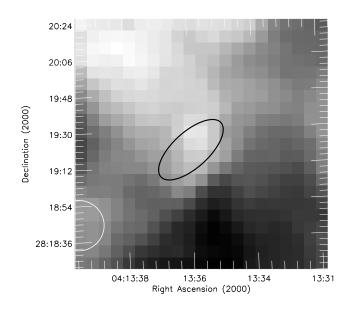


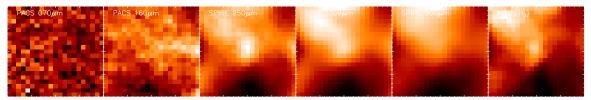


Source	Number:	77	
Source	Name:	HGBS_J0413	36.0+281919
RA,Dec	(J2000):	04:13:36.0	28:19:19

# Spectral Energy Distribution:

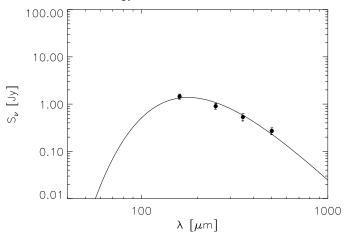


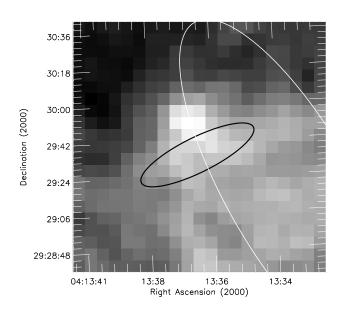


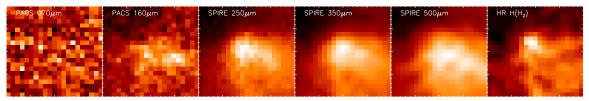


Source Number:78Source Name:HGBS\_J041336.6+292934RA,Dec (J2000):04:13:36.629:29:34

### Spectral Energy Distribution:

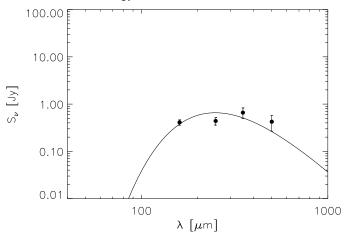


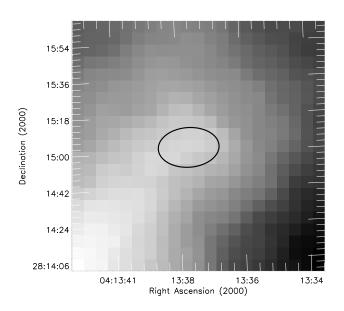


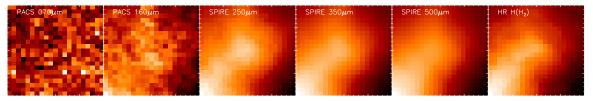


Source Number:79Source Name:HGBS\_J041338.0+281502RA,Dec (J2000):04:13:38.028:15:02

### Spectral Energy Distribution:

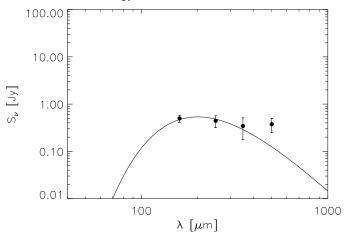


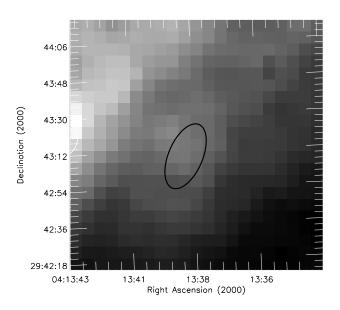





Source Number:80Source Name:HGBS\_J041338.7+294309RA,Dec (J2000):04:13:38.729:43:09

### Spectral Energy Distribution:

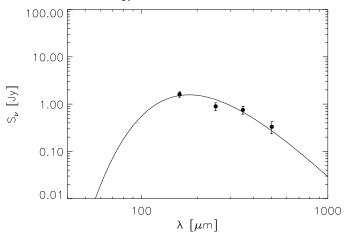


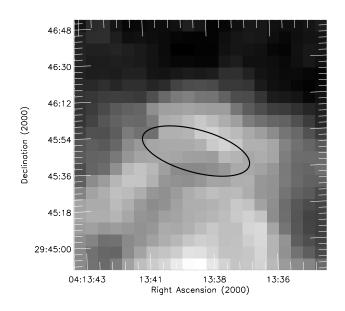


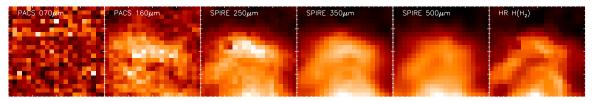


Source Number:81Source Name:HGBS\_J041338.9+294545RA,Dec (J2000):04:13:38.929:45:45

### Spectral Energy Distribution:





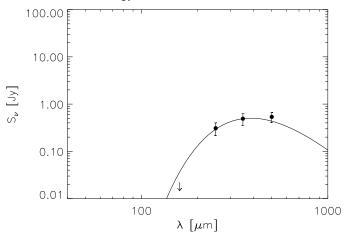


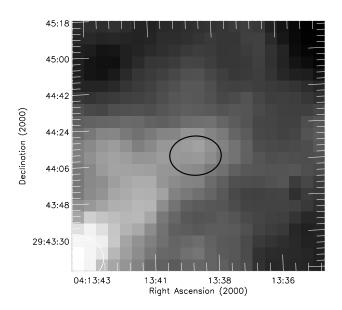
 Source Number:
 82

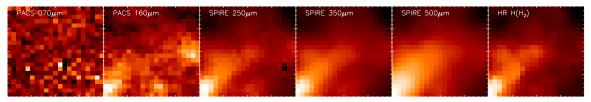
 Source Name:
 HGBS\_J041339.2+294409

 RA,Dec (J2000):
 04:13:39.2
 29:44:09

### Spectral Energy Distribution:





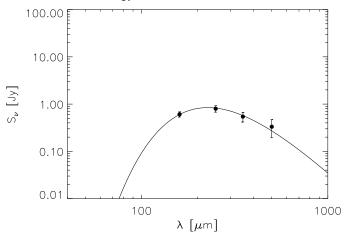


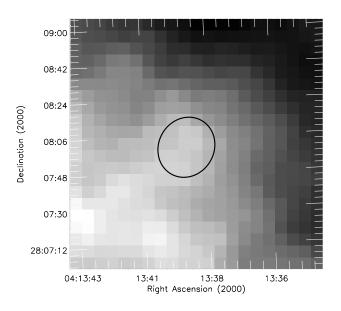
 Source Number:
 83

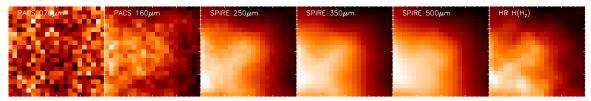
 Source Name:
 HGBS\_J041339.2+280800

 RA,Dec (J2000):
 04:13:39.2
 28:08:00

### Spectral Energy Distribution:





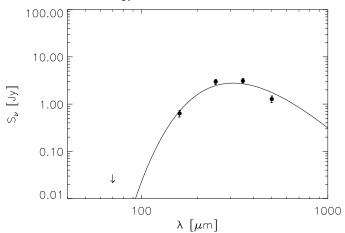


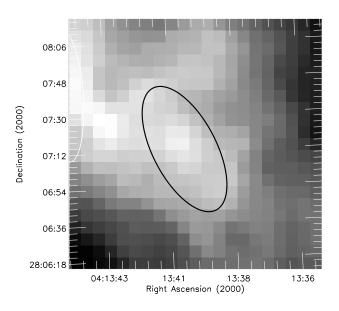
 Source Number:
 84


 Source Name:
 HGBS\_J041340.3+280712

 RA,Dec (J2000):
 04:13:40.3
 28:07:12

### Spectral Energy Distribution:

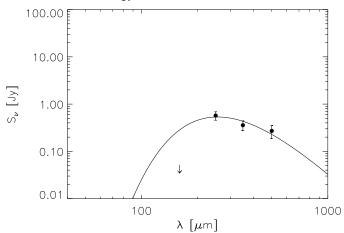


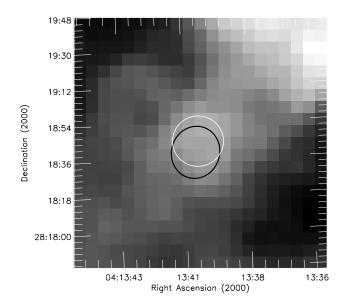


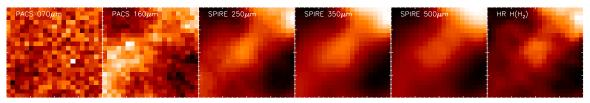


Source Number:85Source Name:HGBS\_J041340.4+281839RA,Dec (J2000):04:13:40.428:18:39

### Spectral Energy Distribution:

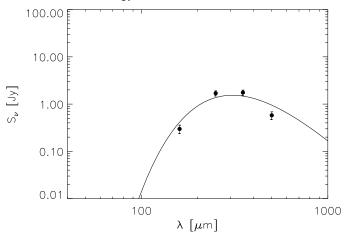


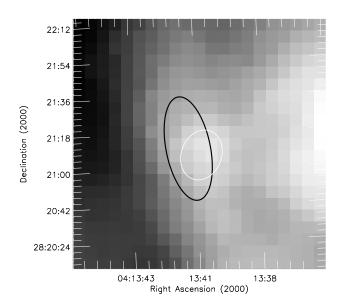


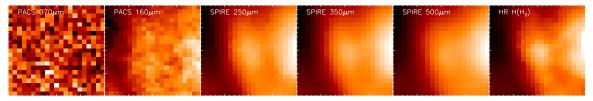


Source Number:86Source Name:HGBS\_J041341.1+282110RA,Dec (J2000):04:13:41.128:21:10

### Spectral Energy Distribution:

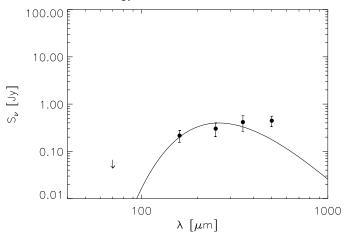


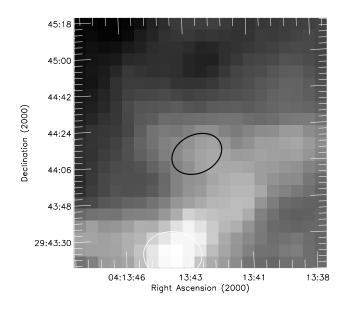


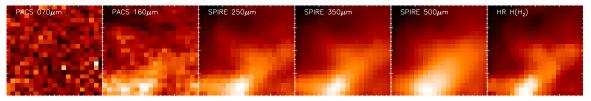


Source Number:87Source Name:HGBS\_J041342.8+294411RA,Dec (J2000):04:13:42.829:44:11

### Spectral Energy Distribution:

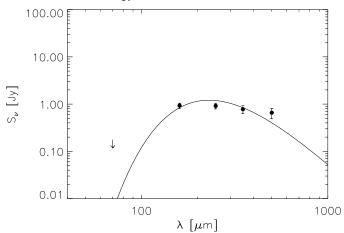


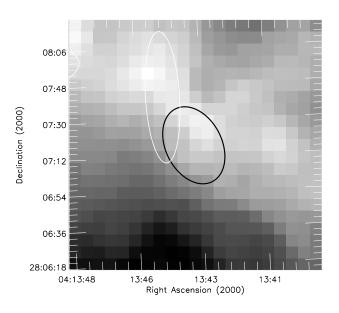





Source Number:88Source Name:HGBS\_J041343.5+280717RA,Dec (J2000):04:13:43.528:07:17

### Spectral Energy Distribution:

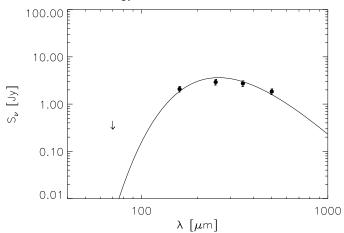


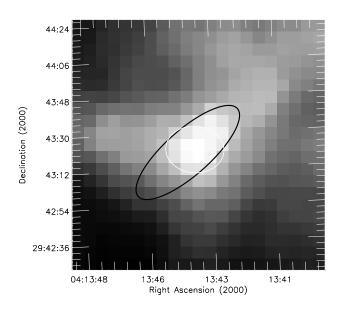


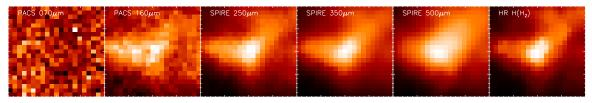


Source Number:89Source Name:HGBS\_J041344.1+294320RA,Dec (J2000):04:13:44.129:43:20

### Spectral Energy Distribution:





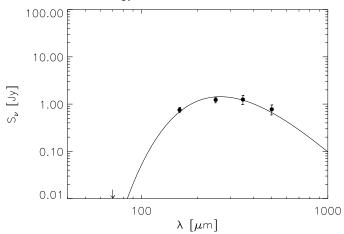


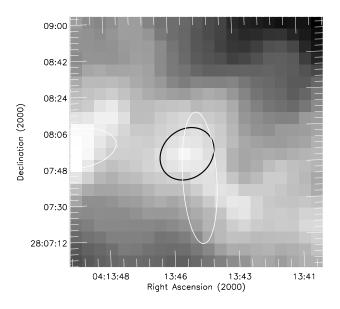
 Source Number:
 90

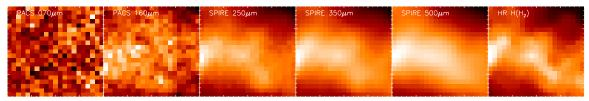
 Source Name:
 HGBS\_J041345.0+280753

 RA,Dec (J2000):
 04:13:45.0
 28:07:53

### Spectral Energy Distribution:





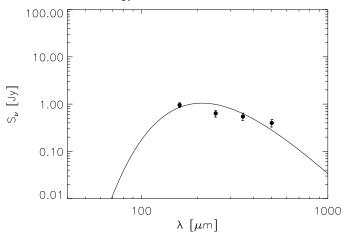


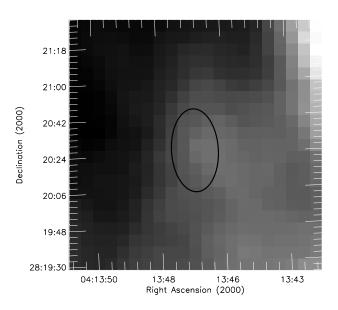
 Source Number:
 91

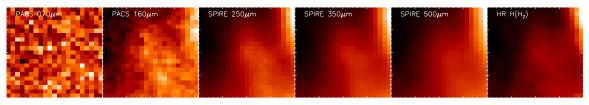
 Source Name:
 HGBS\_J041346.7+282025

 RA,Dec (J2000):
 04:13:46.7
 28:20:25

### Spectral Energy Distribution:

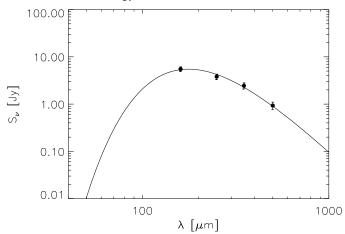


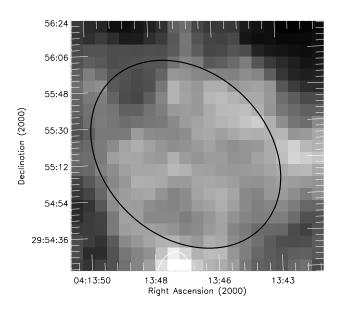


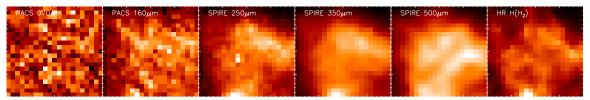


Source Number:92Source Name:HGBS\_J041346.7+295515RA,Dec (J2000):04:13:46.729:55:15

### Spectral Energy Distribution:

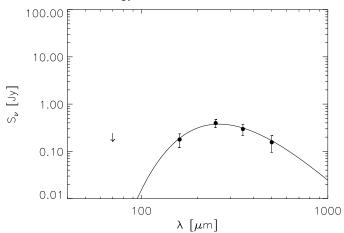


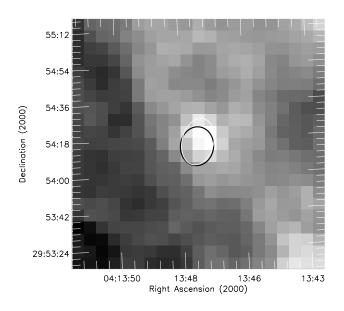


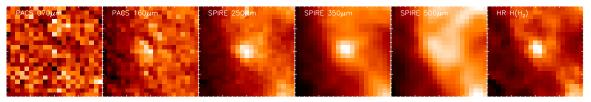


Source Number:93Source Name:HGBS\_J041347.4+295414RA,Dec (J2000):04:13:47.429:54:14

### Spectral Energy Distribution:

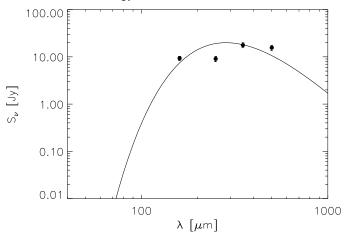


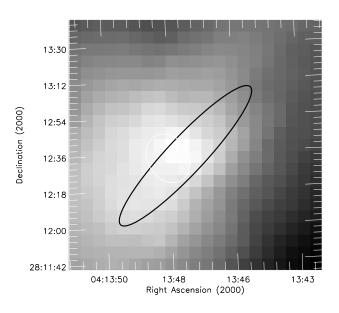


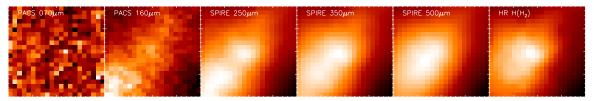


Source Number:94Source Name:HGBS\_J041347.4+281234RA,Dec (J2000):04:13:47.428:12:34

# Spectral Energy Distribution:

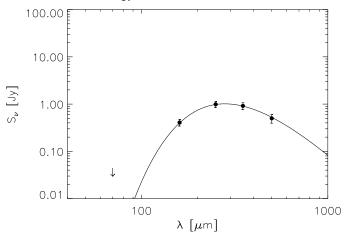


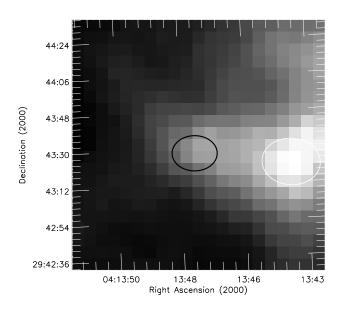


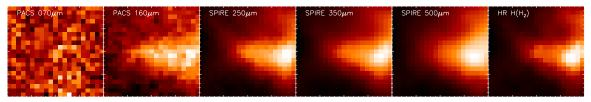


Source Number:95Source Name:HGBS\_J041347.5+294327RA,Dec (J2000):04:13:47.529:43:27

### Spectral Energy Distribution:





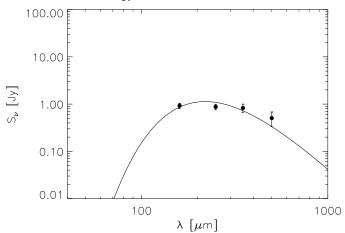


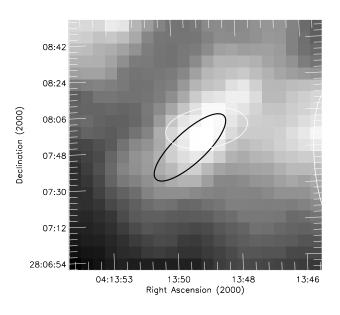
 Source Number:
 96

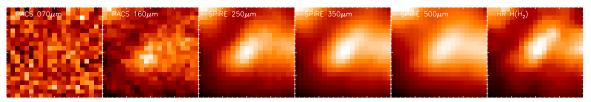
 Source Name:
 HGBS\_J041349.8+280749

 RA,Dec (J2000):
 04:13:49.8
 28:07:49

### Spectral Energy Distribution:

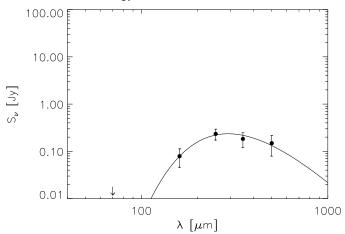


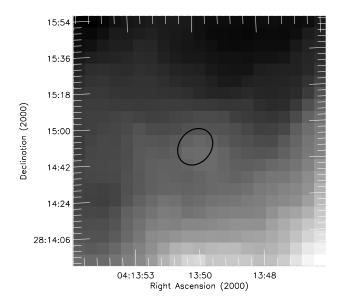


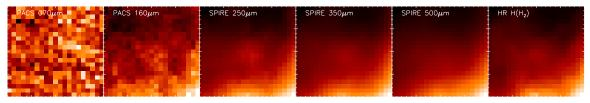


Source Number:97Source Name:HGBS\_J041350.4+281449RA,Dec (J2000):04:13:50.428:14:49

### Spectral Energy Distribution:

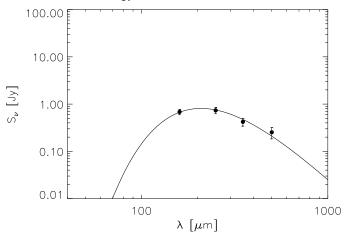


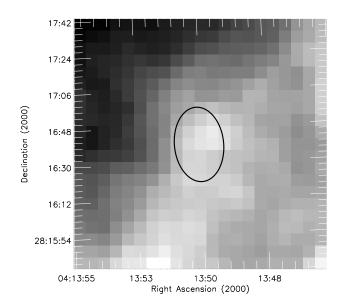


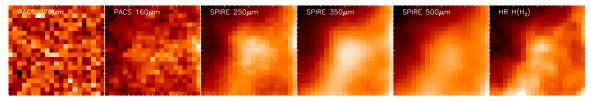


Source Number:98Source Name:HGBS\_J041350.5+281638RA,Dec (J2000):04:13:50.528:16:38

### Spectral Energy Distribution:

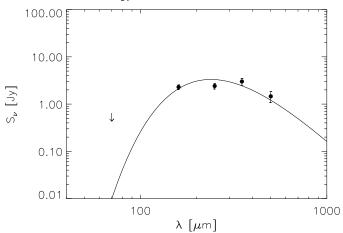


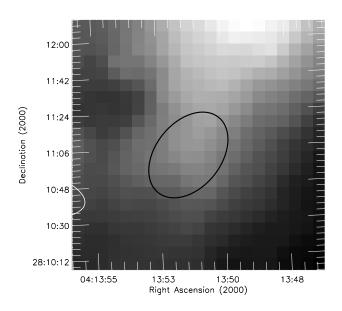




Source Number:99Source Name:HGBS\_J041351.7+281102RA,Dec (J2000):04:13:51.728:11:02

### Spectral Energy Distribution:

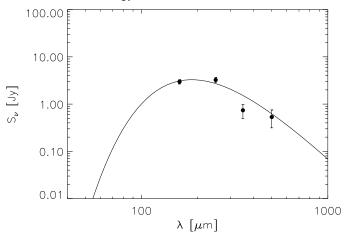


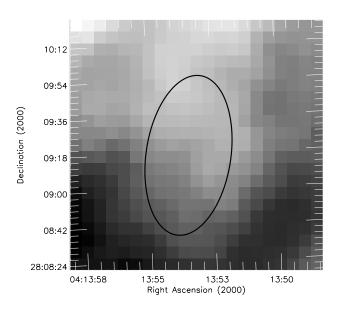


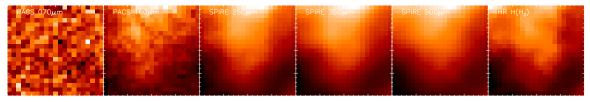
PACS 070 $\mu$ m	PACS 160 <mark>µ</mark> m	SPIRE 250µm	SPIRE 350µm	SPIRE 500µm	HR H(H <sub>2</sub> )
					والنبية بعيارة الأ

Source Number:100Source Name:HGBS\_J041353.7+280916RA,Dec (J2000):04:13:53.728:09:16

### Spectral Energy Distribution:

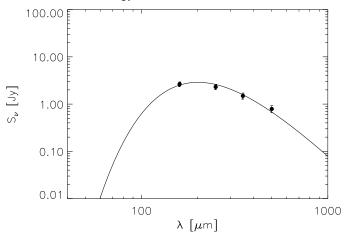


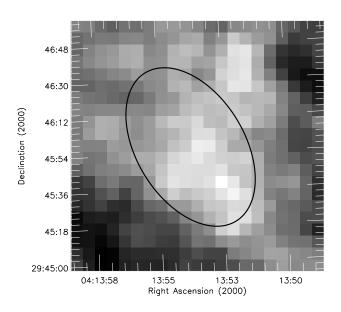


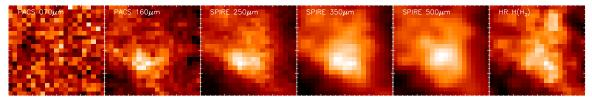


Source Number:101Source Name:HGBS\_J041354.0+294557RA,Dec (J2000):04:13:54.029:45:57

### Spectral Energy Distribution:

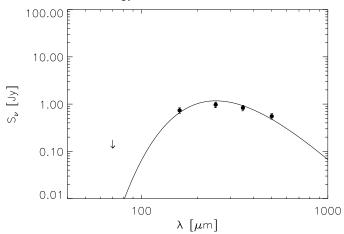


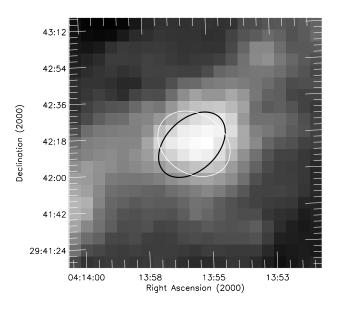


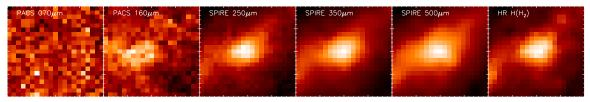


Source Number:102Source Name:HGBS\_J041355.9+294213RA,Dec (J2000):04:13:55.929:42:13

### Spectral Energy Distribution:

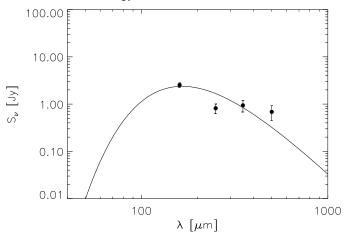


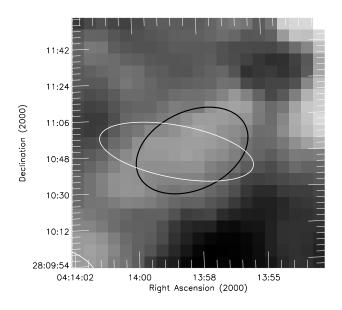




Source Number:103Source Name:HGBS\_J041357.9+281049RA,Dec (J2000):04:13:57.928:10:49

### Spectral Energy Distribution:





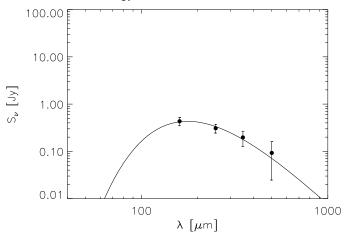
: PACS 070µm	PACS 160	µm SPIRE	250µm SPIF	RE 350µm	PIRE 500µm	HR H(H <sub>2</sub> )
						100

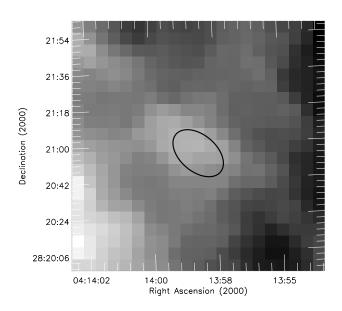
 Source Number:
 104

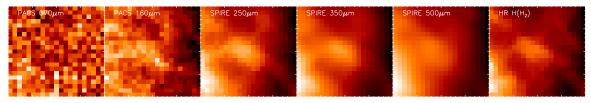
 Source Name:
 HGBS\_J041358.3+282055

 RA,Dec (J2000):
 04:13:58.3
 28:20:55

### Spectral Energy Distribution:

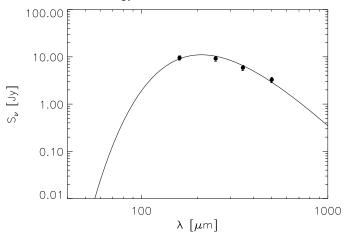


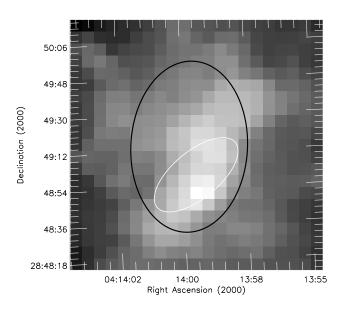


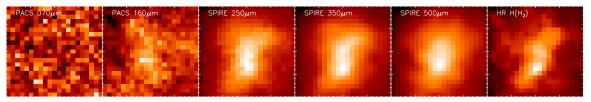


Source Number:105Source Name:HGBS\_J041359.8+284914RA,Dec (J2000):04:13:59.828:49:14

### Spectral Energy Distribution:

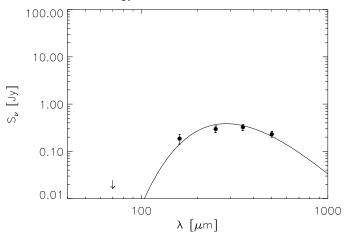


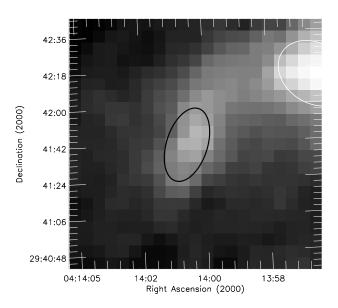


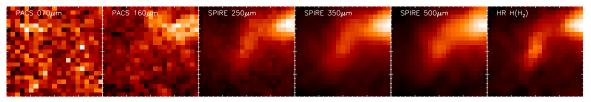


Source Number:106Source Name:HGBS\_J041400.7+294141RA,Dec (J2000):04:14:00.729:41:41

### Spectral Energy Distribution:

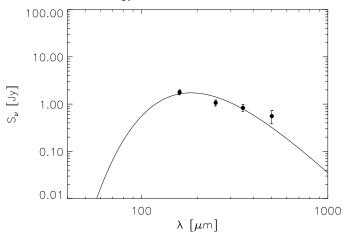


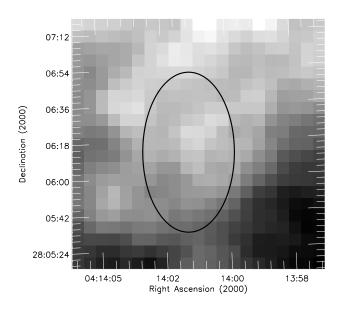





Source Number:107Source Name:HGBS\_J041401.5+280612RA,Dec (J2000):04:14:01.528:06:12

### Spectral Energy Distribution:

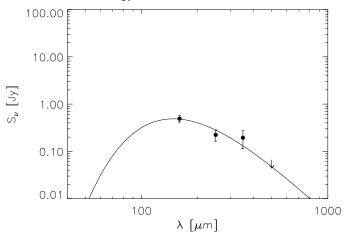


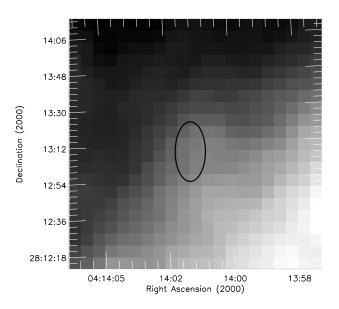


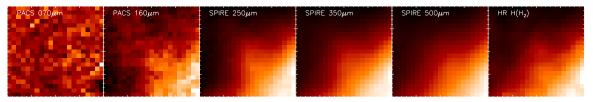


Source Number:108Source Name:HGBS\_J041401.5+281308RA,Dec (J2000):04:14:01.528:13:08

#### Spectral Energy Distribution:

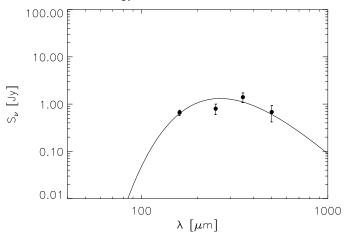


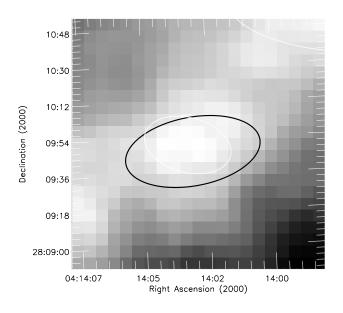


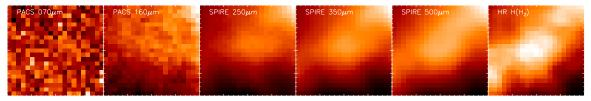


Source Number:109Source Name:HGBS\_J041403.0+280947RA,Dec (J2000):04:14:03.028:09:47

#### Spectral Energy Distribution:

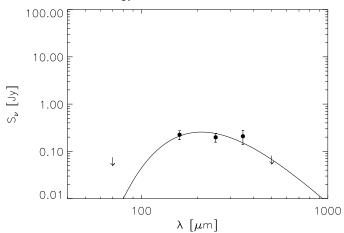


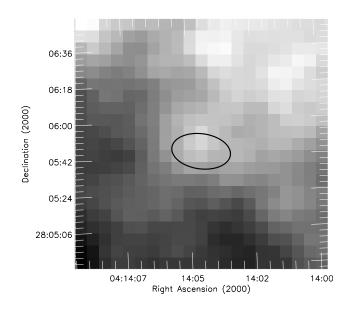


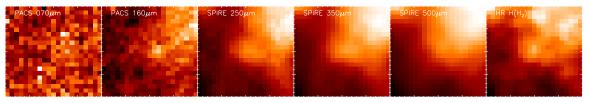


Source Number:110Source Name:HGBS\_J041404.3+280544RA,Dec (J2000):04:14:04.328:05:44

#### Spectral Energy Distribution:





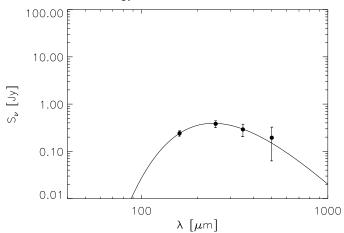


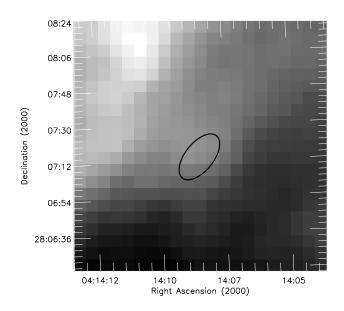
 Source Number:
 111


 Source Name:
 HGBS\_J041408.2+280714

 RA,Dec (J2000):
 04:14:08.2
 28:07:14

#### Spectral Energy Distribution:

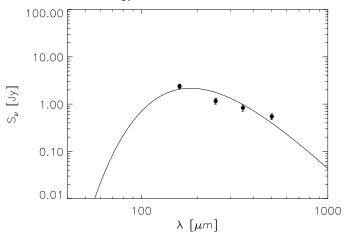


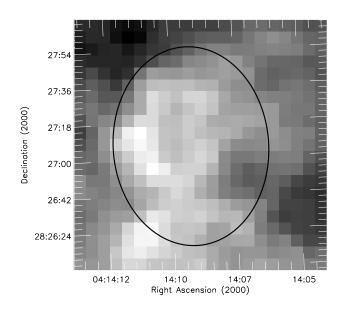


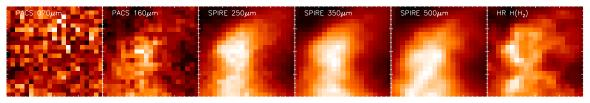


Source Number:112Source Name:HGBS\_J041408.9+282706RA,Dec (J2000):04:14:08.928:27:06

## Spectral Energy Distribution:

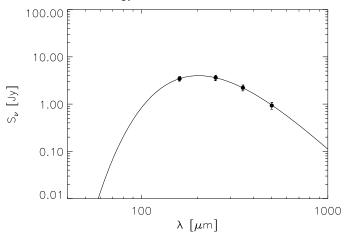


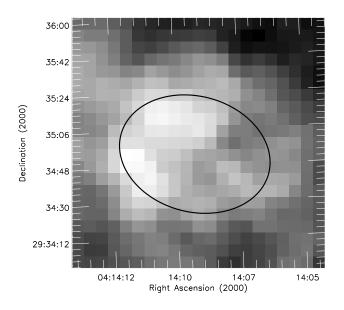


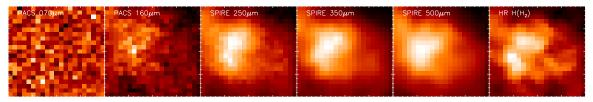


Source Number:113Source Name:HGBS\_J041408.9+293453RA,Dec (J2000):04:14:08.929:34:53

### Spectral Energy Distribution:

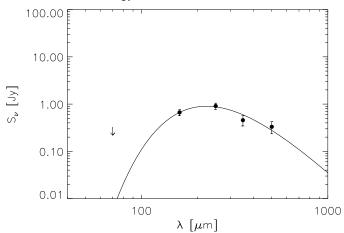


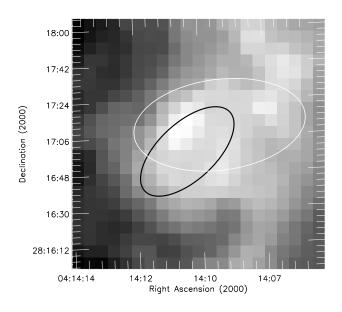


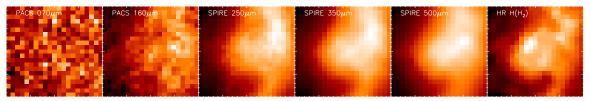


Source Number:114Source Name:HGBS\_J041410.1+281658RA,Dec (J2000):04:14:10.128:16:58

### Spectral Energy Distribution:

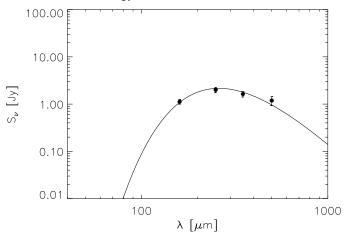


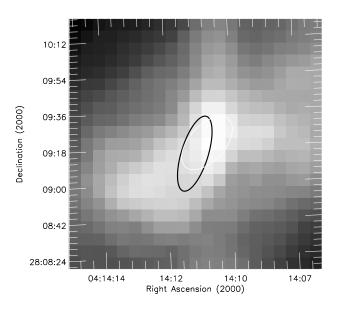


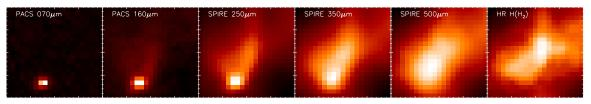


Source Number:115Source Name:HGBS\_J041411.0+280915RA,Dec (J2000):04:14:11.028:09:15

#### Spectral Energy Distribution:

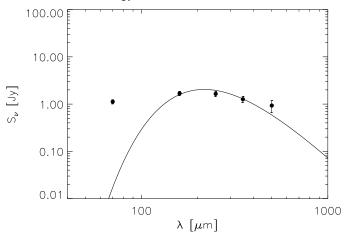


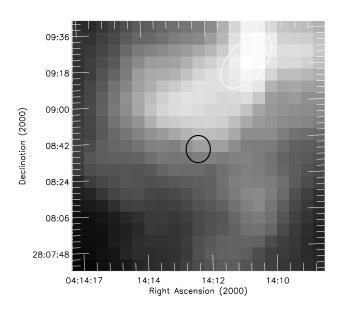


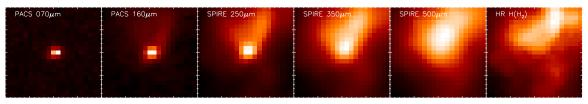


Source Number:116Source Name:HGBS\_J041412.4+280837RA,Dec (J2000):04:14:12.428:08:37

### Spectral Energy Distribution:

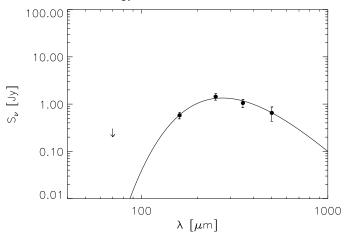


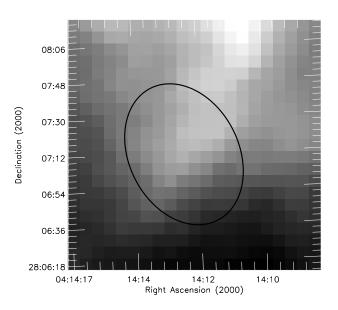


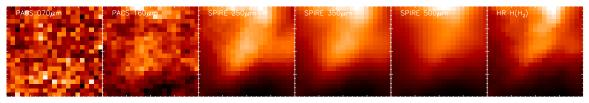


Source Number:117Source Name:HGBS\_J041412.6+280711RA,Dec (J2000):04:14:12.628:07:11

### Spectral Energy Distribution:





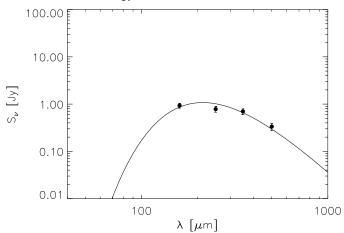


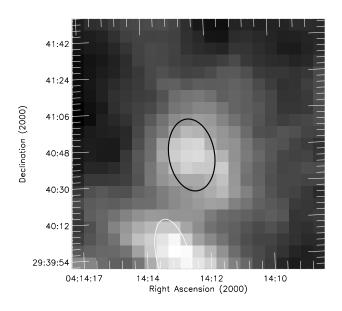
 Source Number:
 118

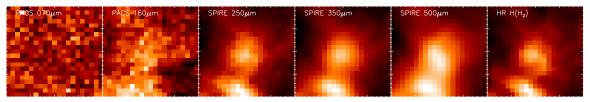
 Source Name:
 HGBS\_J041412.6+294044

 RA,Dec (J2000):
 04:14:12.6
 29:40:44

### Spectral Energy Distribution:

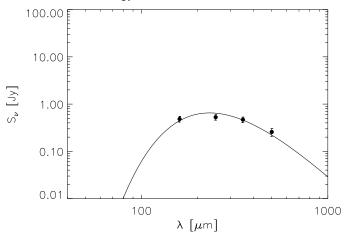


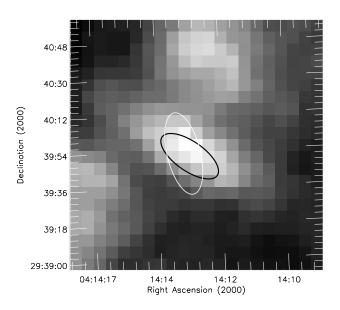


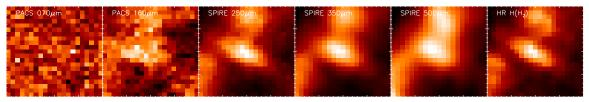


Source Number:119Source Name:HGBS\_J041413.2+293951RA,Dec (J2000):04:14:13.229:39:51

### Spectral Energy Distribution:

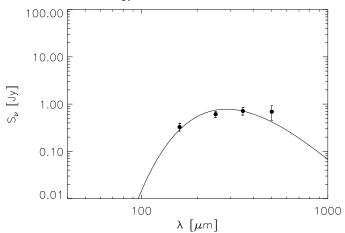


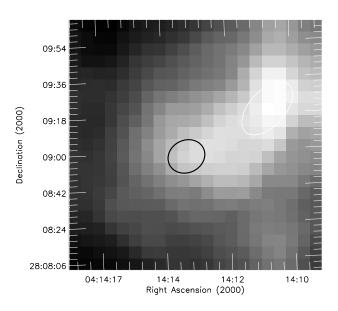


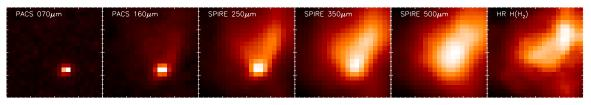


Source Number:120Source Name:HGBS\_J041413.6+280857RA,Dec (J2000):04:14:13.628:08:57

### Spectral Energy Distribution:

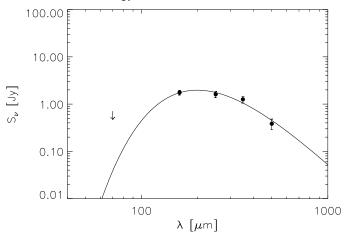


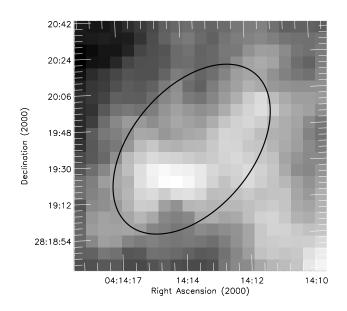


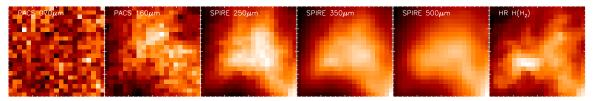


Source Number:121Source Name:HGBS\_J041414.1+281937RA,Dec (J2000):04:14:14.128:19:37

#### Spectral Energy Distribution:

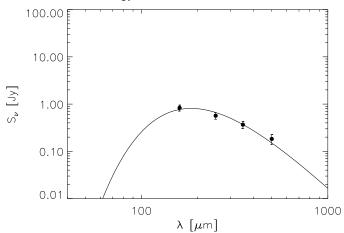


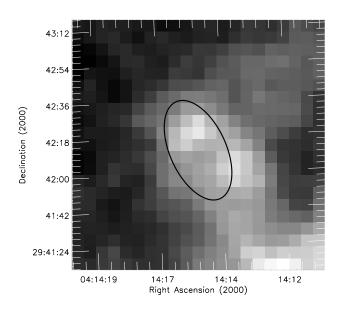


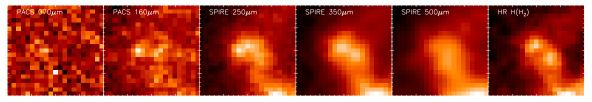


Source Number:122Source Name:HGBS\_J041415.3+294211RA,Dec (J2000):04:14:15.329:42:11

## Spectral Energy Distribution:

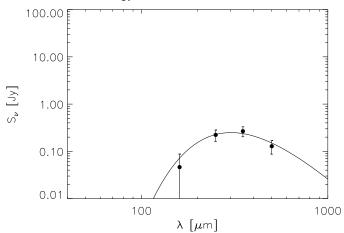


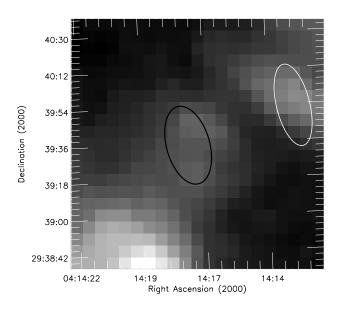


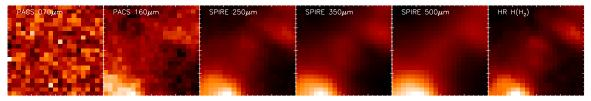


Source Number:123Source Name:HGBS\_J041417.4+293935RA,Dec (J2000):04:14:17.429:39:35

#### Spectral Energy Distribution:

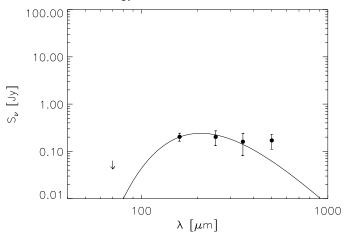


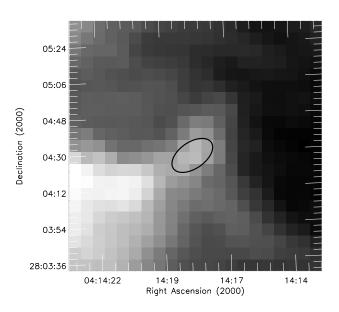


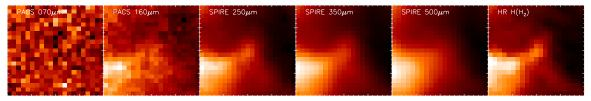


Source Number:124Source Name:HGBS\_J041418.1+280428RA,Dec (J2000):04:14:18.128:04:28

### Spectral Energy Distribution:

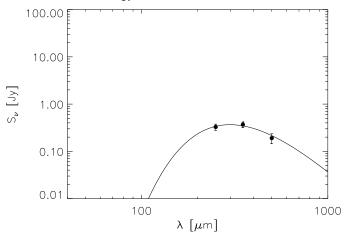


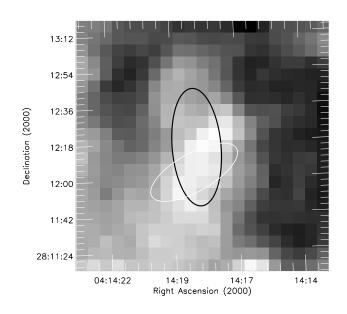


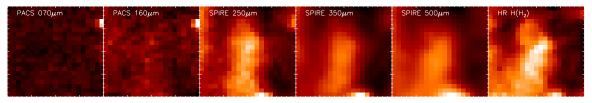


Source Number:125Source Name:HGBS\_J041418.3+281215RA,Dec (J2000):04:14:18.328:12:15

#### Spectral Energy Distribution:





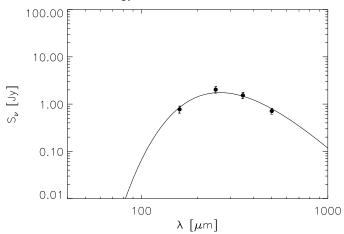


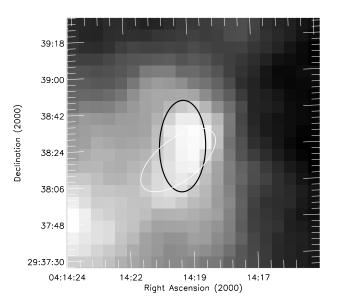
 Source Number:
 126

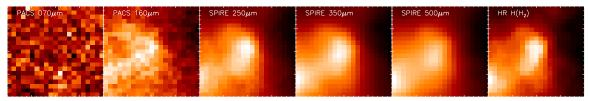
 Source Name:
 HGBS\_J041419.5+293824

 RA,Dec (J2000):
 04:14:19.5
 29:38:24

## Spectral Energy Distribution:





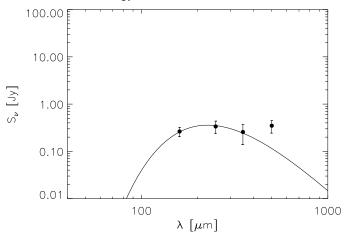


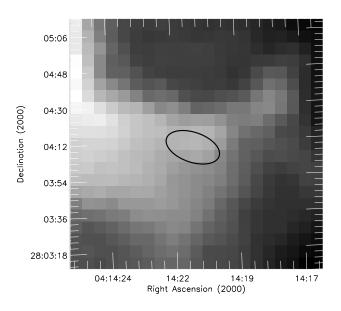
 Source Number:
 127

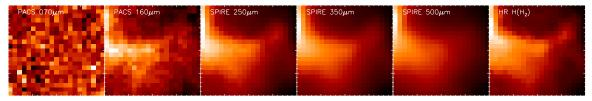
 Source Name:
 HGBS\_J041420.9+280409

 RA,Dec (J2000):
 04:14:20.9
 28:04:09

### Spectral Energy Distribution:

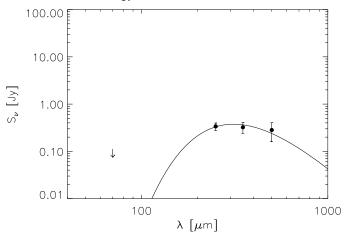


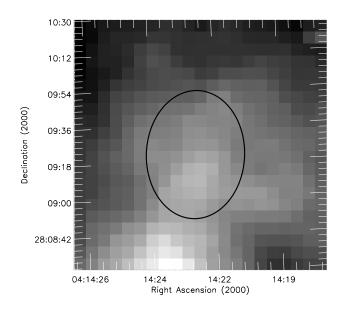


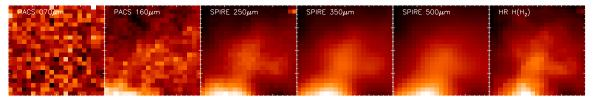


Source Number:128Source Name:HGBS\_J041422.3+280921RA,Dec (J2000):04:14:22.328:09:21

#### Spectral Energy Distribution:

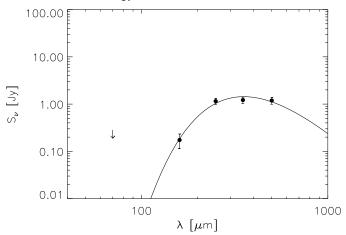


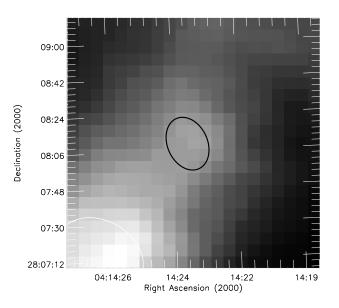


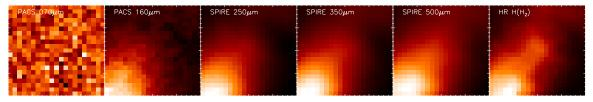


Source Number:129Source Name:HGBS\_J041423.5+280809RA,Dec (J2000):04:14:23.528:08:09

## Spectral Energy Distribution:

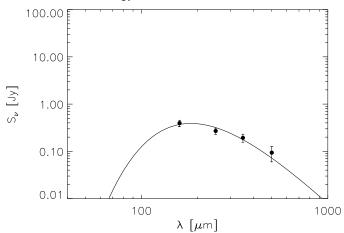


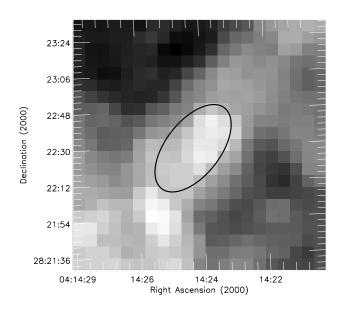


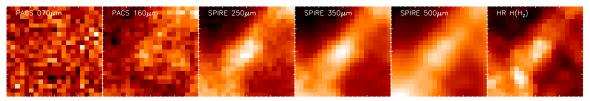


Source Number:130Source Name:HGBS\_J041424.3+282229RA,Dec (J2000):04:14:24.328:22:29

#### Spectral Energy Distribution:

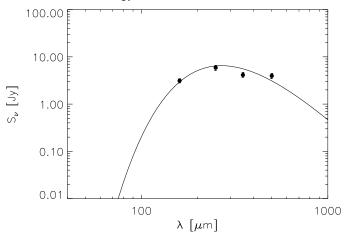


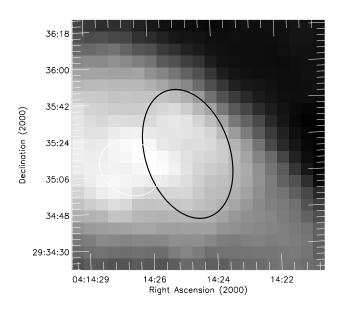


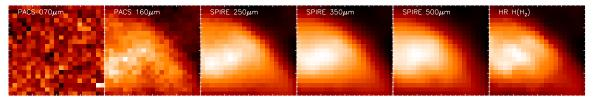


Source Number:131Source Name:HGBS\_J041425.0+293515RA,Dec (J2000):04:14:25.029:35:15

#### Spectral Energy Distribution:

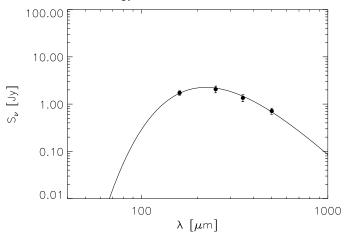


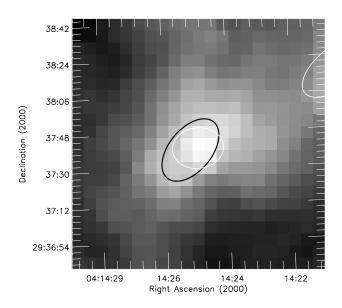


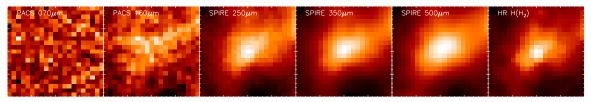


Source Number:132Source Name:HGBS\_J041425.4+293739RA,Dec (J2000):04:14:25.429:37:39

### Spectral Energy Distribution:

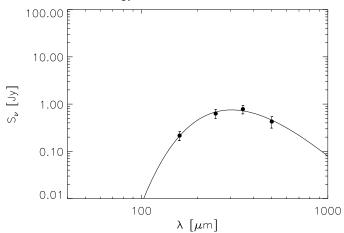


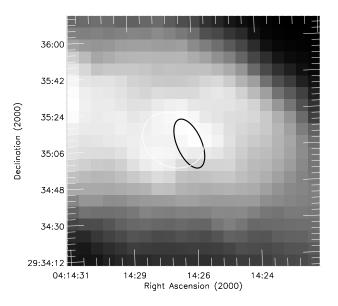


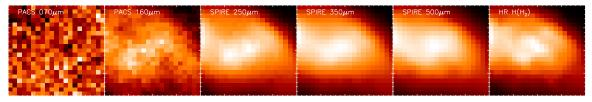


Source Number:133Source Name:HGBS\_J041426.6+293508RA,Dec (J2000):04:14:26.629:35:08

#### Spectral Energy Distribution:

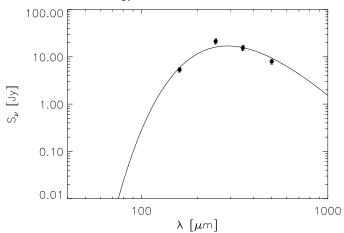


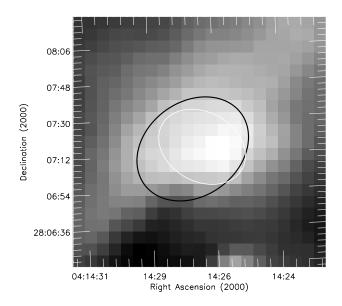


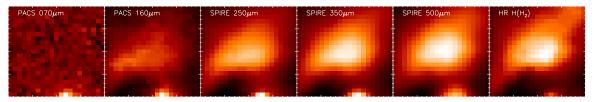


Source Number:134Source Name:HGBS\_J041427.2+280714RA,Dec (J2000):04:14:27.228:07:14

## Spectral Energy Distribution:

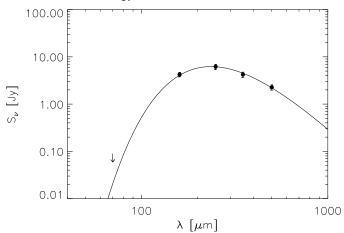


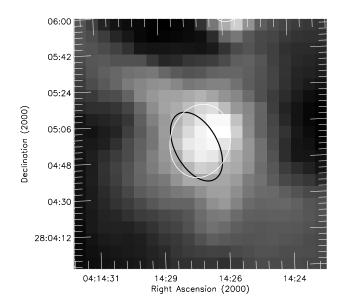




Source Number:135Source Name:HGBS\_J041427.5+280454RA,Dec (J2000):04:14:27.528:04:54

#### Spectral Energy Distribution:

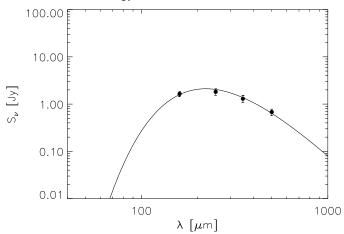


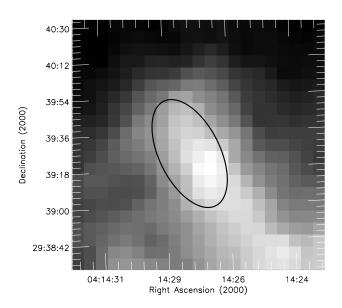


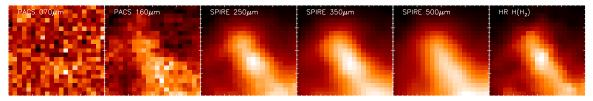
PACS 070 $\mu$ m	PACS 160µm	SPIRE 250µm	SPIRE 350µm	SPIRE 500µm	HR H(H <sub>2</sub> )

Source Number:136Source Name:HGBS\_J041427.9+293925RA,Dec (J2000):04:14:27.929:39:25

#### Spectral Energy Distribution:

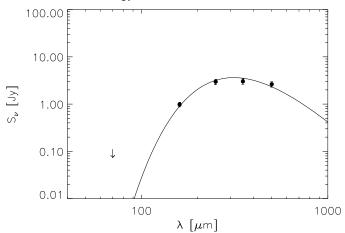


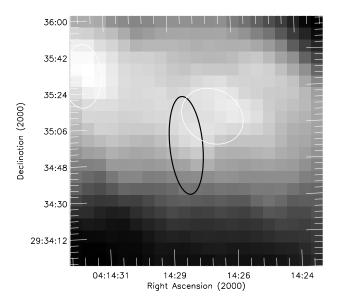


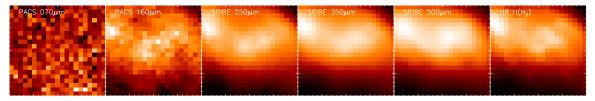


Source Number:137Source Name:HGBS\_J041428.2+293456RA,Dec (J2000):04:14:28.229:34:56

### Spectral Energy Distribution:

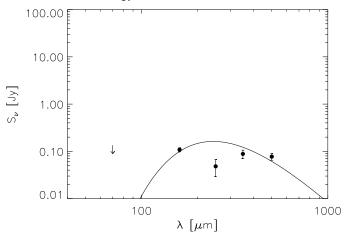


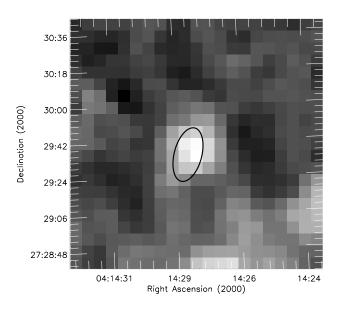


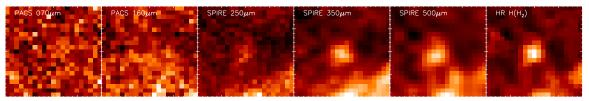


Source Number:138Source Name:HGBS\_J041428.3+272935RA,Dec (J2000):04:14:28.327:29:35

#### Spectral Energy Distribution:

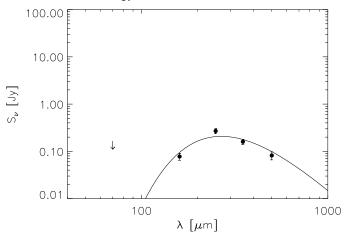


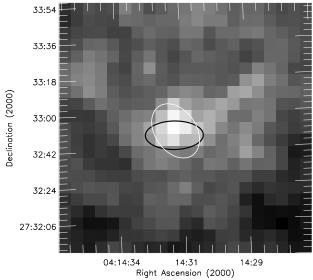


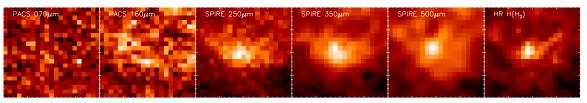


Source Number: 139 Source Name: HGBS\_J041431.5+273249 RA,Dec (J2000): 04:14:31.5 27:32:49

#### Spectral Energy Distribution:





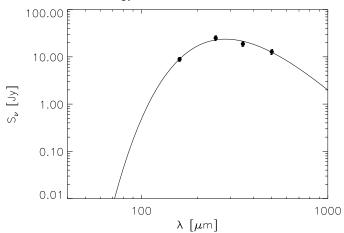


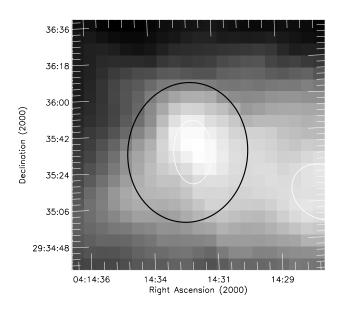
 Source Number:
 140

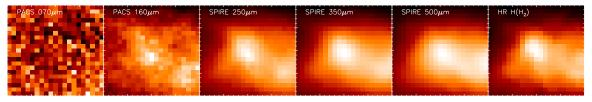
 Source Name:
 HGBS\_J041432.2+293532

 RA,Dec (J2000):
 04:14:32.2
 29:35:32

### Spectral Energy Distribution:

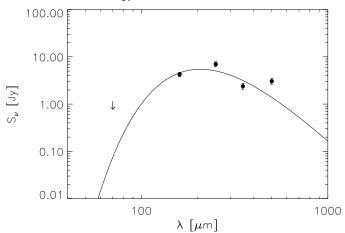


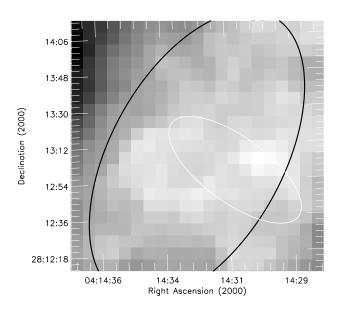


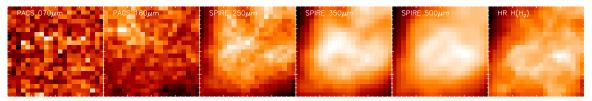


Source Number:141Source Name:HGBS\_J041432.4+281306RA,Dec (J2000):04:14:32.428:13:06

## Spectral Energy Distribution:

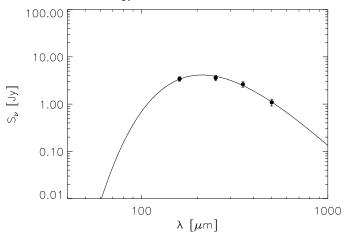


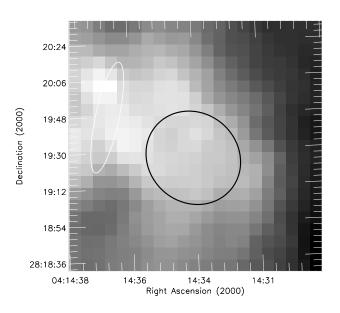


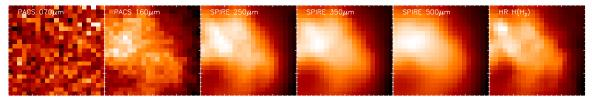


Source Number:142Source Name:HGBS\_J041433.7+281926RA,Dec (J2000):04:14:33.728:19:26

## Spectral Energy Distribution:





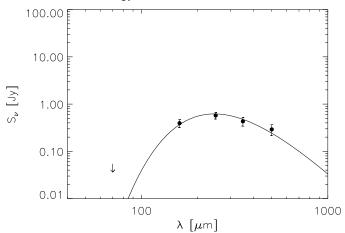


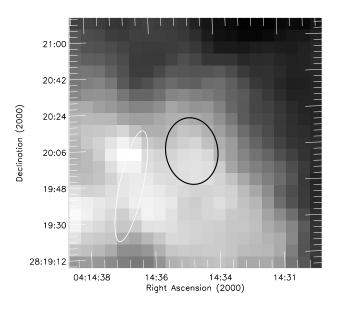
 Source Number:
 143

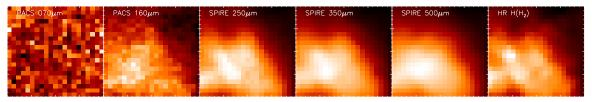
 Source Name:
 HGBS\_J041434.5+282004

 RA,Dec (J2000):
 04:14:34.5
 28:20:04

## Spectral Energy Distribution:





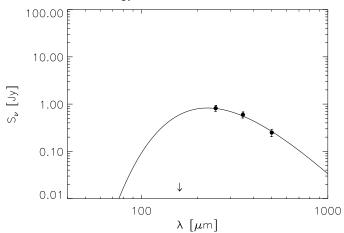


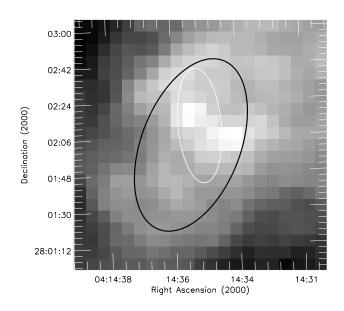
 Source Number:
 144

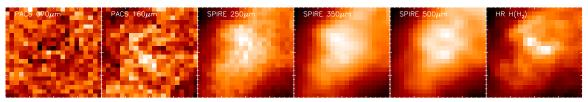
 Source Name:
 HGBS\_J041435.4+280202

 RA,Dec (J2000):
 04:14:35.4
 28:02:02

### Spectral Energy Distribution:

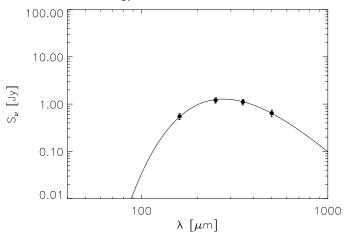


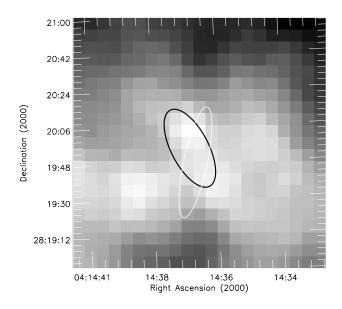


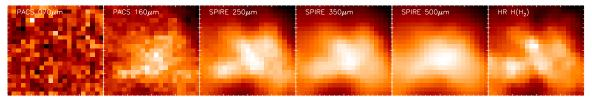


Source Number:145Source Name:HGBS\_J041437.0+281955RA,Dec (J2000):04:14:37.028:19:55

### Spectral Energy Distribution:





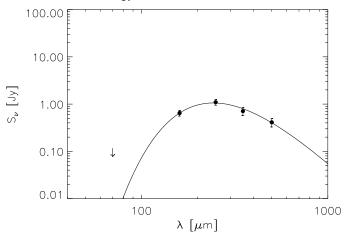


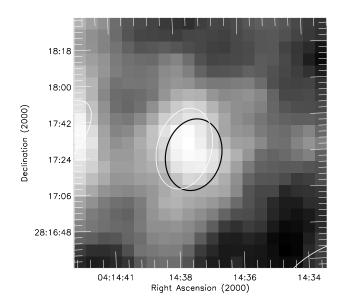
 Source Number:
 146

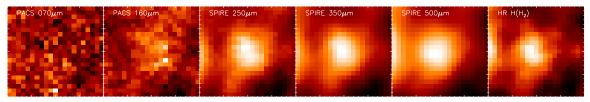
 Source Name:
 HGBS\_J041437.8+281723

 RA,Dec (J2000):
 04:14:37.8
 28:17:23

### Spectral Energy Distribution:

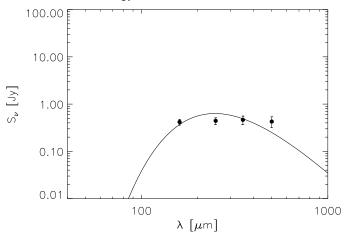


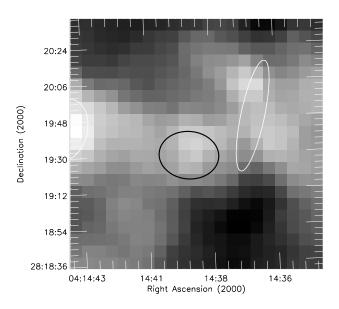


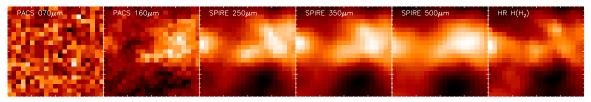


Source Number:147Source Name:HGBS\_J041439.3+281929RA,Dec (J2000):04:14:39.328:19:29

### Spectral Energy Distribution:

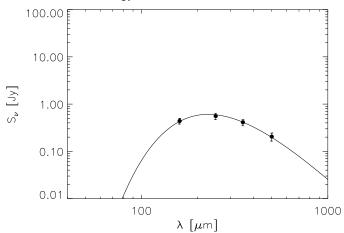


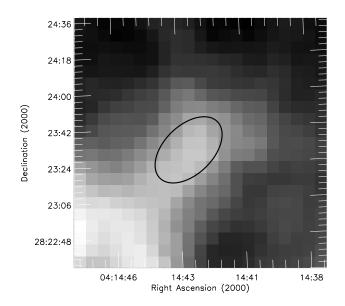


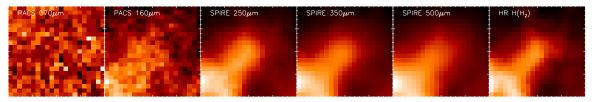


Source Number:148Source Name:HGBS\_J041442.8+282331RA,Dec (J2000):04:14:42.828:23:31

### Spectral Energy Distribution:

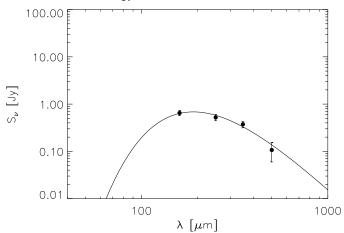


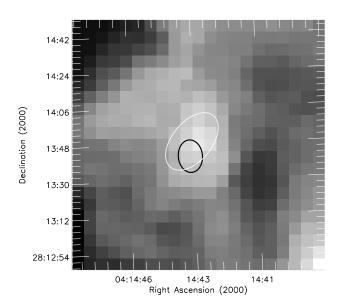


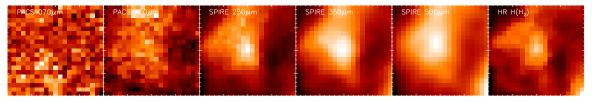


Source Number:149Source Name:HGBS\_J041443.3+281341RA,Dec (J2000):04:14:43.328:13:41

# Spectral Energy Distribution:

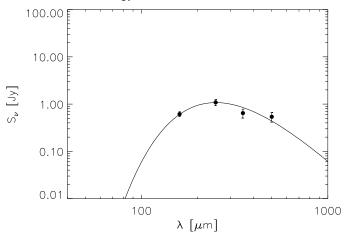


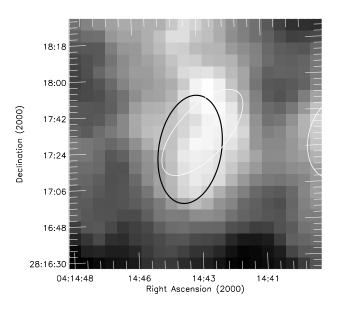


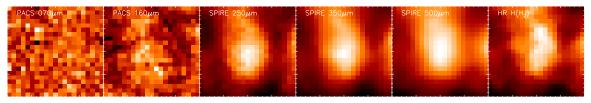


Source Number:150Source Name:HGBS\_J041443.6+281724RA,Dec (J2000):04:14:43.628:17:24

### Spectral Energy Distribution:

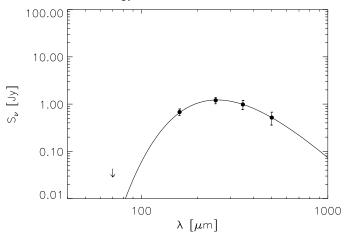


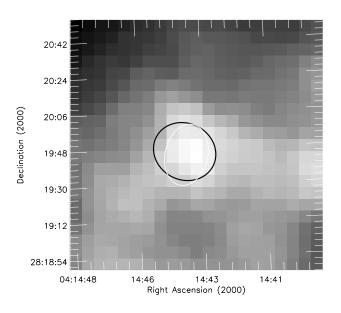


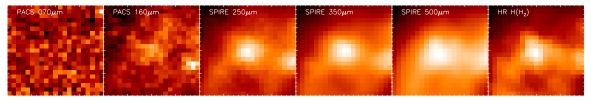


Source Number:151Source Name:HGBS\_J041443.9+281946RA,Dec (J2000):04:14:43.928:19:46

### Spectral Energy Distribution:

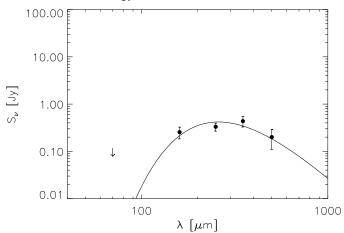


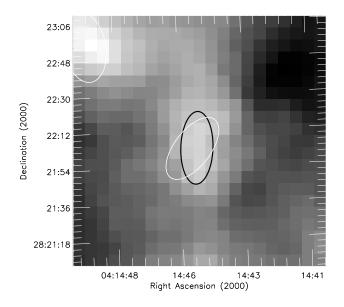


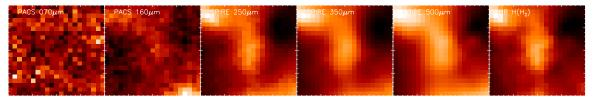


Source Number:152Source Name:HGBS\_J041445.0+282203RA,Dec (J2000):04:14:45.028:22:03

### Spectral Energy Distribution:

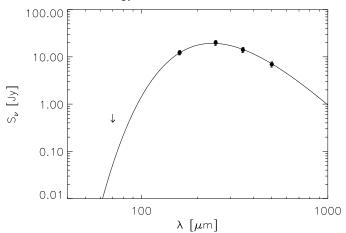


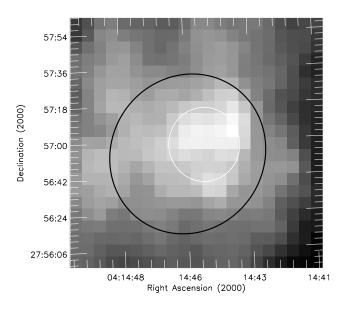


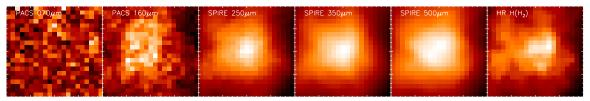


Source Number:153Source Name:HGBS\_J041445.6+275653RA,Dec (J2000):04:14:45.627:56:53

### Spectral Energy Distribution:

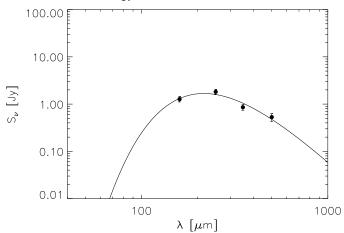


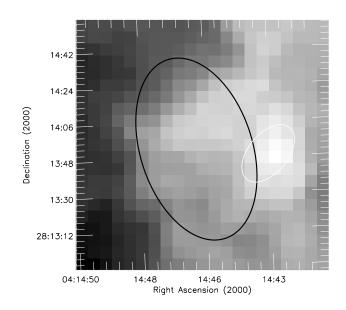


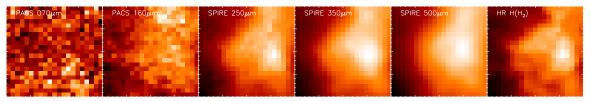


Source Number:154Source Name:HGBS\_J041445.9+281352RA,Dec (J2000):04:14:45.928:13:52

### Spectral Energy Distribution:

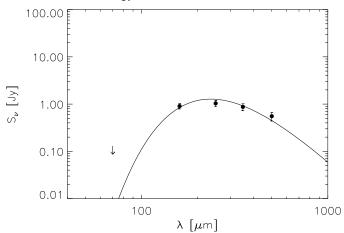


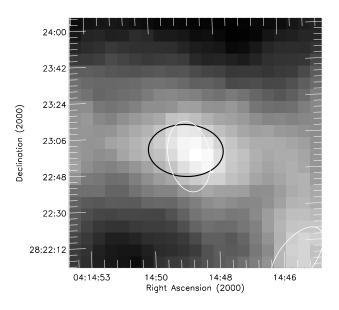


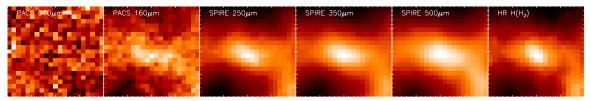


Source Number:155Source Name:HGBS\_J041449.1+282258RA,Dec (J2000):04:14:49.128:22:58

### Spectral Energy Distribution:

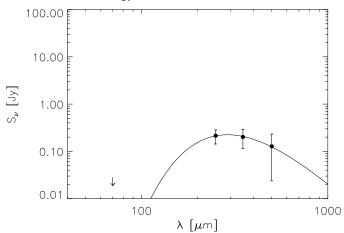


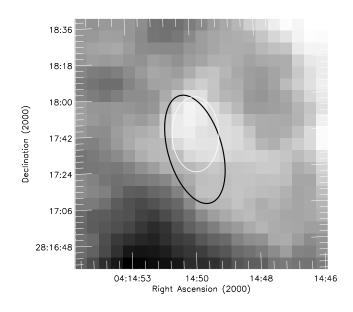


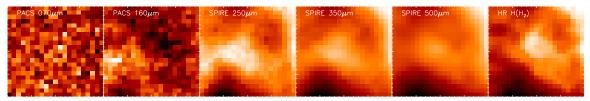


Source Number:156Source Name:HGBS\_J041450.3+281734RA,Dec (J2000):04:14:50.328:17:34

### Spectral Energy Distribution:

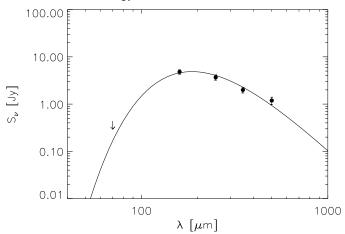


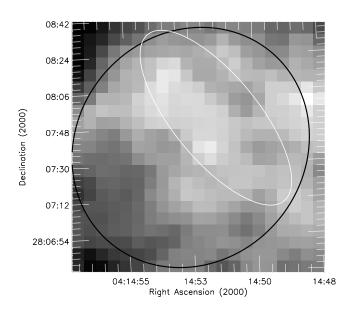


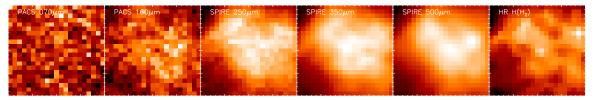


Source Number:157Source Name:HGBS\_J041452.8+280738RA,Dec (J2000):04:14:52.828:07:38

### Spectral Energy Distribution:





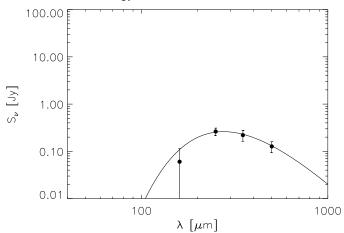


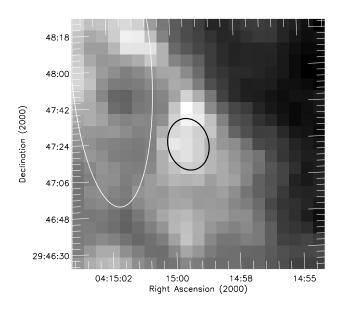
 Source Number:
 158


 Source Name:
 HGBS\_J041459.4+294722

 RA,Dec (J2000):
 04:14:59.4
 29:47:22

### Spectral Energy Distribution:

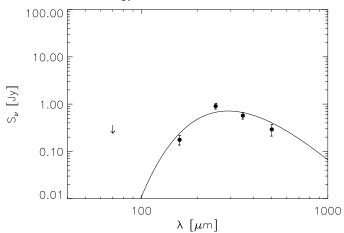


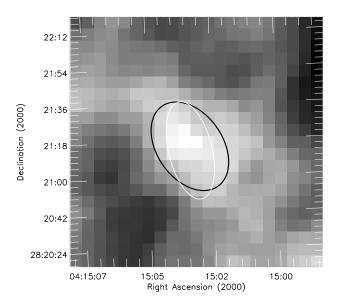


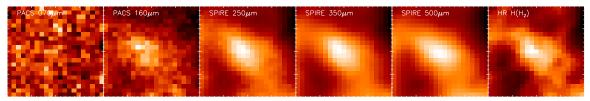


Source Number:159Source Name:HGBS\_J041503.3+282115RA,Dec (J2000):04:15:03.328:21:15

### Spectral Energy Distribution:

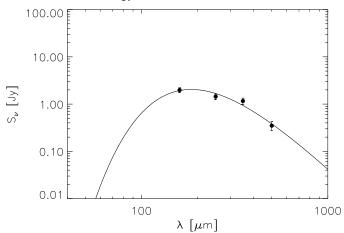


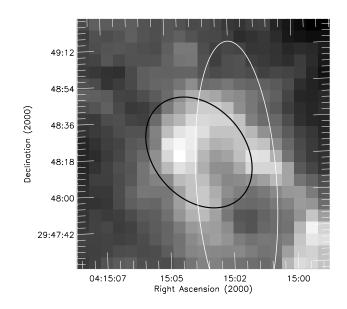


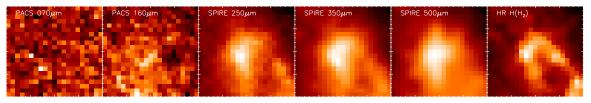


Source Number:160Source Name:HGBS\_J041503.6+294819RA,Dec (J2000):04:15:03.629:48:19

### Spectral Energy Distribution:

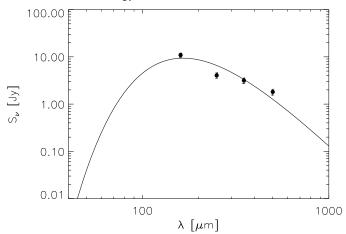


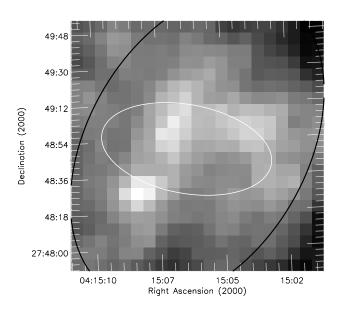


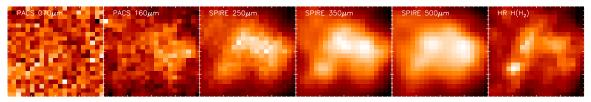


Source Number:161Source Name:HGBS\_J041505.8+274850RA,Dec (J2000):04:15:05.827:48:50

### Spectral Energy Distribution:





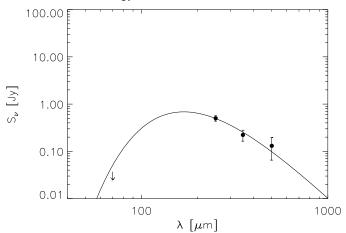


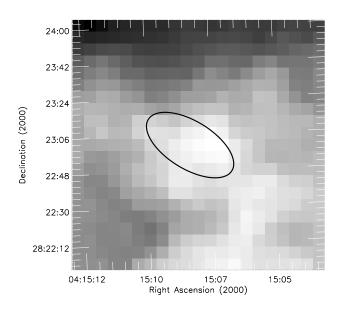
 Source Number:
 162

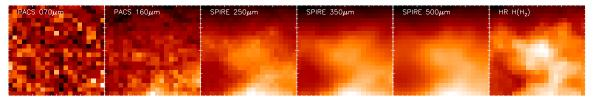
 Source Name:
 HGBS\_J041508.0+282300

 RA,Dec (J2000):
 04:15:08.0
 28:23:00

### Spectral Energy Distribution:

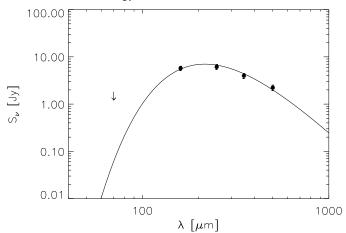


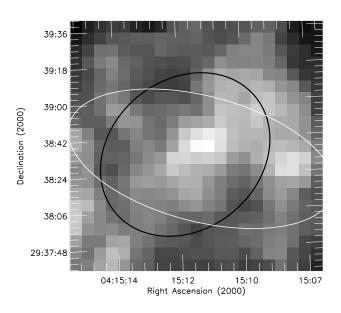


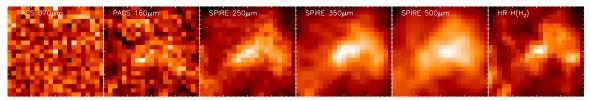


Source Number:163Source Name:HGBS\_J041511.8+293833RA,Dec (J2000):04:15:11.829:38:33

### Spectral Energy Distribution:

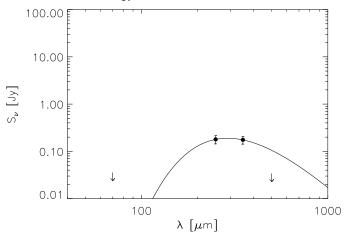


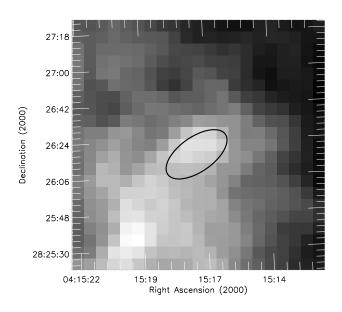


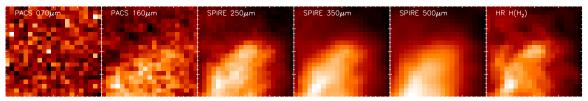


Source Number:164Source Name:HGBS\_J041517.2+282616RA,Dec (J2000):04:15:17.228:26:16

### Spectral Energy Distribution:

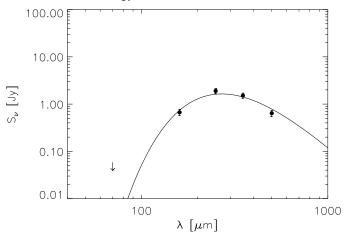


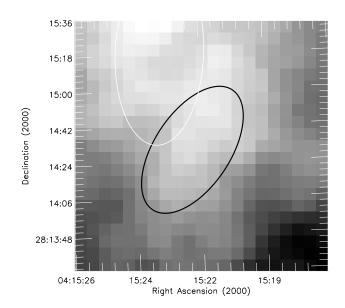


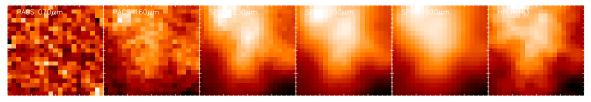


Source Number:165Source Name:HGBS\_J041521.9+281430RA,Dec (J2000):04:15:21.928:14:30

### Spectral Energy Distribution:





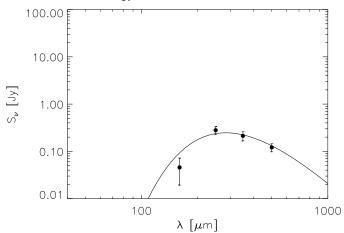


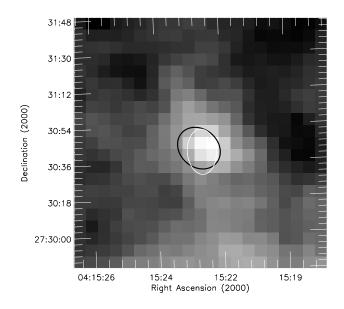
 Source Number:
 166

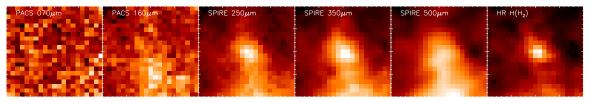
 Source Name:
 HGBS\_J041522.5+273042

 RA,Dec (J2000):
 04:15:22.5
 27:30:42

### Spectral Energy Distribution:

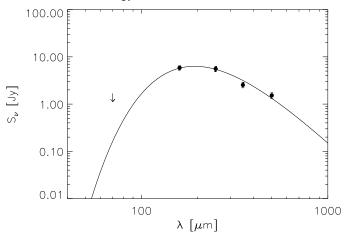


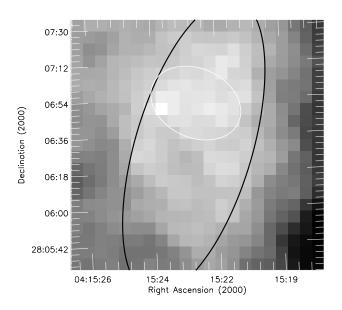


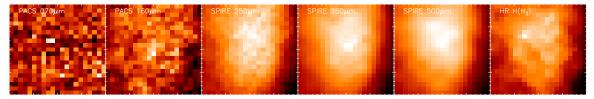


Source Number:167Source Name:HGBS\_J041522.5+280630RA,Dec (J2000):04:15:22.528:06:30

### Spectral Energy Distribution:

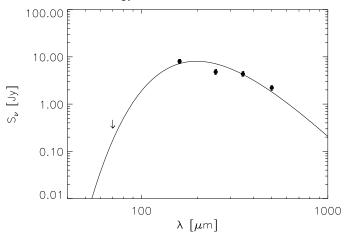


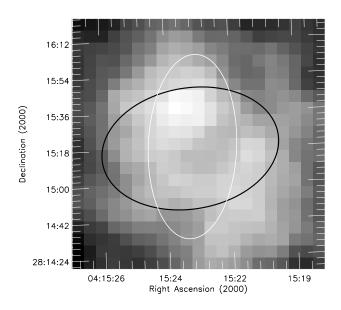


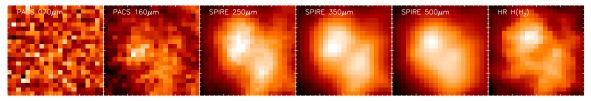


Source Number:168Source Name:HGBS\_J041523.1+281517RA,Dec (J2000):04:15:23.128:15:17

### Spectral Energy Distribution:

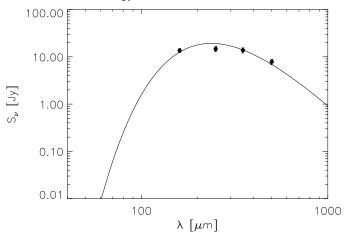


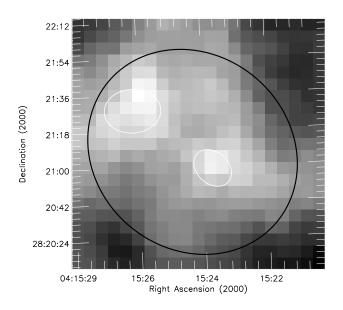


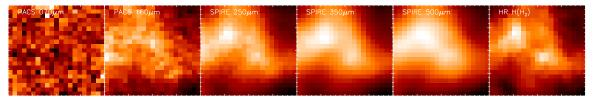


Source Number:169Source Name:HGBS\_J041524.4+282107RA,Dec (J2000):04:15:24.428:21:07

### Spectral Energy Distribution:

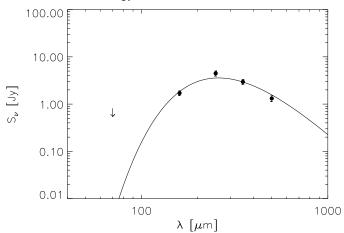


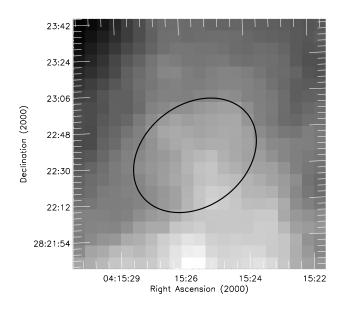


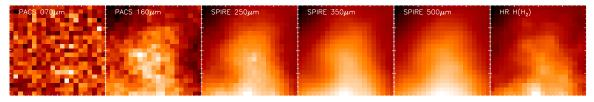


Source Number:170Source Name:HGBS\_J041525.9+282235RA,Dec (J2000):04:15:25.928:22:35

### Spectral Energy Distribution:

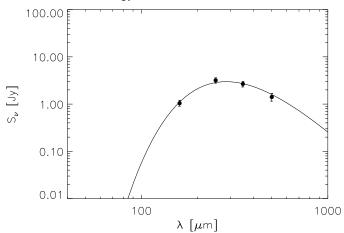


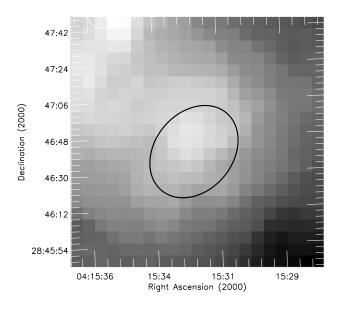





Source Number:171Source Name:HGBS\_J041532.2+284640RA,Dec (J2000):04:15:32.228:46:40

### Spectral Energy Distribution:

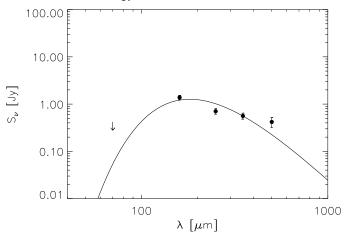


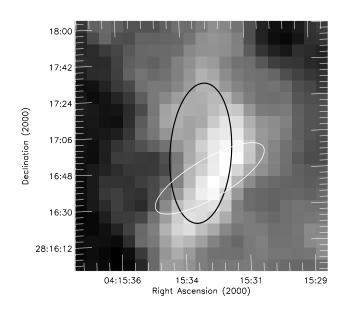


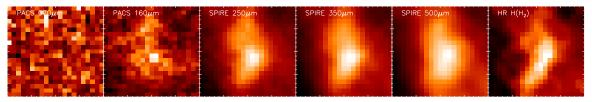


Source Number:172Source Name:HGBS\_J041532.9+281656RA,Dec (J2000):04:15:32.928:16:56

### Spectral Energy Distribution:

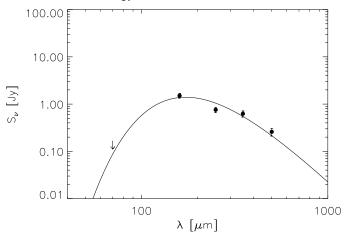


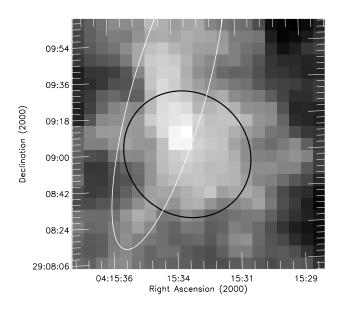


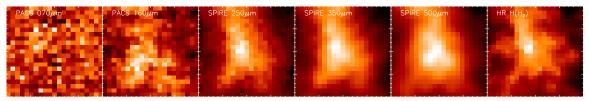


Source Number:173Source Name:HGBS\_J041533.1+290859RA,Dec (J2000):04:15:33.129:08:59

### Spectral Energy Distribution:

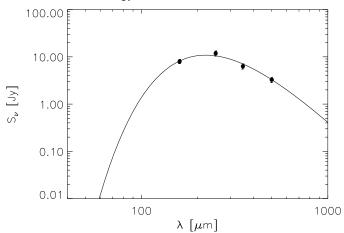


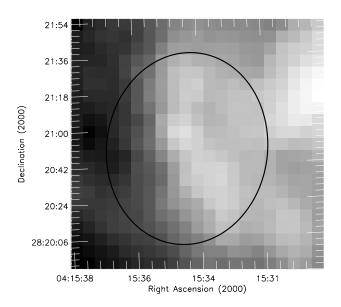


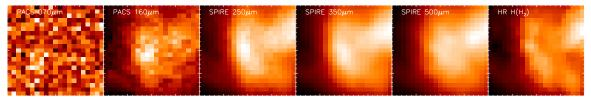


Source Number:174Source Name:HGBS\_J041534.1+282050RA,Dec (J2000):04:15:34.128:20:50

### Spectral Energy Distribution:

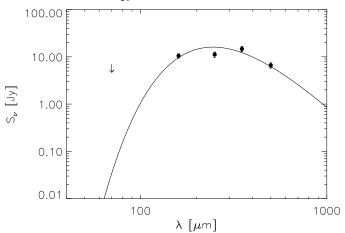


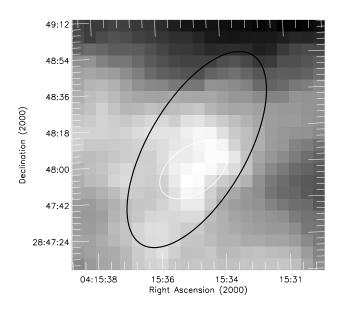


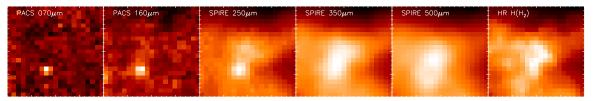


Source Number:175Source Name:HGBS\_J041534.6+284807RA,Dec (J2000):04:15:34.628:48:07

### Spectral Energy Distribution:

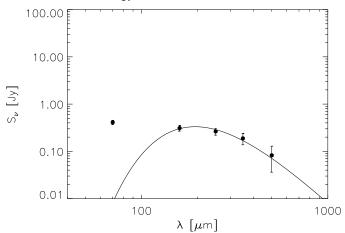


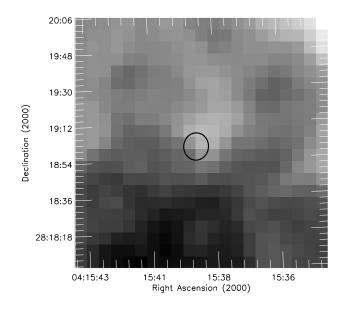





Source Number:176Source Name:HGBS\_J041539.1+281900RA,Dec (J2000):04:15:39.128:19:00

### Spectral Energy Distribution:

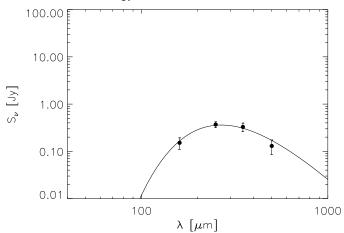


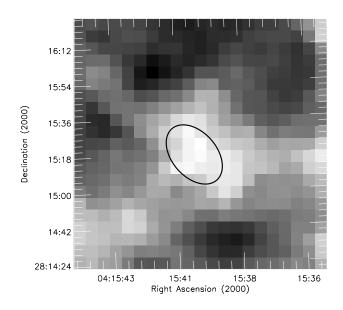


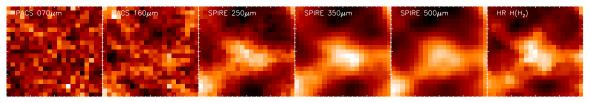


Source Number:177Source Name:HGBS\_J041540.1+281518RA,Dec (J2000):04:15:40.128:15:18

### Spectral Energy Distribution:

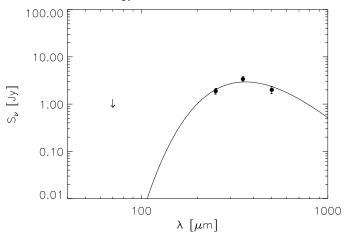


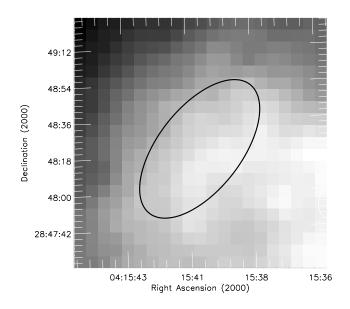


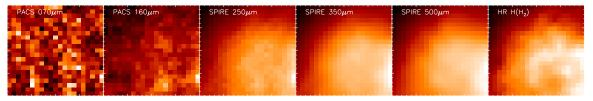


Source Number:178Source Name:HGBS\_J041540.4+284821RA,Dec (J2000):04:15:40.428:48:21

### Spectral Energy Distribution:

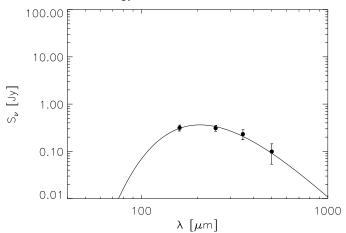


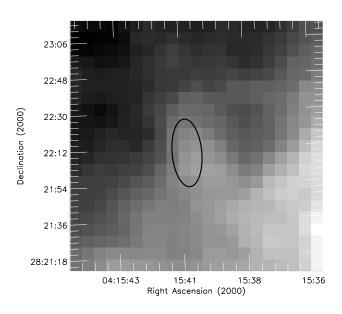


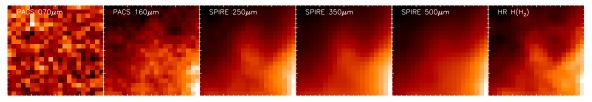


Source Number:179Source Name:HGBS\_J041540.6+282209RA,Dec (J2000):04:15:40.628:22:09

### Spectral Energy Distribution:





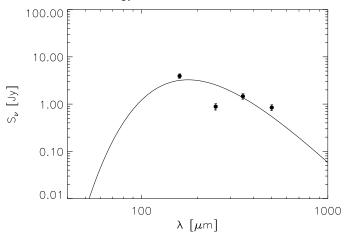


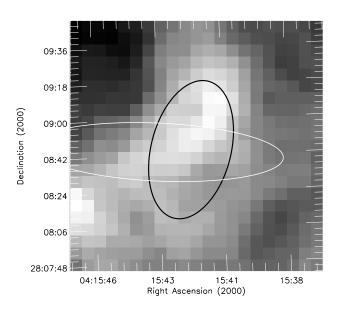
 Source Number:
 180

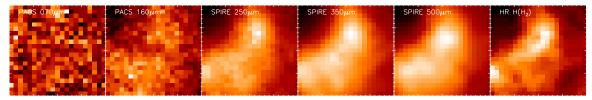
 Source Name:
 HGBS\_J041542.0+280844

 RA,Dec (J2000):
 04:15:42.0
 28:08:44

### Spectral Energy Distribution:

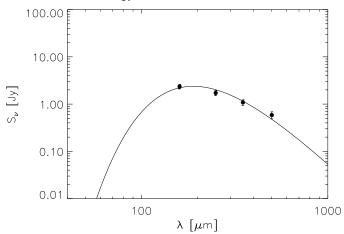


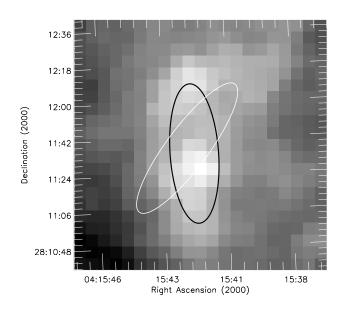


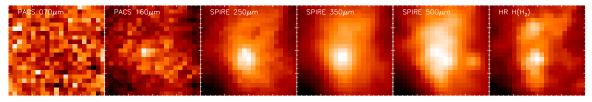


Source Number:181Source Name:HGBS\_J041542.1+281134RA,Dec (J2000):04:15:42.128:11:34

### Spectral Energy Distribution:





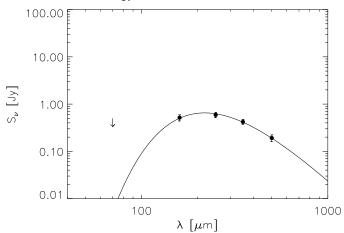


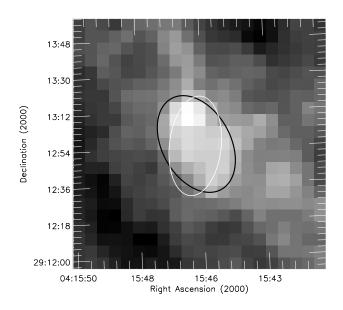
 Source Number:
 182

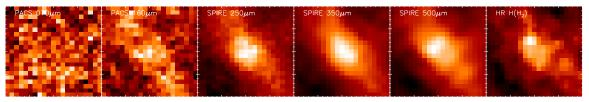
 Source Name:
 HGBS\_J041545.8+291255

 RA,Dec (J2000):
 04:15:45.8
 29:12:55

### Spectral Energy Distribution:

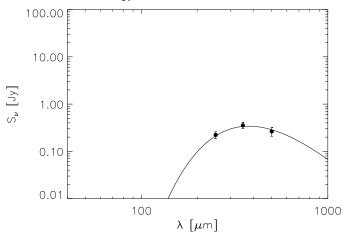


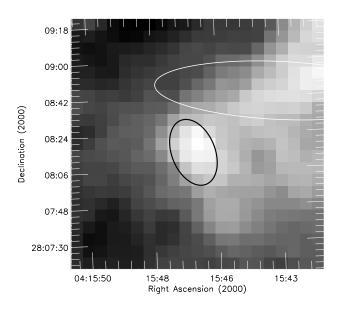


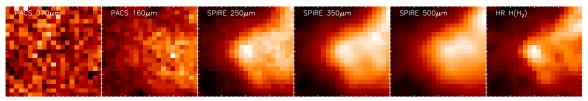


Source Number:183Source Name:HGBS\_J041546.5+280814RA,Dec (J2000):04:15:46.528:08:14

### Spectral Energy Distribution:

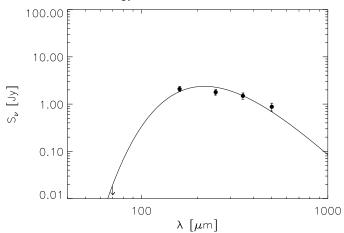


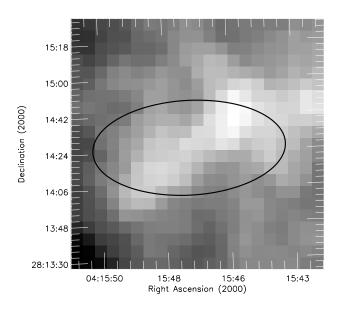


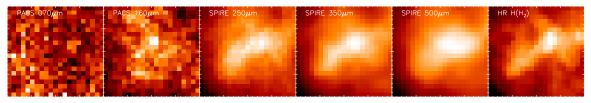


Source Number:184Source Name:HGBS\_J041547.1+281425RA,Dec (J2000):04:15:47.128:14:25

### Spectral Energy Distribution:

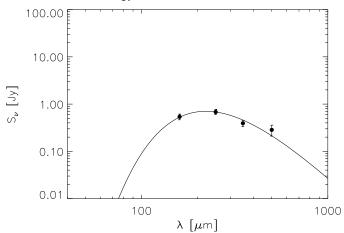


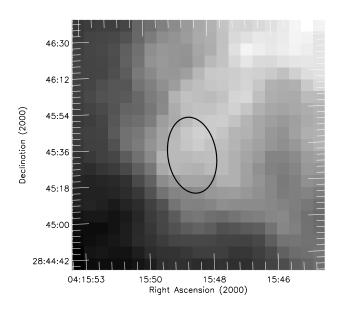


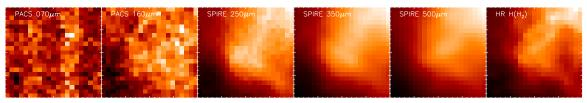


Source Number:185Source Name:HGBS\_J041548.7+284531RA,Dec (J2000):04:15:48.728:45:31

### Spectral Energy Distribution:

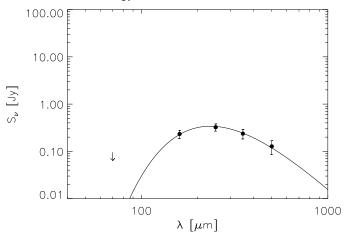


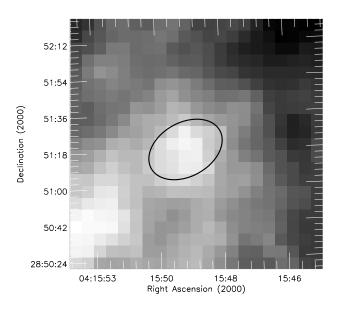


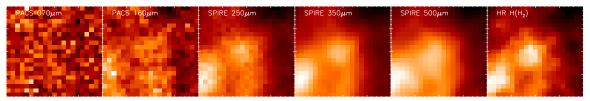


Source Number:186Source Name:HGBS\_J041549.4+285118RA,Dec (J2000):04:15:49.428:51:18

### Spectral Energy Distribution:

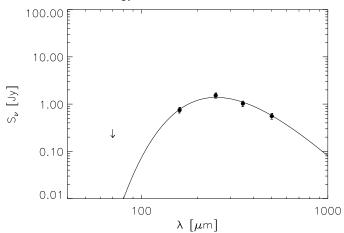


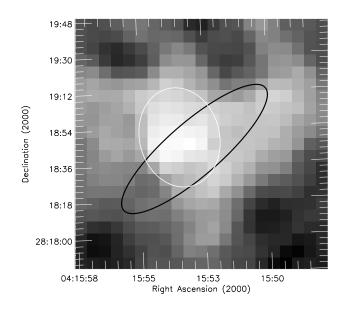


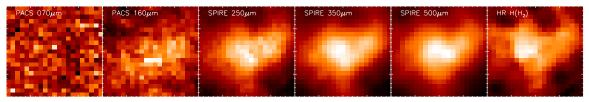


Source Number:187Source Name:HGBS\_J041553.2+281843RA,Dec (J2000):04:15:53.228:18:43

### Spectral Energy Distribution:





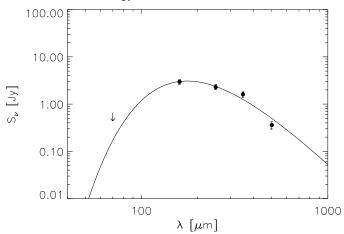


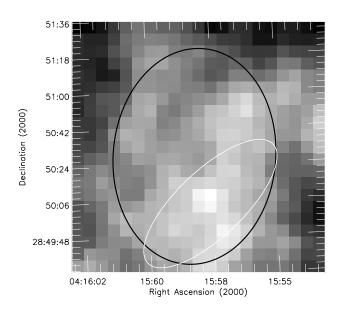
 Source Number:
 188

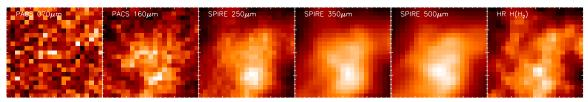
 Source Name:
 HGBS\_J041558.3+285027

 RA,Dec (J2000):
 04:15:58.3
 28:50:27

### Spectral Energy Distribution:

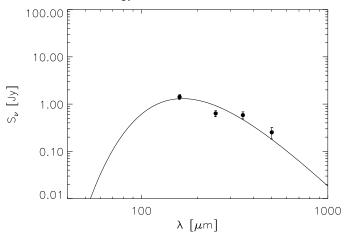


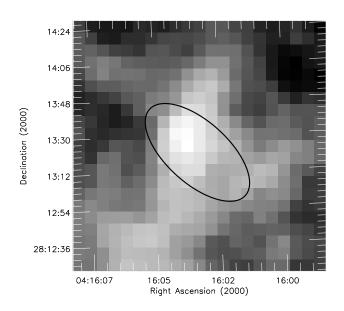


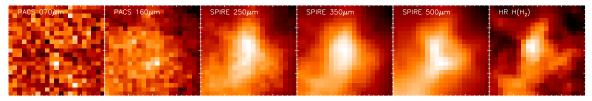


Source Number:189Source Name:HGBS\_J041603.2+281321RA,Dec (J2000):04:16:03.228:13:21

### Spectral Energy Distribution:

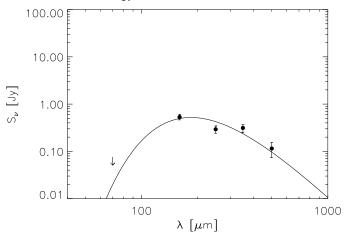


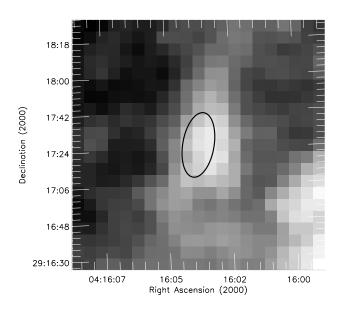


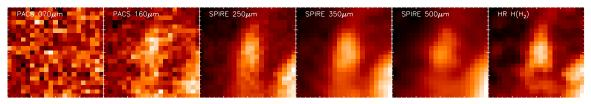


Source Number:190Source Name:HGBS\_J041603.6+291725RA,Dec (J2000):04:16:03.629:17:25

### Spectral Energy Distribution:

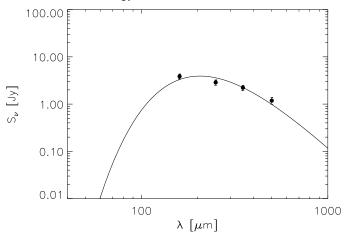


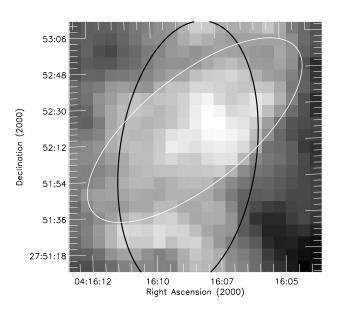


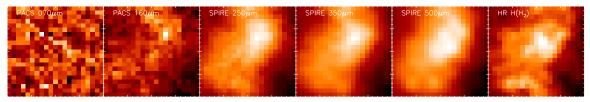


Source Number:191Source Name:HGBS\_J041608.3+275205RA,Dec (J2000):04:16:08.327:52:05

### Spectral Energy Distribution:

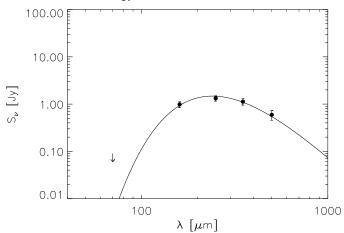


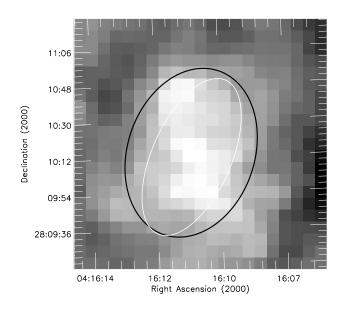


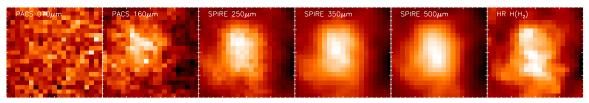


Source Number:192Source Name:HGBS\_J041610.7+281014RA,Dec (J2000):04:16:10.728:10:14

### Spectral Energy Distribution:

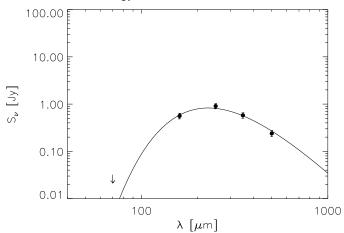


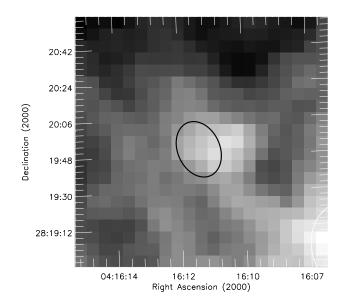


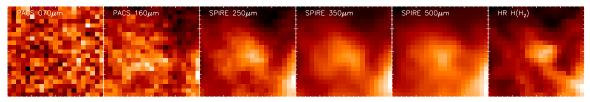


Source Number:193Source Name:HGBS\_J041611.3+281951RA,Dec (J2000):04:16:11.328:19:51

### Spectral Energy Distribution:

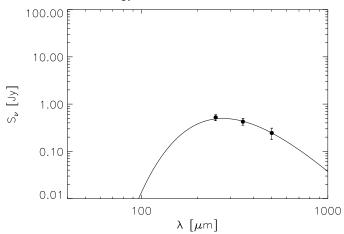


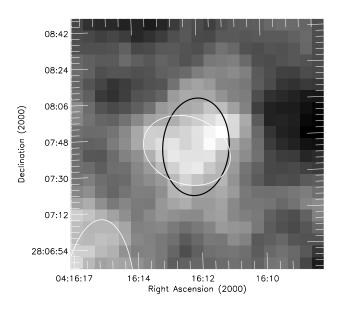


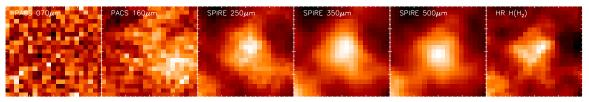


Source Number:194Source Name:HGBS\_J041612.1+280743RA,Dec (J2000):04:16:12.128:07:43

### Spectral Energy Distribution:

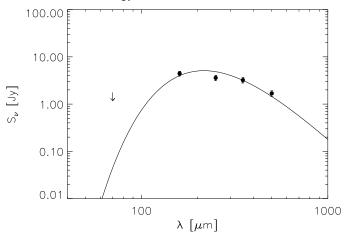


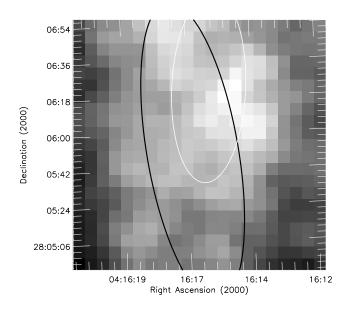


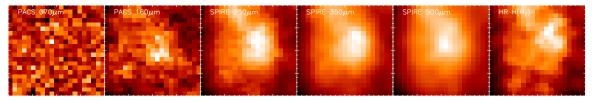


Source Number:195Source Name:HGBS\_J041616.6+280550RA,Dec (J2000):04:16:16.628:05:50

### Spectral Energy Distribution:

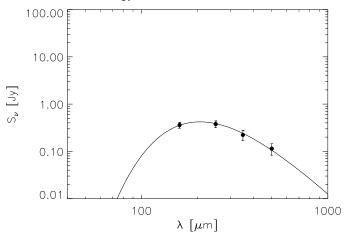


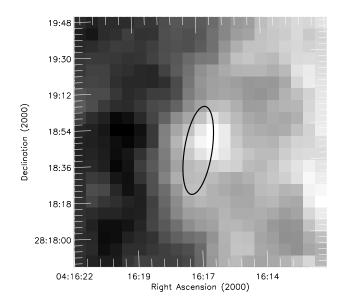


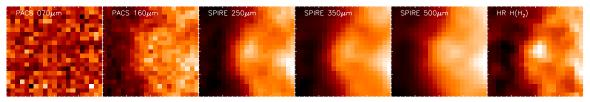


Source Number:196Source Name:HGBS\_J041616.9+281842RA,Dec (J2000):04:16:16.928:18:42

### Spectral Energy Distribution:

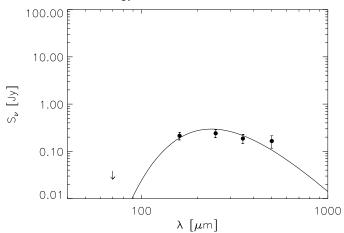


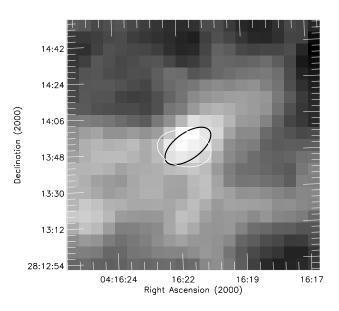


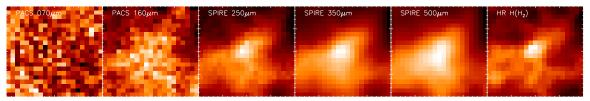


Source Number:197Source Name:HGBS\_J041621.3+281351RA,Dec (J2000):04:16:21.328:13:51

### Spectral Energy Distribution:





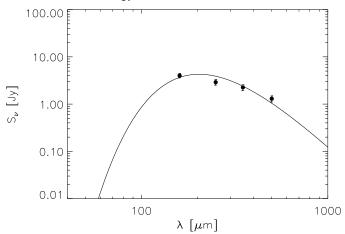


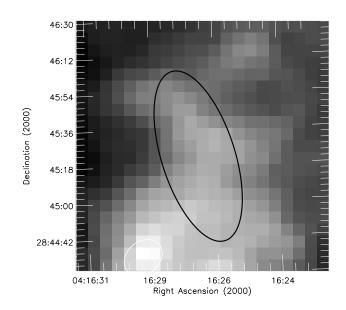
 Source Number:
 198

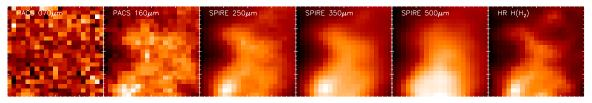
 Source Name:
 HGBS\_J041627.0+284522

 RA,Dec (J2000):
 04:16:27.0
 28:45:22

### Spectral Energy Distribution:

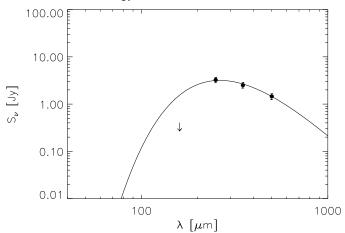


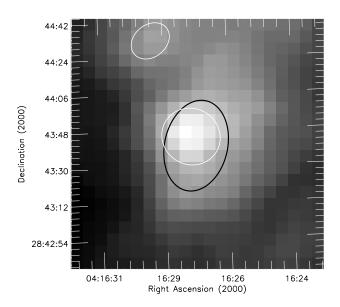


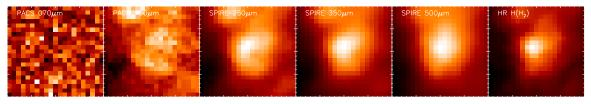


Source Number:199Source Name:HGBS\_J041627.6+284340RA,Dec (J2000):04:16:27.628:43:40

### Spectral Energy Distribution:

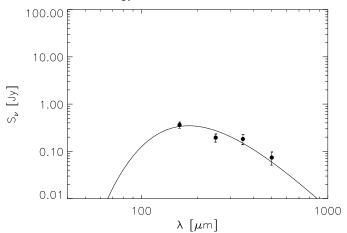


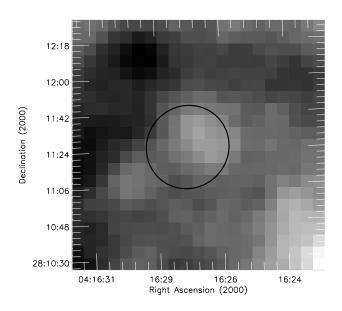


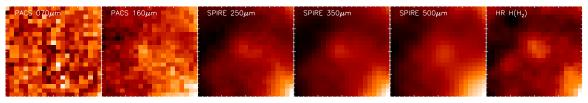


Source Number:200Source Name:HGBS\_J041627.7+281125RA,Dec (J2000):04:16:27.728:11:25

### Spectral Energy Distribution:

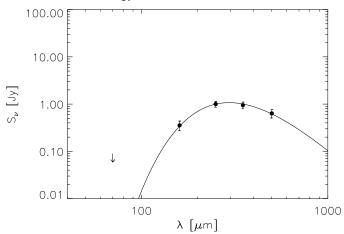


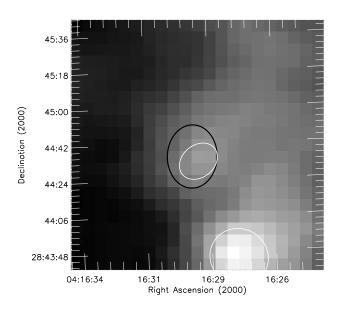


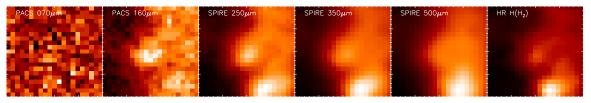


Source Number:201Source Name:HGBS\_J041629.5+284435RA,Dec (J2000):04:16:29.528:44:35

### Spectral Energy Distribution:

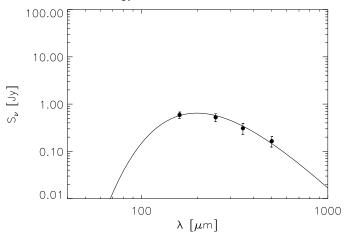


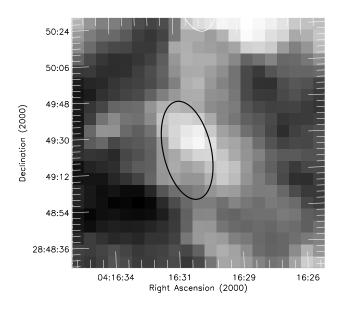


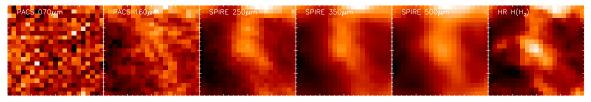


Source Number:202Source Name:HGBS\_J041630.8+284922RA,Dec (J2000):04:16:30.828:49:22

### Spectral Energy Distribution:

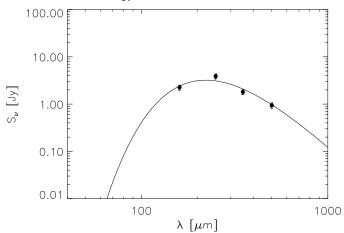


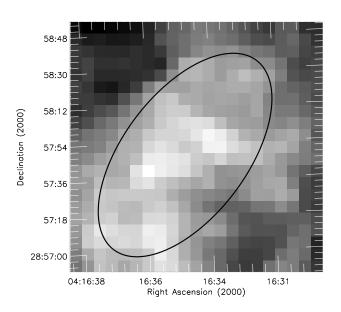


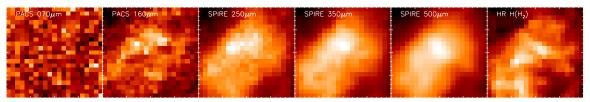


Source Number:203Source Name:HGBS\_J041634.6+285747RA,Dec (J2000):04:16:34.628:57:47

### Spectral Energy Distribution:

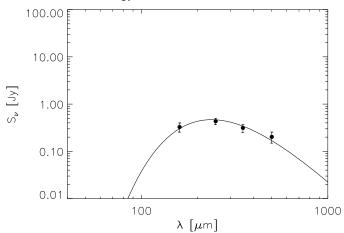


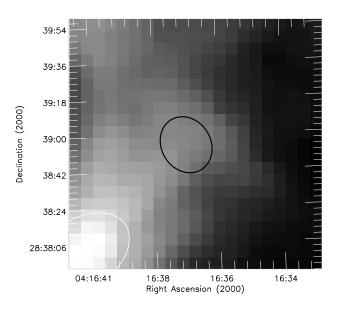


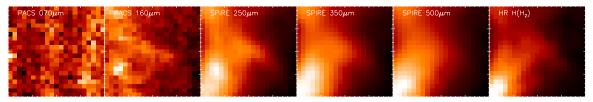


Source Number:204Source Name:HGBS\_J041637.2+283854RA,Dec (J2000):04:16:37.228:38:54

### Spectral Energy Distribution:

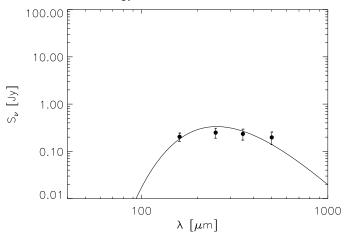


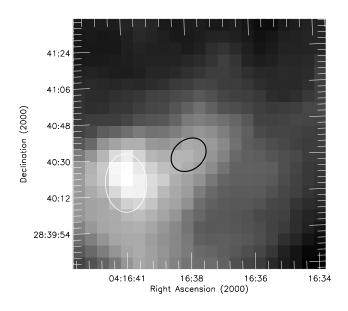


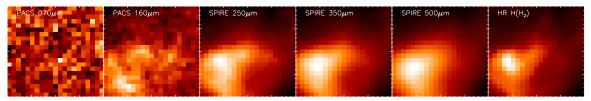


Source Number:205Source Name:HGBS\_J041638.4+284031RA,Dec (J2000):04:16:38.428:40:31

### Spectral Energy Distribution:

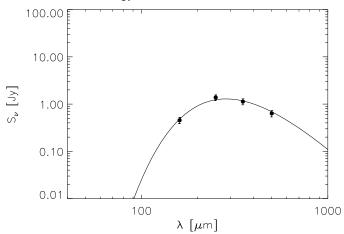


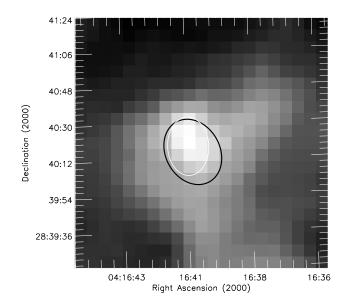


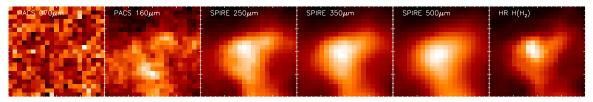


Source Number:206Source Name:HGBS\_J041640.6+284015RA,Dec (J2000):04:16:40.628:40:15

### Spectral Energy Distribution:





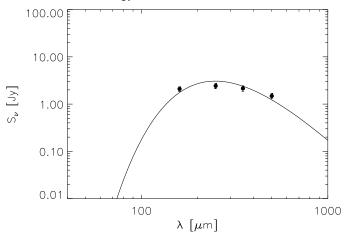


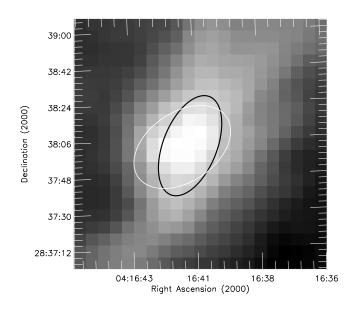
 Source Number:
 207

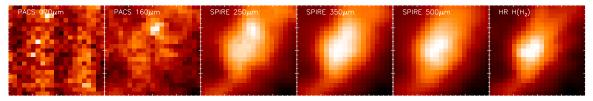
 Source Name:
 HGBS\_J041641.0+283802

 RA,Dec (J2000):
 04:16:41.0
 28:38:02

### Spectral Energy Distribution:

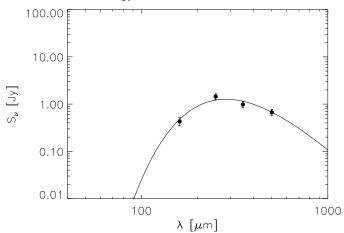


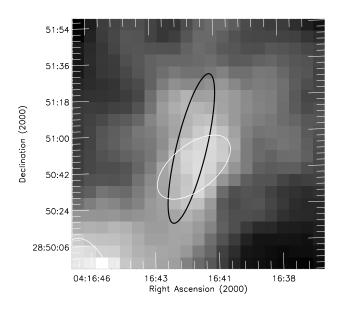


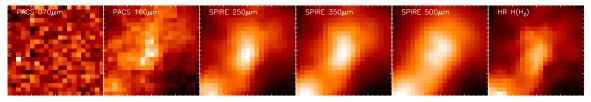


Source Number:208Source Name:HGBS\_J041641.7+285052RA,Dec (J2000):04:16:41.728:50:52

### Spectral Energy Distribution:

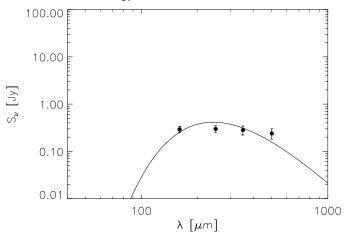


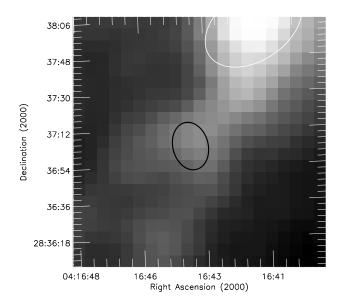


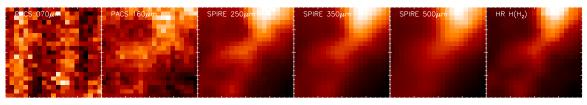


Source Number:209Source Name:HGBS\_J041643.8+283703RA,Dec (J2000):04:16:43.828:37:03

### Spectral Energy Distribution:

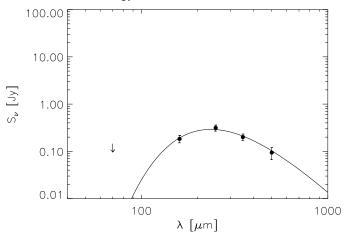


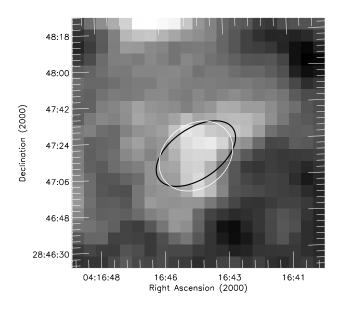





Source Number:210Source Name:HGBS\_J041644.3+284717RA,Dec (J2000):04:16:44.328:47:17

### Spectral Energy Distribution:

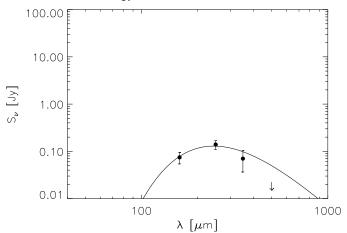


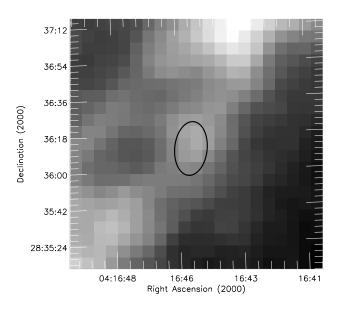


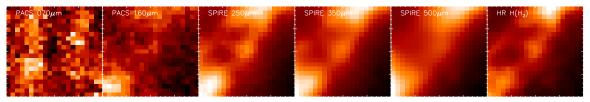


Source Number:211Source Name:HGBS\_J041645.1+283610RA,Dec (J2000):04:16:45.128:36:10

### Spectral Energy Distribution:





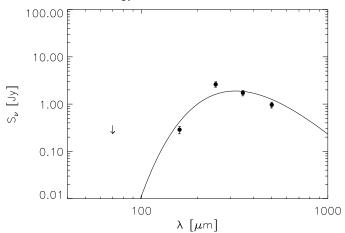


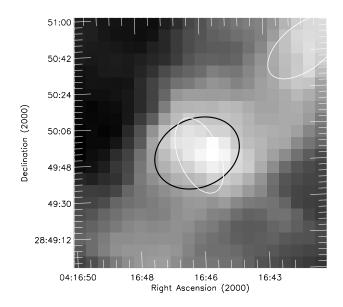
 Source Number:
 212

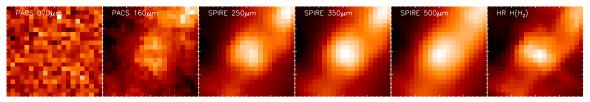
 Source Name:
 HGBS\_J041645.8+284952

 RA,Dec (J2000):
 04:16:45.8
 28:49:52

### Spectral Energy Distribution:





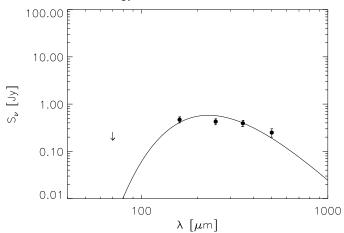


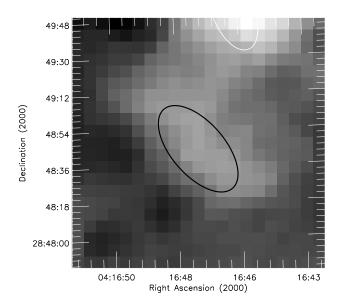
 Source Number:
 213


 Source Name:
 HGBS\_J041647.2+284844

 RA,Dec (J2000):
 04:16:47.2
 28:48:44

### Spectral Energy Distribution:

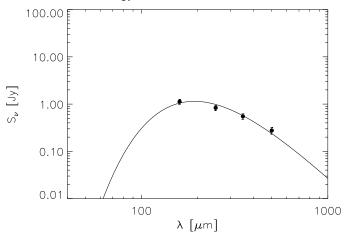


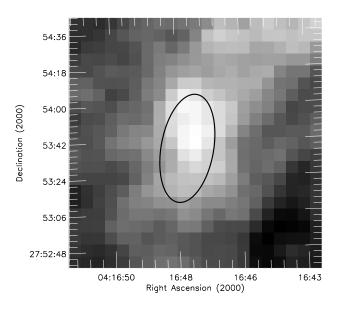


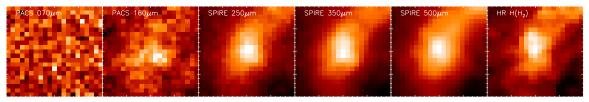


Source Number:214Source Name:HGBS\_J041647.6+275338RA,Dec (J2000):04:16:47.627:53:38

### Spectral Energy Distribution:

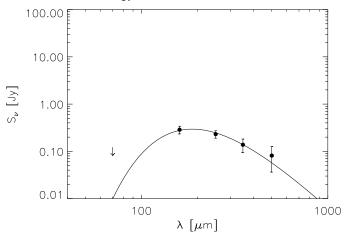


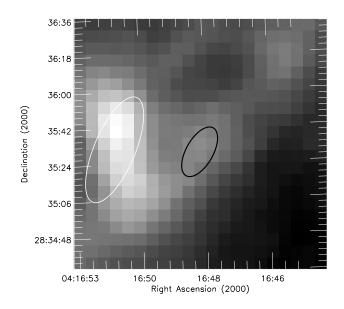


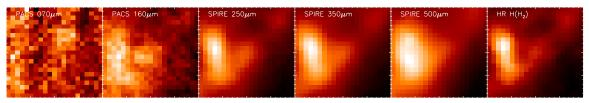


Source Number:215Source Name:HGBS\_J041648.2+283529RA,Dec (J2000):04:16:48.228:35:29

### Spectral Energy Distribution:

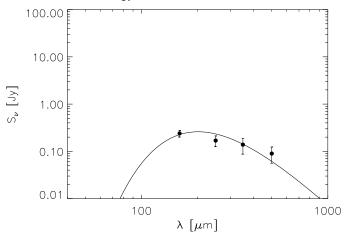


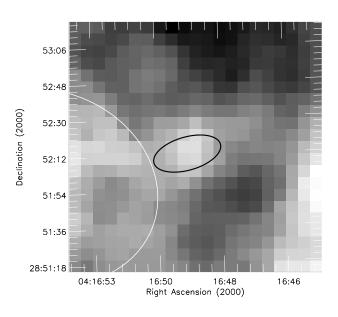


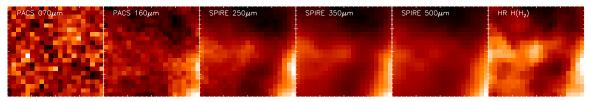


Source Number:216Source Name:HGBS\_J041649.3+285212RA,Dec (J2000):04:16:49.328:52:12

### Spectral Energy Distribution:





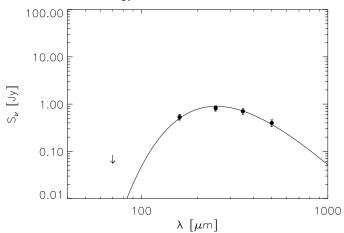


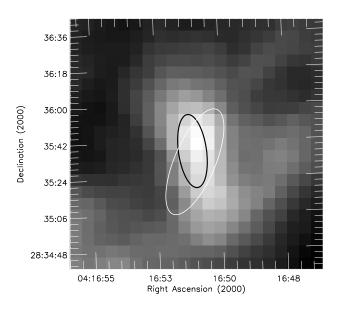
 Source Number:
 217

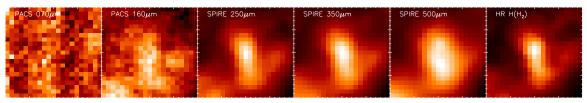
 Source Name:
 HGBS\_J041651.5+283537

 RA,Dec (J2000):
 04:16:51.5
 28:35:37

## Spectral Energy Distribution:

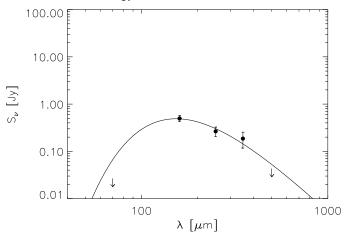


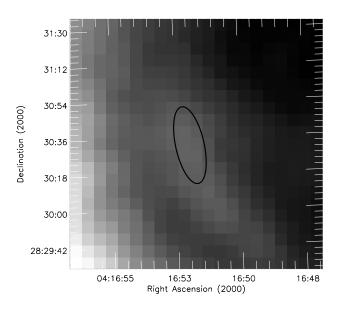


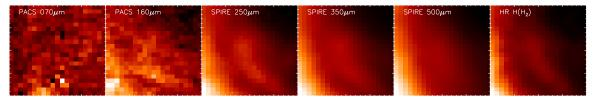


Source Number:218Source Name:HGBS\_J041652.3+283032RA,Dec (J2000):04:16:52.328:30:32

### Spectral Energy Distribution:





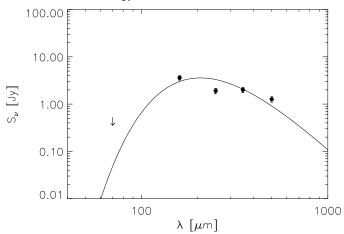


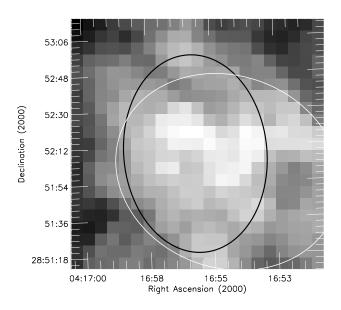
 Source Number:
 219

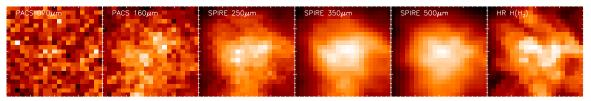
 Source Name:
 HGBS\_J041655.8+285208

 RA,Dec (J2000):
 04:16:55.8
 28:52:08

### Spectral Energy Distribution:

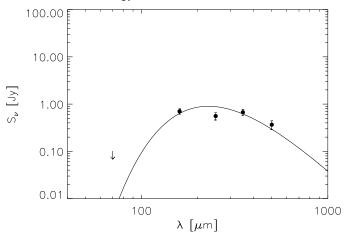


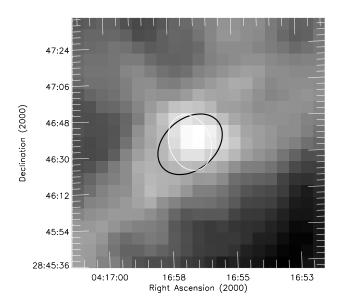


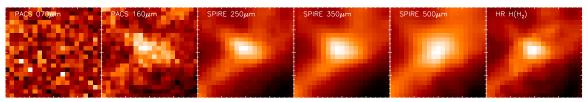


Source Number:220Source Name:HGBS\_J041656.9+284635RA,Dec (J2000):04:16:56.928:46:35

## Spectral Energy Distribution:

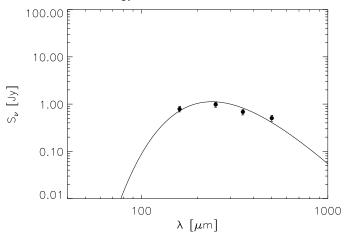


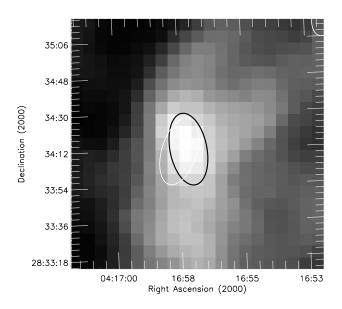


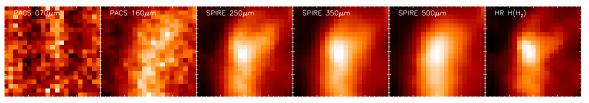


Source Number:221Source Name:HGBS\_J041657.3+283412RA,Dec (J2000):04:16:57.328:34:12

### Spectral Energy Distribution:

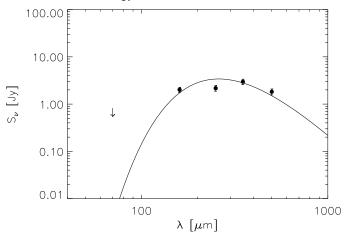


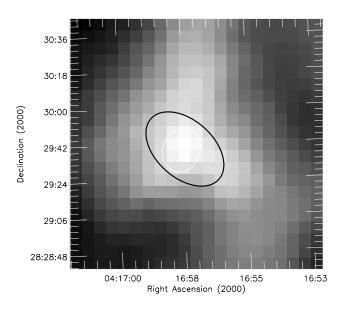


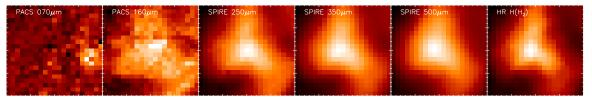


Source Number:222Source Name:HGBS\_J041657.5+282939RA,Dec (J2000):04:16:57.528:29:39

## Spectral Energy Distribution:

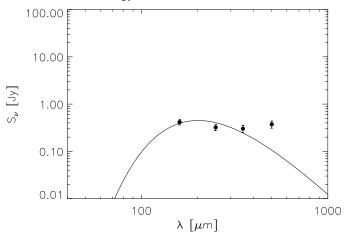


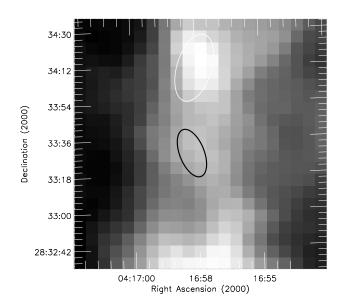





Source Number:223Source Name:HGBS\_J041657.8+283328RA,Dec (J2000):04:16:57.828:33:28

### Spectral Energy Distribution:

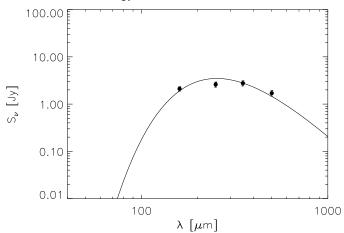


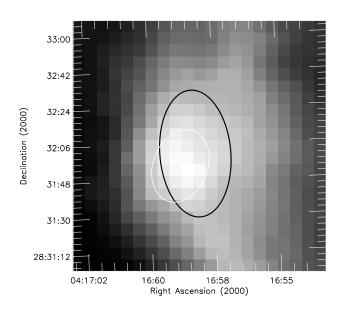


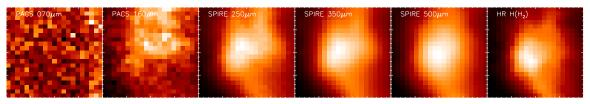


Source Number:224Source Name:HGBS\_J041658.3+283200RA,Dec (J2000):04:16:58.328:32:00

## Spectral Energy Distribution:

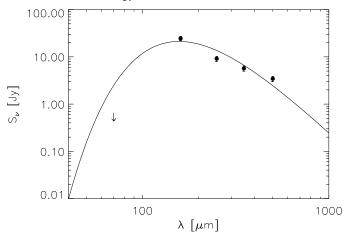


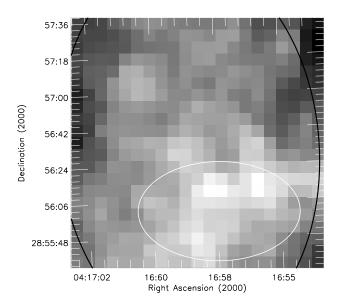


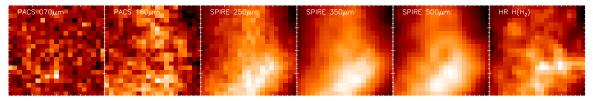


Source Number:225Source Name:HGBS\_J041658.6+285632RA,Dec (J2000):04:16:58.628:56:32

## Spectral Energy Distribution:

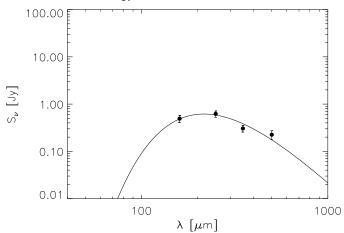


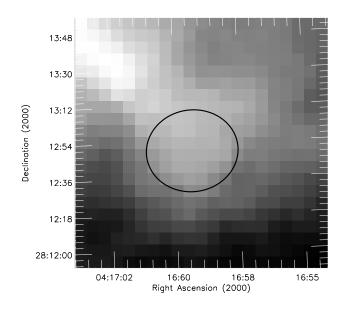


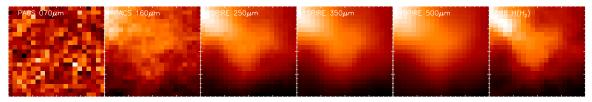


Source Number:226Source Name:HGBS\_J041659.4+281249RA,Dec (J2000):04:16:59.428:12:49

### Spectral Energy Distribution:

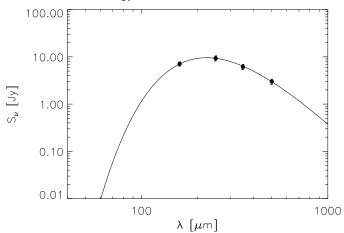


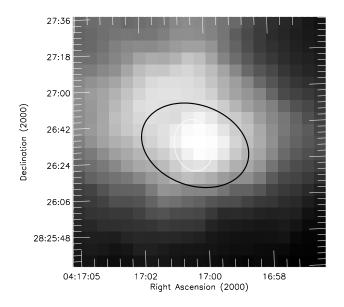


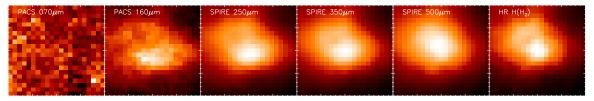


Source Number:	227
Source Name:	HGBS_J041700.4+282631
RA,Dec (J2000):	04:17:00.4 28:26:31

# Spectral Energy Distribution:

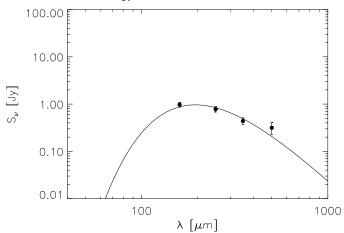


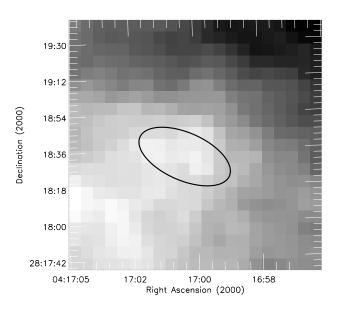


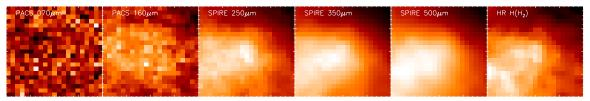


Source Number:228Source Name:HGBS\_J041700.4+281832RA,Dec (J2000):04:17:00.428:18:32

### Spectral Energy Distribution:

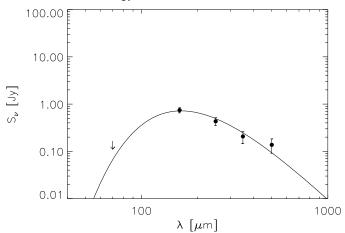


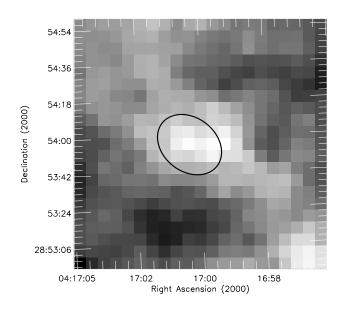


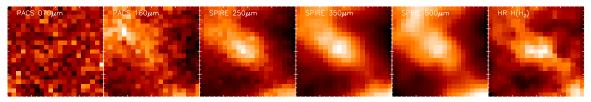


Source Number:229Source Name:HGBS\_J041700.4+285355RA,Dec (J2000):04:17:00.428:53:55

### Spectral Energy Distribution:

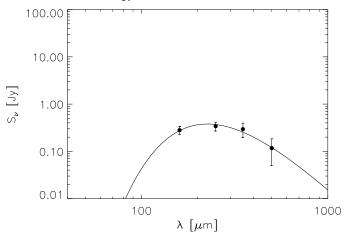


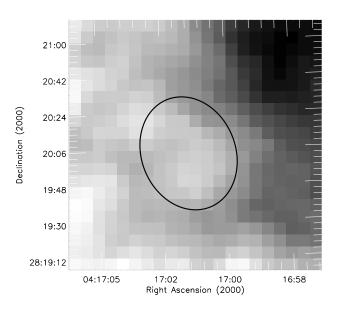


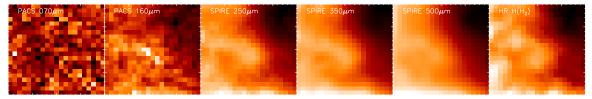


Source Number:230Source Name:HGBS\_J041701.4+282003RA,Dec (J2000):04:17:01.428:20:03

## Spectral Energy Distribution:





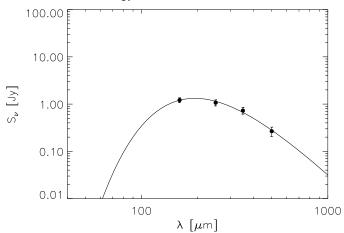


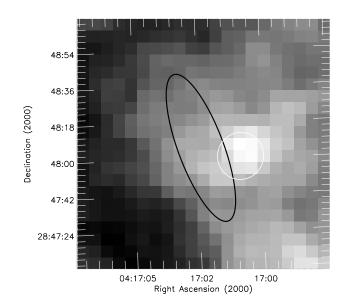
 Source Number:
 231

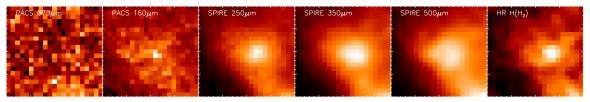
 Source Name:
 HGBS\_J041702.3+284805

 RA,Dec (J2000):
 04:17:02.3
 28:48:05

### Spectral Energy Distribution:

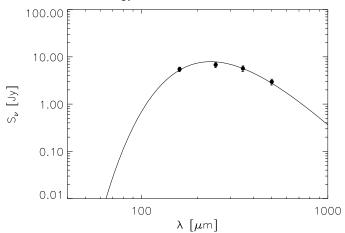


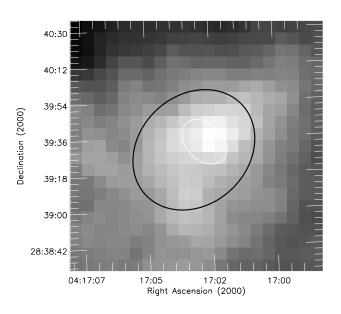


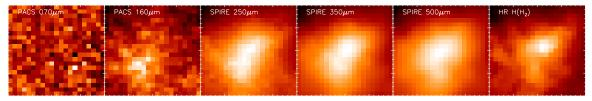


Source Number:232Source Name:HGBS\_J041703.1+283929RA,Dec (J2000):04:17:03.128:39:29

## Spectral Energy Distribution:





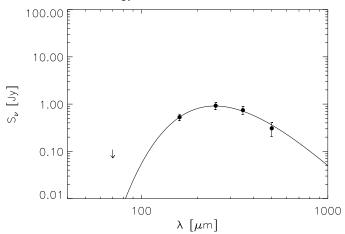


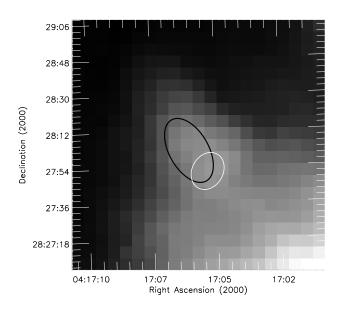
 Source Number:
 233

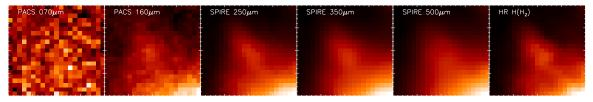
 Source Name:
 HGBS\_J041705.8+282802

 RA,Dec (J2000):
 04:17:05.8
 28:28:02

### Spectral Energy Distribution:

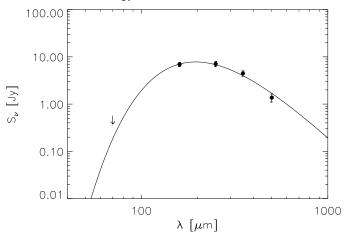


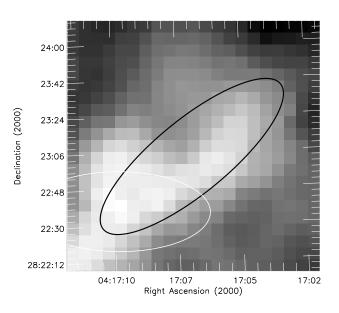


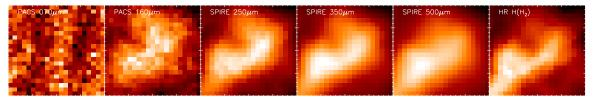


Source Number:234Source Name:HGBS\_J041706.7+282303RA,Dec (J2000):04:17:06.728:23:03

## Spectral Energy Distribution:





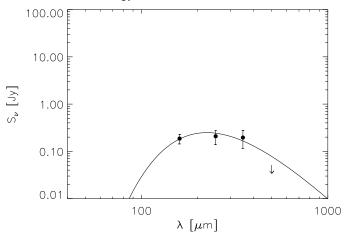


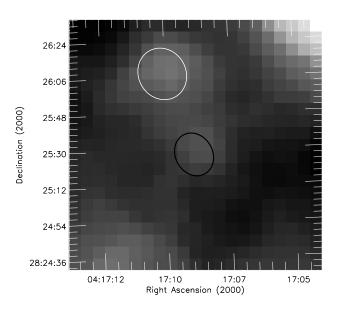
 Source Number:
 235

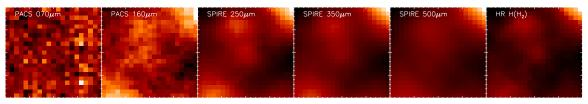
 Source Name:
 HGBS\_J041708.6+282527

 RA,Dec (J2000):
 04:17:08.6
 28:25:27

### Spectral Energy Distribution:

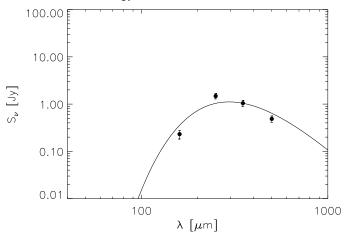


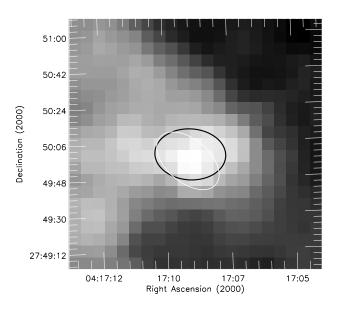


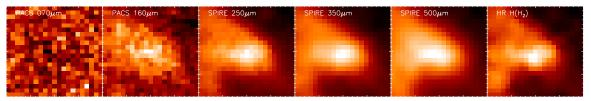


Source Number:236Source Name:HGBS\_J041708.7+275000RA,Dec (J2000):04:17:08.727:50:00

### Spectral Energy Distribution:

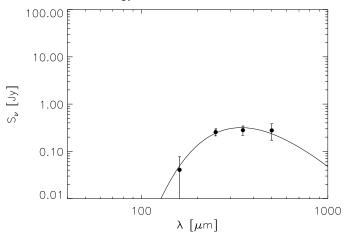


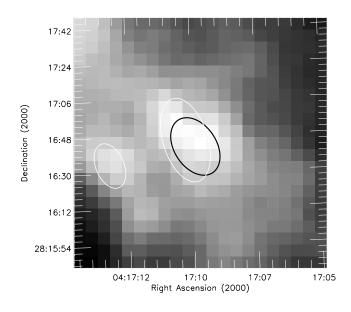


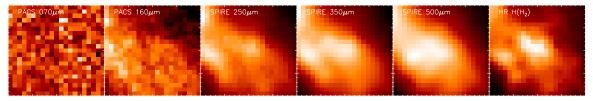


Source Number:237Source Name:HGBS\_J041709.5+281642RA,Dec (J2000):04:17:09.528:16:42

## Spectral Energy Distribution:

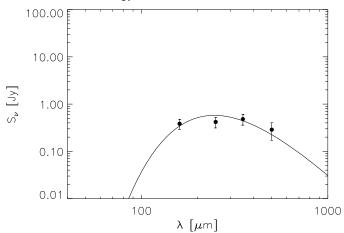


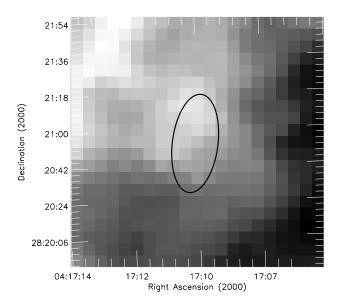


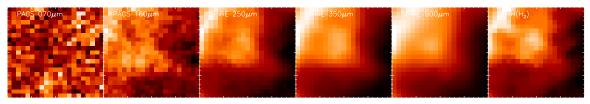


Source Number:238Source Name:HGBS\_J041709.7+282052RA,Dec (J2000):04:17:09.728:20:52

### Spectral Energy Distribution:

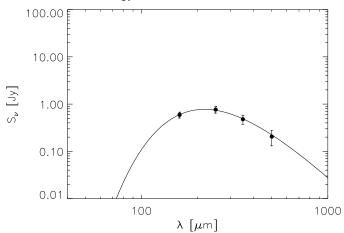


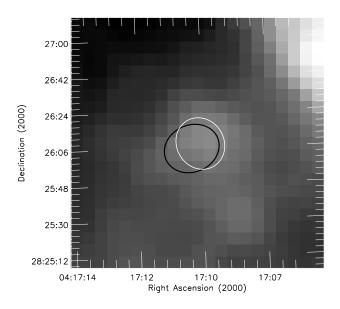


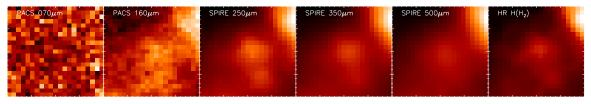


Source Number:239Source Name:HGBS\_J041710.0+282605RA,Dec (J2000):04:17:10.028:26:05

### Spectral Energy Distribution:

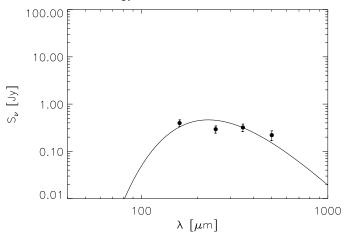


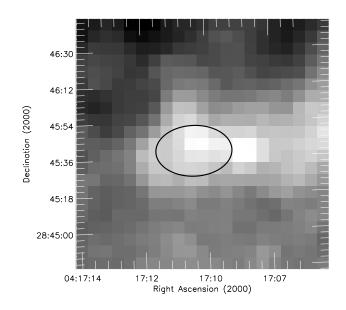


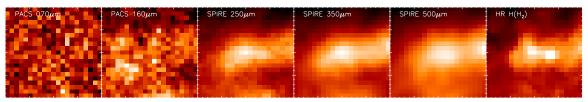


Source Number:240Source Name:HGBS\_J041710.1+284539RA,Dec (J2000):04:17:10.128:45:39

## Spectral Energy Distribution:





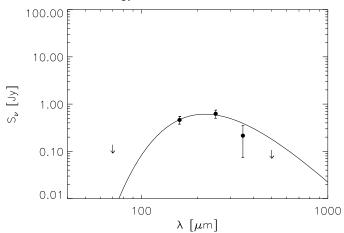


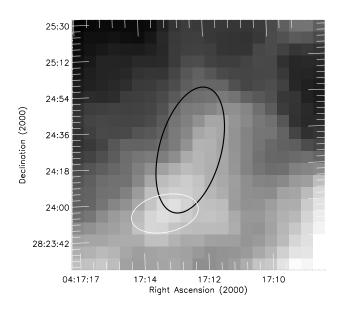
 Source Number:
 241

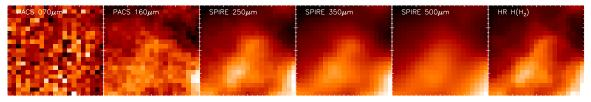
 Source Name:
 HGBS\_J041712.6+282426

 RA,Dec (J2000):
 04:17:12.6
 28:24:26

## Spectral Energy Distribution:

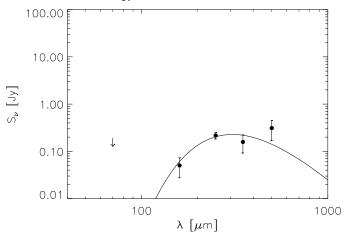


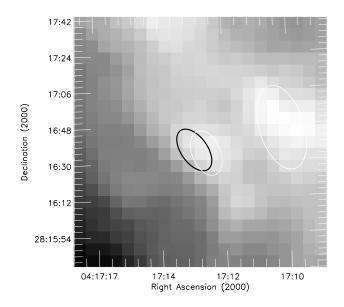


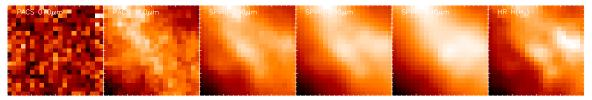


Source Number:242Source Name:HGBS\_J041713.1+281636RA,Dec (J2000):04:17:13.128:16:36

## Spectral Energy Distribution:





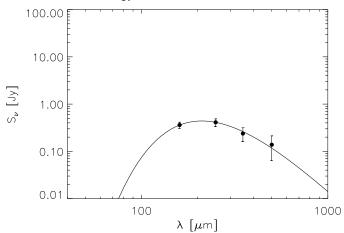


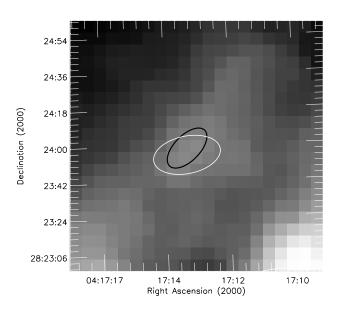
 Source Number:
 243

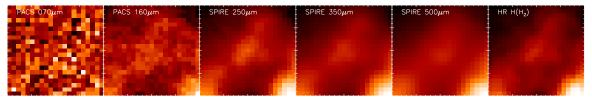
 Source Name:
 HGBS\_J041713.6+282358

 RA,Dec (J2000):
 04:17:13.6
 28:23:58

### Spectral Energy Distribution:

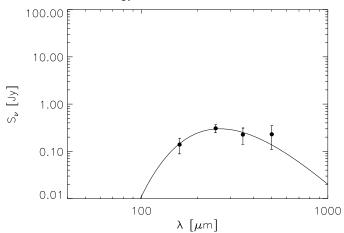


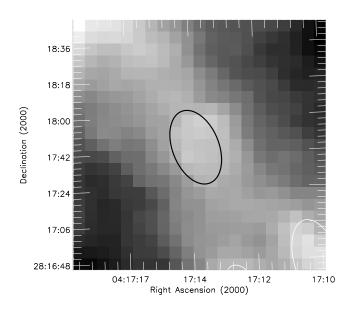


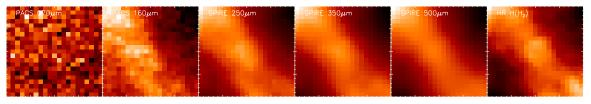


Source Number:244Source Name:HGBS\_J041714.2+281744RA,Dec (J2000):04:17:14.228:17:44

## Spectral Energy Distribution:





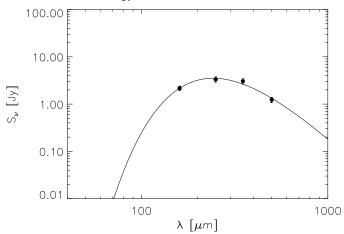


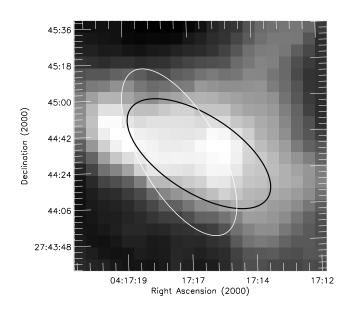
 Source Number:
 245

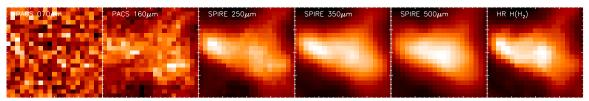
 Source Name:
 HGBS\_J041716.5+274432

 RA,Dec (J2000):
 04:17:16.5
 27:44:32

## Spectral Energy Distribution:

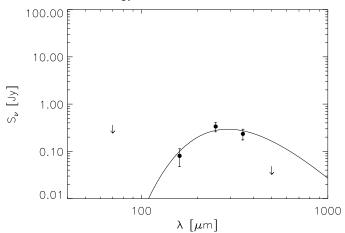


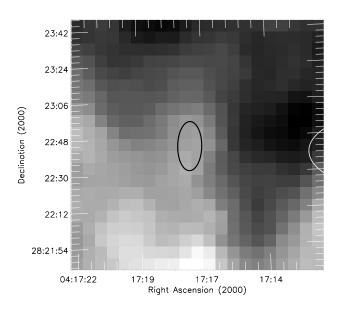


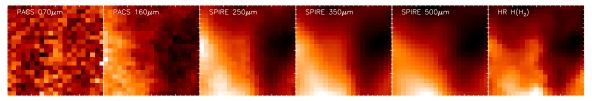


Source Number:246Source Name:HGBS\_J041717.3+282243RA,Dec (J2000):04:17:17.328:22:43

### Spectral Energy Distribution:

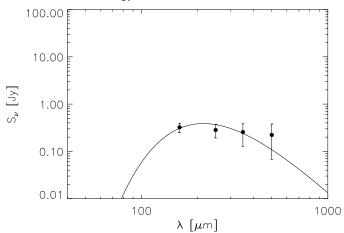


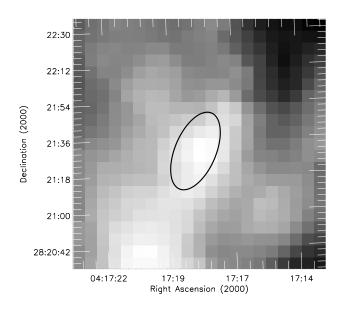


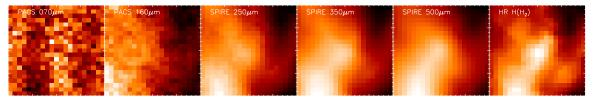


Source Number:247Source Name:HGBS\_J041718.2+282129RA,Dec (J2000):04:17:18.228:21:29

## Spectral Energy Distribution:





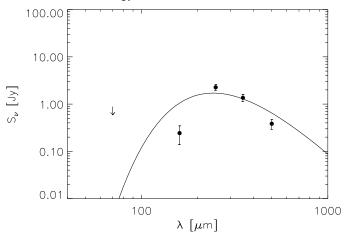


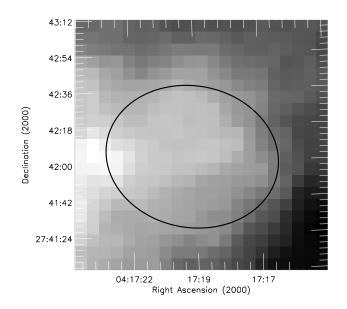
 Source Number:
 248

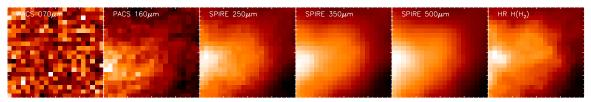
 Source Name:
 HGBS\_J041719.3+274202

 RA,Dec (J2000):
 04:17:19.3
 27:42:02

## Spectral Energy Distribution:

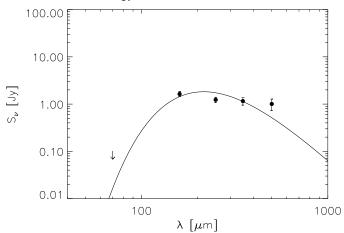


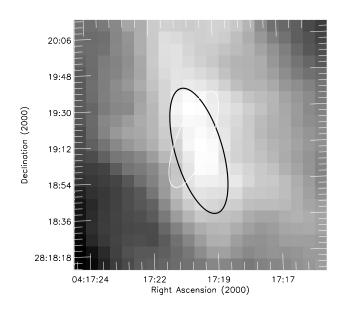


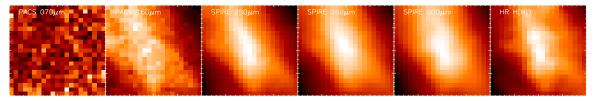


Source Number:249Source Name:HGBS\_J041719.8+281908RA,Dec (J2000):04:17:19.828:19:08

## Spectral Energy Distribution:

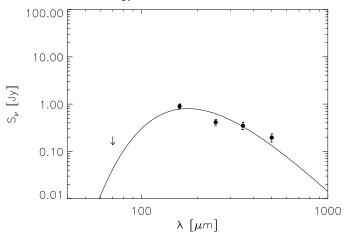


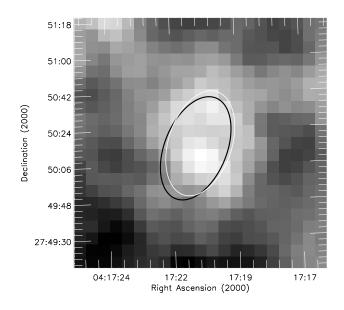


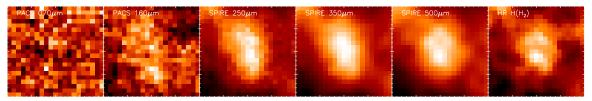


Source Number:250Source Name:HGBS\_J041720.7+275014RA,Dec (J2000):04:17:20.727:50:14

### Spectral Energy Distribution:

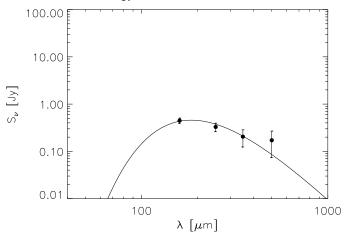


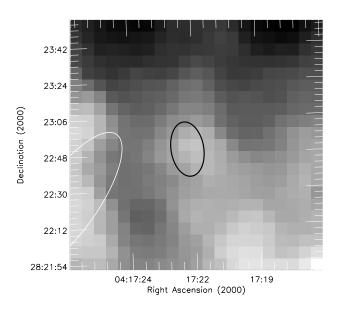


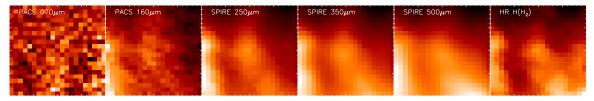


Source Number:251Source Name:HGBS\_J041721.8+282250RA,Dec (J2000):04:17:21.828:22:50

### Spectral Energy Distribution:





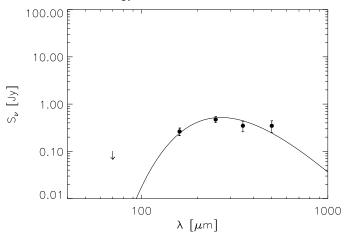


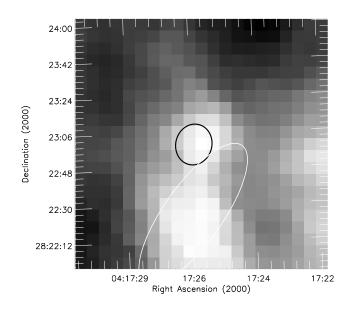
 Source Number:
 252

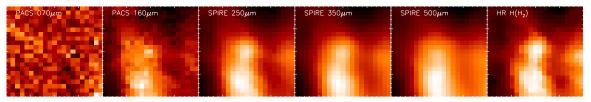
 Source Name:
 HGBS\_J041726.3+282300

 RA,Dec (J2000):
 04:17:26.3
 28:23:00

#### Spectral Energy Distribution:

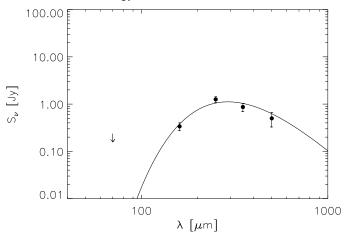


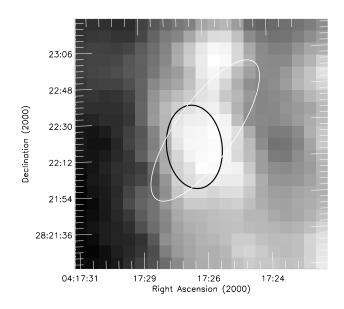


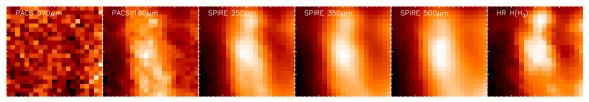


Source Number:253Source Name:HGBS\_J041726.8+282217RA,Dec (J2000):04:17:26.828:22:17

### Spectral Energy Distribution:

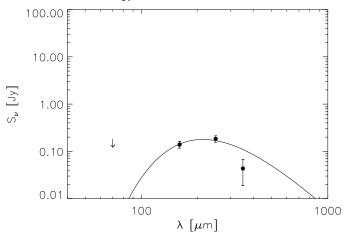


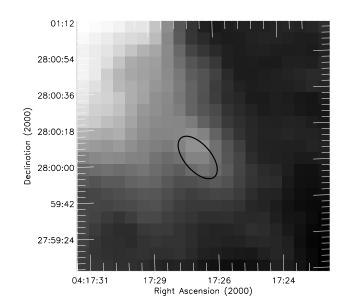


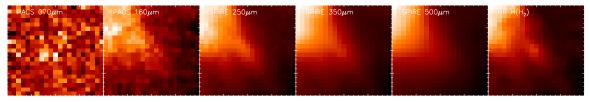


Source Number:254Source Name:HGBS\_J041727.1+280002RA,Dec (J2000):04:17:27.128:00:02

### Spectral Energy Distribution:





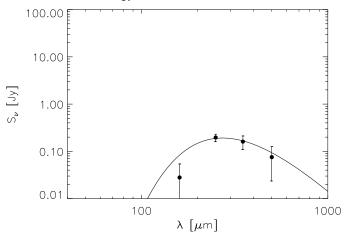


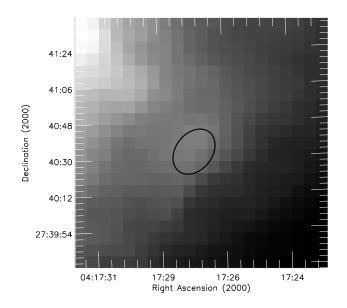
 Source Number:
 255

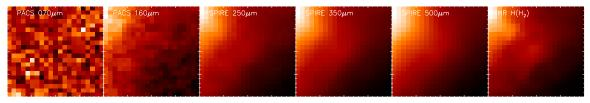
 Source Name:
 HGBS\_J041727.5+274032

 RA,Dec (J2000):
 04:17:27.5
 27:40:32

### Spectral Energy Distribution:

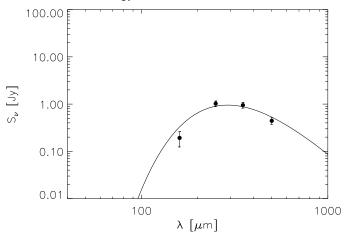


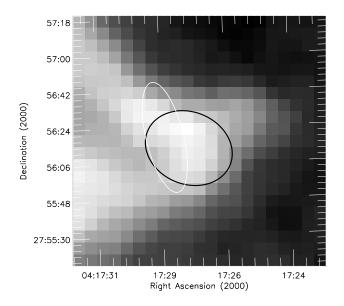


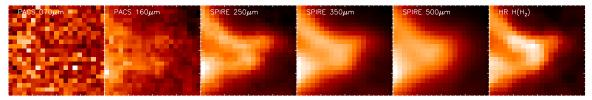


Source Number:256Source Name:HGBS\_J041727.8+275613RA,Dec (J2000):04:17:27.8Q7:56:13

#### Spectral Energy Distribution:

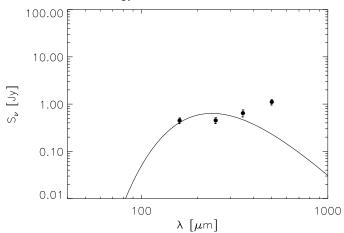


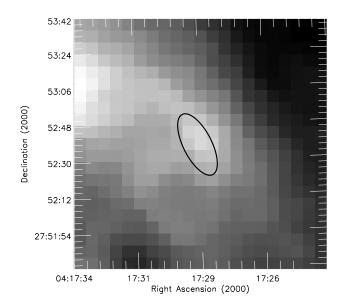


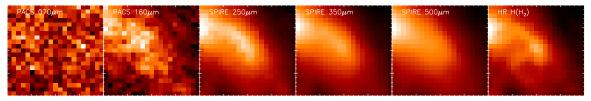


Source Number:257Source Name:HGBS\_J041728.9+275237RA,Dec (J2000):04:17:28.927:52:37

#### Spectral Energy Distribution:

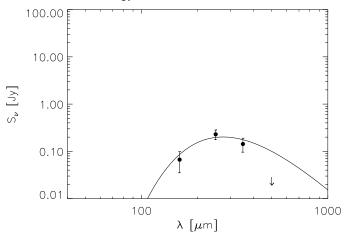


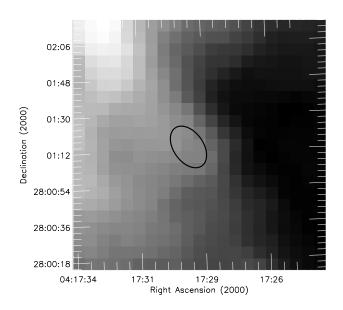


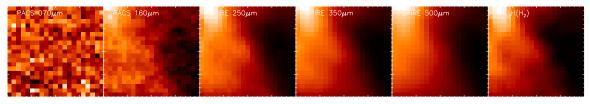


Source Number:258Source Name:HGBS\_J041729.4+280114RA,Dec (J2000):04:17:29.428:01:14

#### Spectral Energy Distribution:

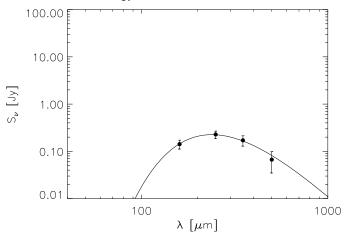


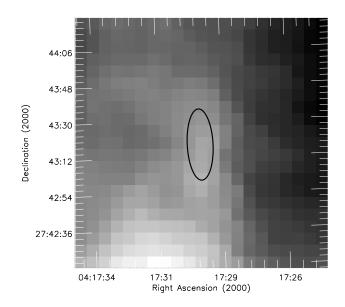


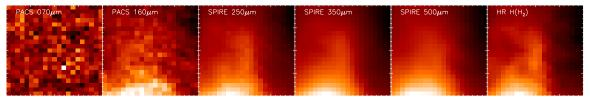


Source Number:259Source Name:HGBS\_J041729.6+274318RA,Dec (J2000):04:17:29.627:43:18

#### Spectral Energy Distribution:

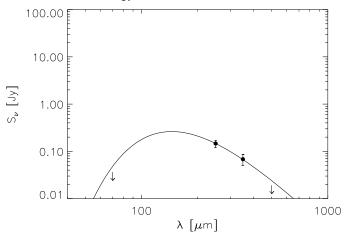


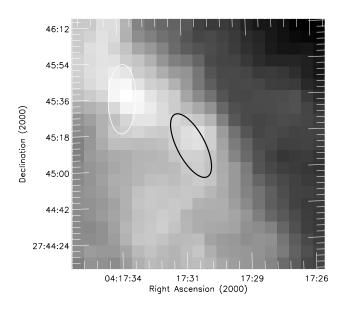


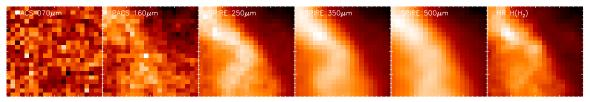


Source Number:260Source Name:HGBS\_J041730.9+274511RA,Dec (J2000):04:17:30.927:45:11

### Spectral Energy Distribution:

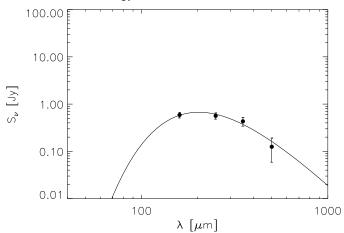


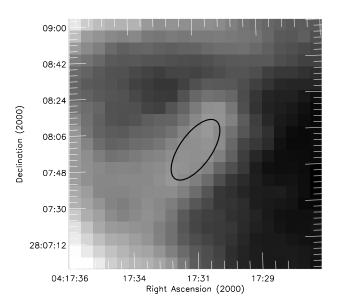





Source Number:261Source Name:HGBS\_J041731.2+280757RA,Dec (J2000):04:17:31.228:07:57

### Spectral Energy Distribution:

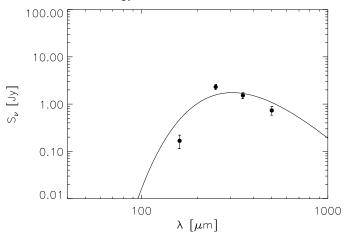


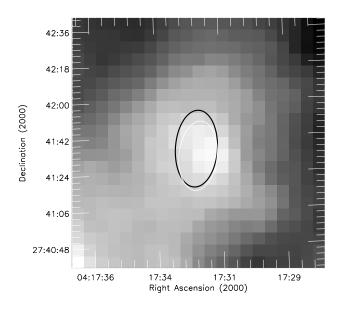


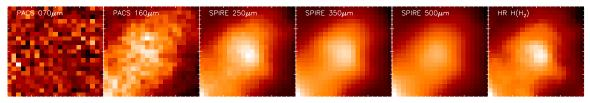


Source Number:262Source Name:HGBS\_J041732.1+274136RA,Dec (J2000):04:17:32.127:41:36

#### Spectral Energy Distribution:

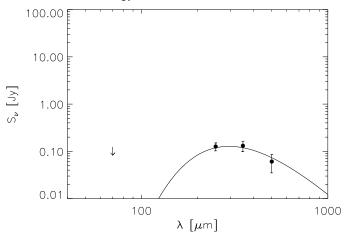


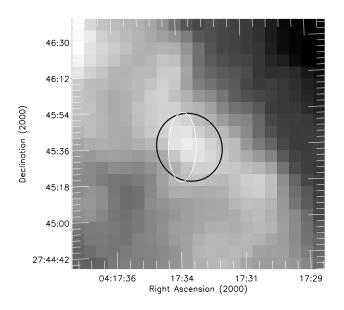


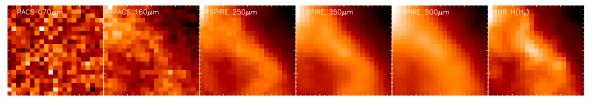


Source Number:263Source Name:HGBS\_J041733.2+274535RA,Dec (J2000):04:17:33.227:45:35

### Spectral Energy Distribution:

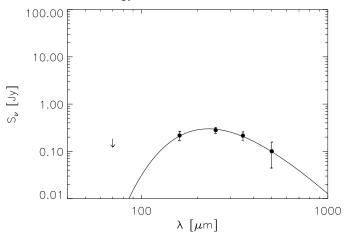


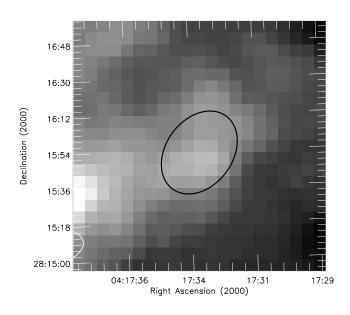


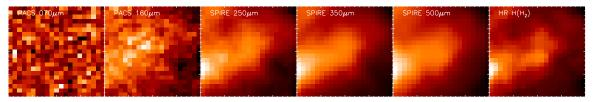


Source Number:264Source Name:HGBS\_J041733.3+281552RA,Dec (J2000):04:17:33.328:15:52

#### Spectral Energy Distribution:

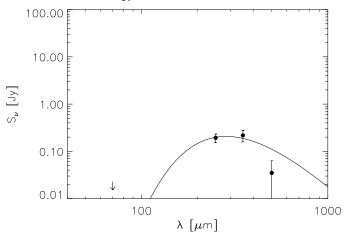


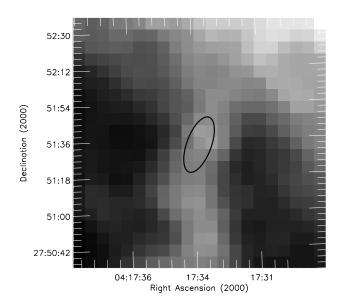





Source Number:265Source Name:HGBS\_J041733.4+275133RA,Dec (J2000):04:17:33.427:51:33

#### Spectral Energy Distribution:

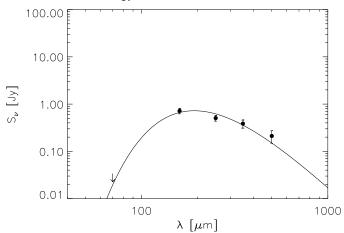


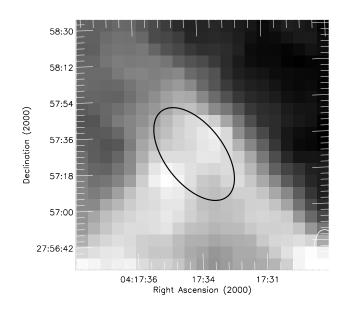


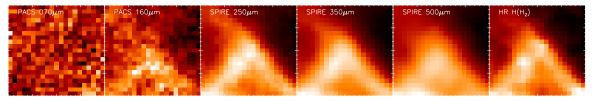


Source Number:266Source Name:HGBS\_J041733.8+275726RA,Dec (J2000):04:17:33.827:57:26

#### Spectral Energy Distribution:

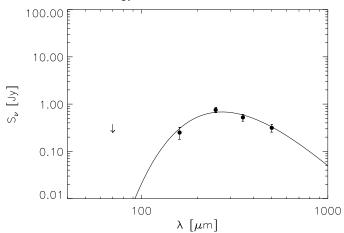


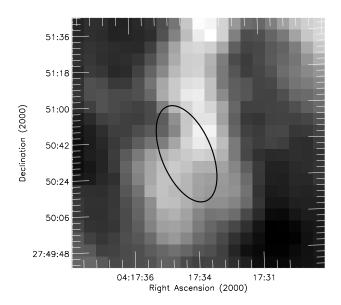





Source Number:267Source Name:HGBS\_J041734.0+275035RA,Dec (J2000):04:17:34.027:50:35

### Spectral Energy Distribution:

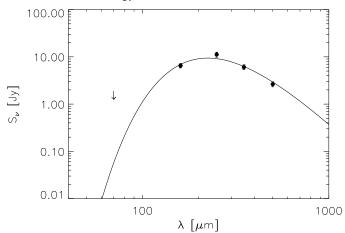


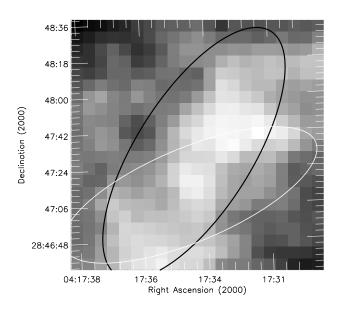


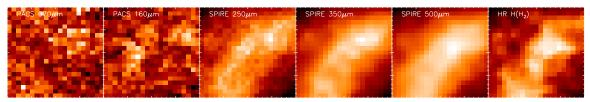


Source Number:268Source Name:HGBS\_J041734.1+284731RA,Dec (J2000):04:17:34.128:47:31

### Spectral Energy Distribution:





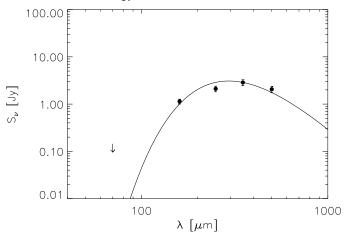


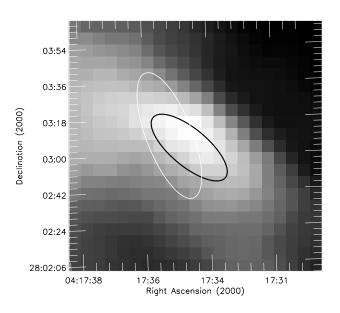
 Source Number:
 269

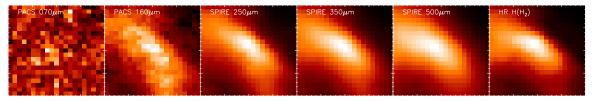
 Source Name:
 HGBS\_J041734.3+280303

 RA,Dec (J2000):
 04:17:34.3
 28:03:03

#### Spectral Energy Distribution:

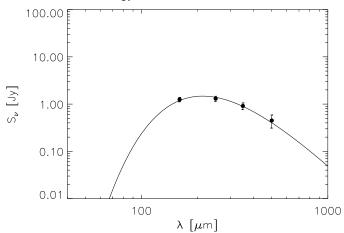


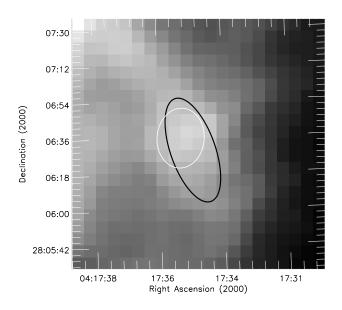


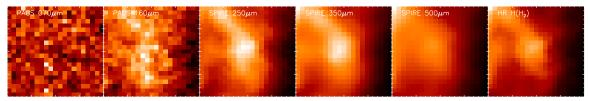


Source Number:270Source Name:HGBS\_J041734.7+280629RA,Dec (J2000):04:17:34.728:06:29

### Spectral Energy Distribution:

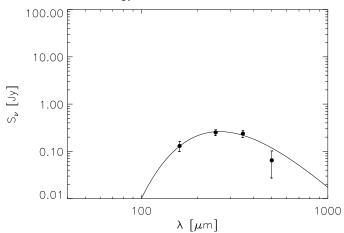


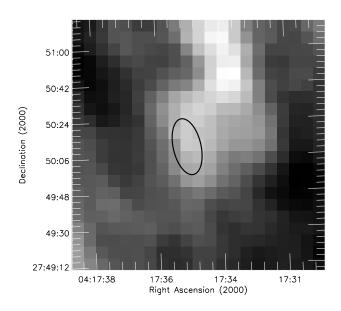





Source Number:271Source Name:HGBS\_J041734.9+275010RA,Dec (J2000):04:17:34.927:50:10

### Spectral Energy Distribution:

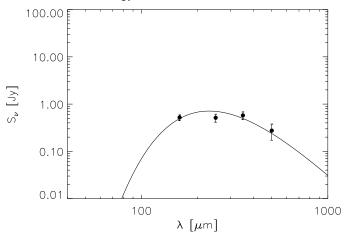


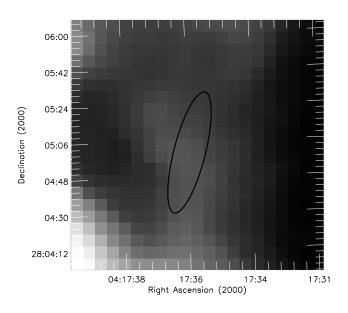


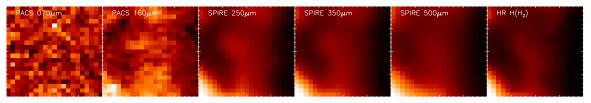


Source	Number:	272	
Source	Name:	HGBS_J0417	35.9+280500
RA,Dec	(J2000):	04:17:35.9	28:05:00

# Spectral Energy Distribution:

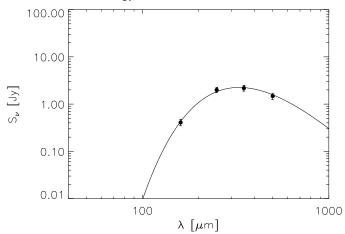


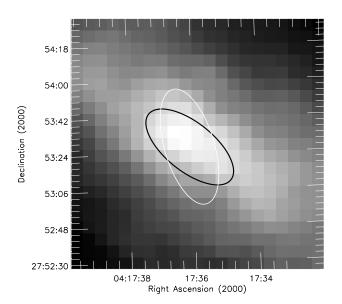


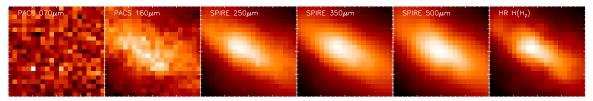


Source	Number:	273	
Source	Name:	HGBS_J0417	36.1+275327
RA,Dec	(J2000):	04:17:36.1	27:53:27

# Spectral Energy Distribution:

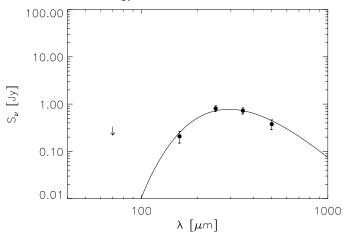


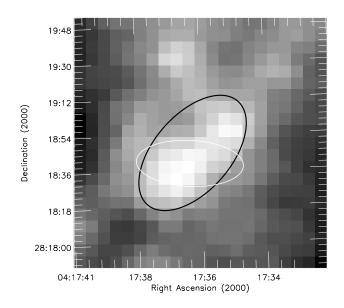


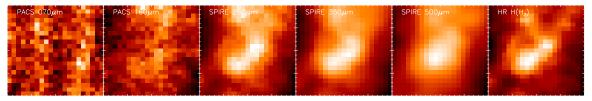


Source Number:274Source Name:HGBS\_J041736.3+281844RA,Dec (J2000):04:17:36.328:18:44

### Spectral Energy Distribution:

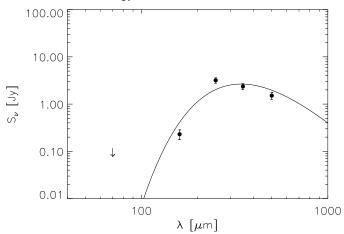


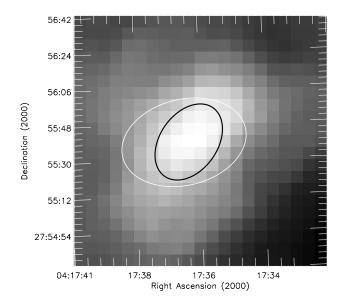


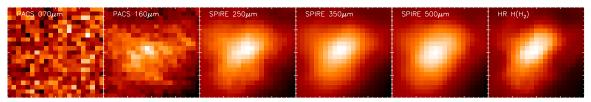


Source Number:275Source Name:HGBS\_J041736.4+275539RA,Dec (J2000):04:17:36.427:55:39

#### Spectral Energy Distribution:





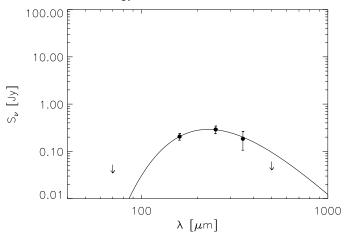


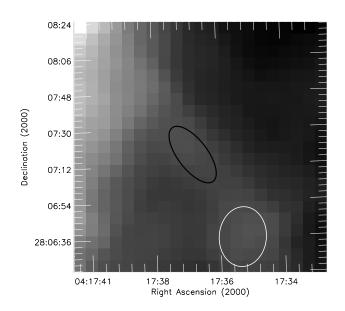
 Source Number:
 276

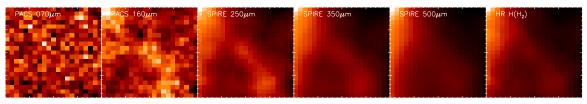
 Source Name:
 HGBS\_J041737.0+280717

 RA,Dec (J2000):
 04:17:37.0
 28:07:17

#### Spectral Energy Distribution:





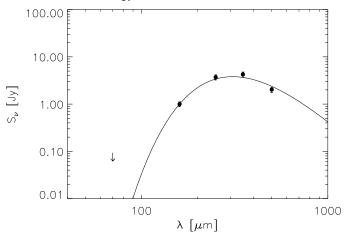


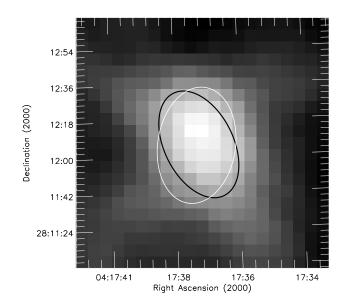
 Source Number:
 277

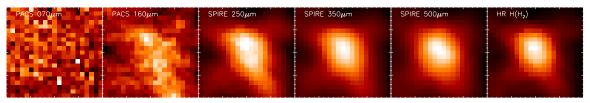
 Source Name:
 HGBS\_J041737.5+281205

 RA,Dec (J2000):
 04:17:37.5
 28:12:05

### Spectral Energy Distribution:

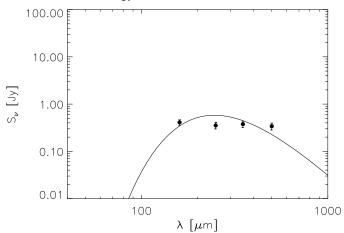


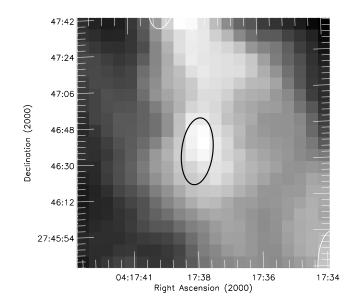


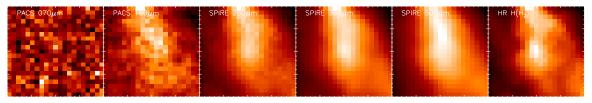


Source Number:278Source Name:HGBS\_J041738.3+274635RA,Dec (J2000):04:17:38.327:46:35

#### Spectral Energy Distribution:

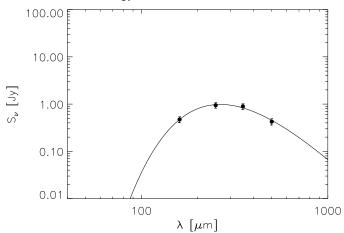


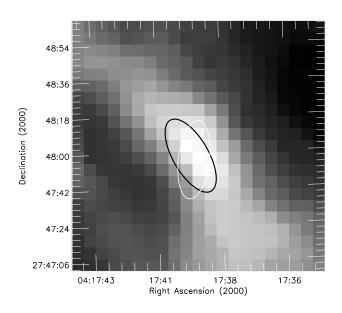


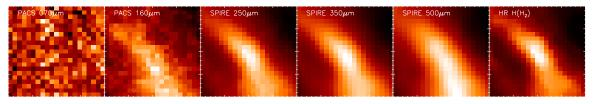


Source Number:279Source Name:HGBS\_J041739.6+274758RA,Dec (J2000):04:17:39.627:47:58

### Spectral Energy Distribution:





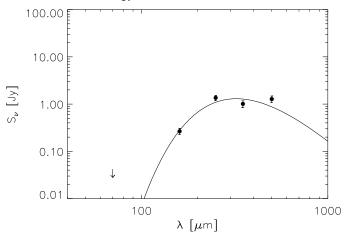


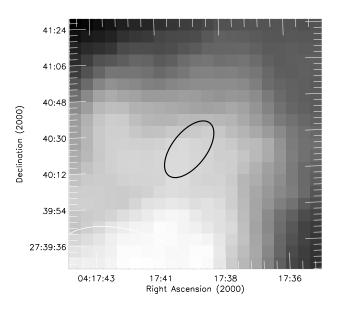
 Source Number:
 280

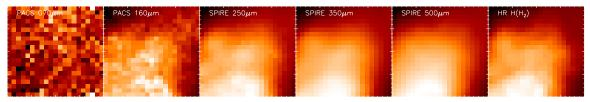
 Source Name:
 HGBS\_J041739.6+274022

 RA,Dec (J2000):
 04:17:39.6
 27:40:22

### Spectral Energy Distribution:

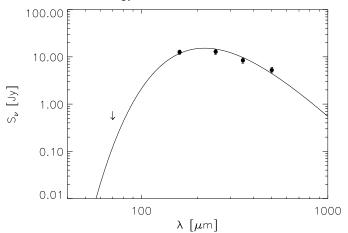


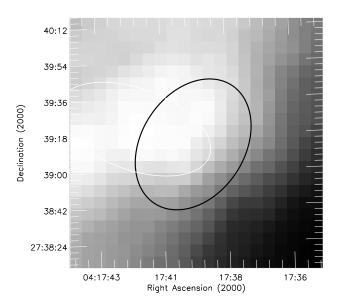





Source Number:281Source Name:HGBS\_J041739.7+273913RA,Dec (J2000):04:17:39.727:39:13

### Spectral Energy Distribution:

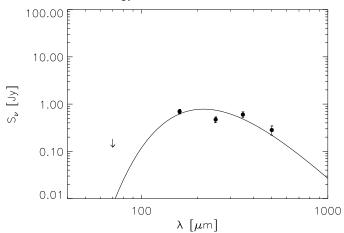


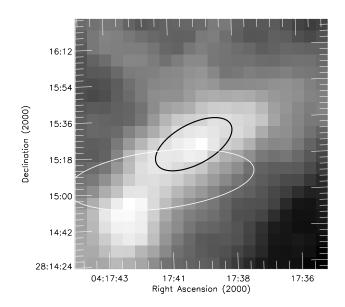


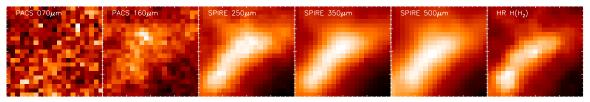


Source Number:282Source Name:HGBS\_J041739.9+281523RA,Dec (J2000):04:17:39.928:15:23

### Spectral Energy Distribution:

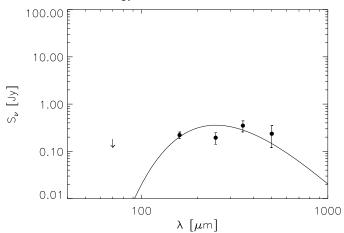


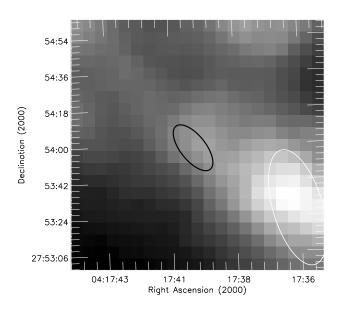


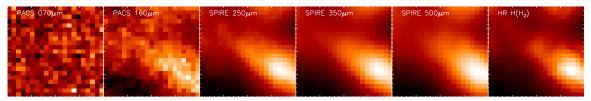


Source Number:283Source Name:HGBS\_J041740.0+275358RA,Dec (J2000):04:17:40.027:53:58

### Spectral Energy Distribution:

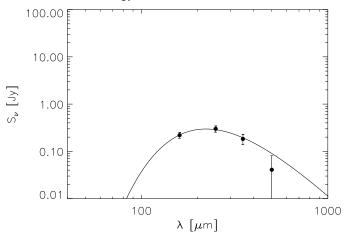


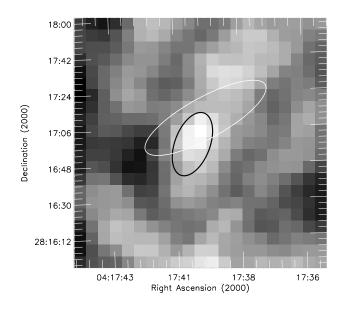


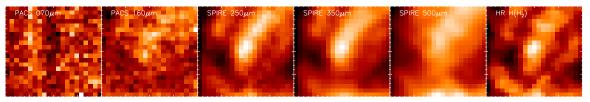


Source Number:284Source Name:HGBS\_J041740.2+281658RA,Dec (J2000):04:17:40.228:16:58

#### Spectral Energy Distribution:





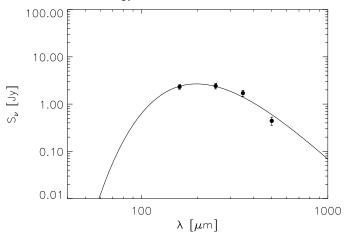


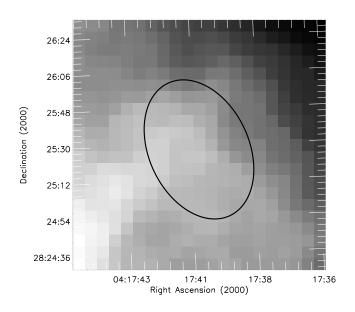
 Source Number:
 285

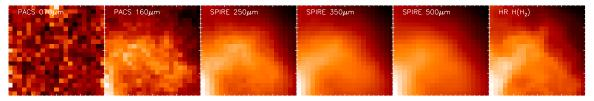
 Source Name:
 HGBS\_J041740.6+282527

 RA,Dec (J2000):
 04:17:40.6
 28:25:27

### Spectral Energy Distribution:





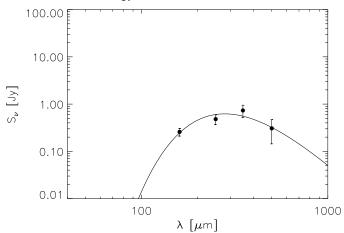


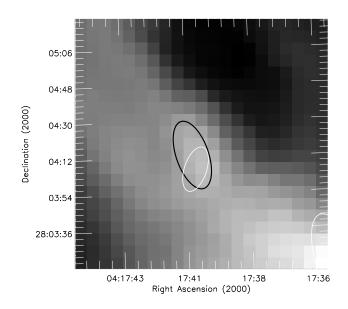
 Source Number:
 286

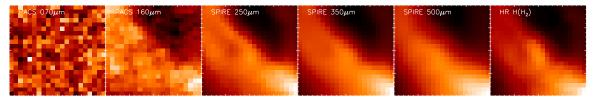
 Source Name:
 HGBS\_J041740.6+280413

 RA,Dec (J2000):
 04:17:40.6
 28:04:13

#### Spectral Energy Distribution:

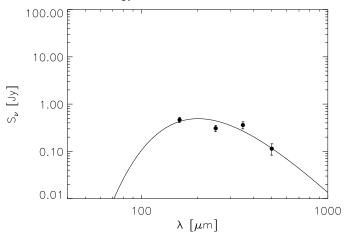


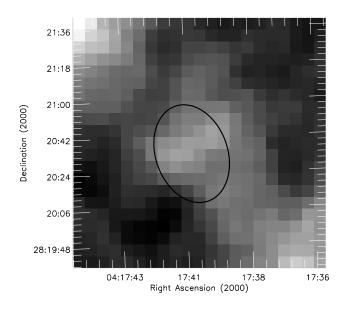


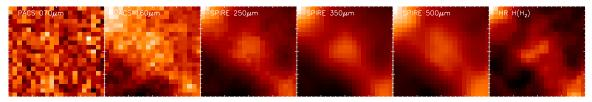


Source Number:287Source Name:HGBS\_J041740.6+282033RA,Dec (J2000):04:17:40.628:20:33

### Spectral Energy Distribution:

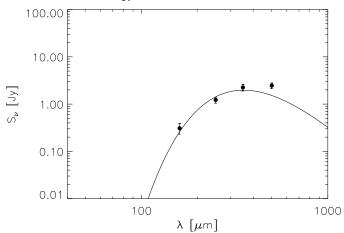


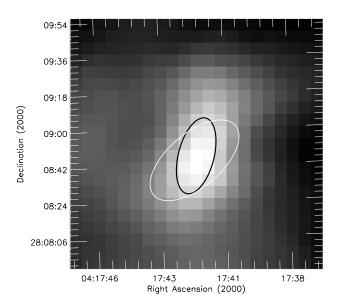


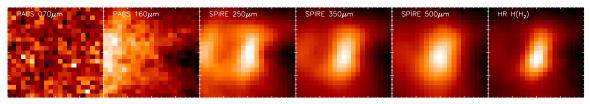


Source Number:288Source Name:HGBS\_J041741.9+280846RA,Dec (J2000):04:17:41.928:08:46

### Spectral Energy Distribution:

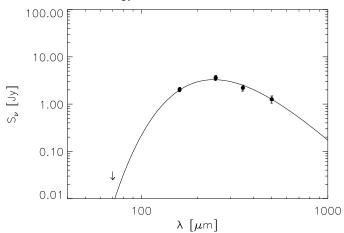


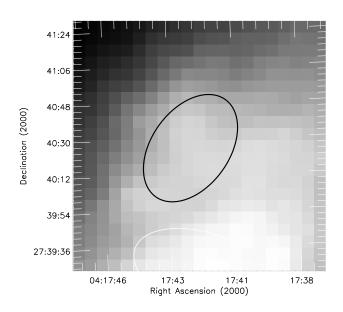


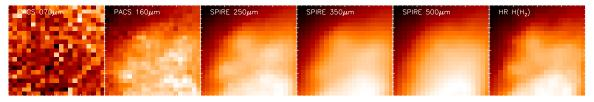


Source Number:289Source Name:HGBS\_J041742.4+274025RA,Dec (J2000):04:17:42.427:40:25

### Spectral Energy Distribution:

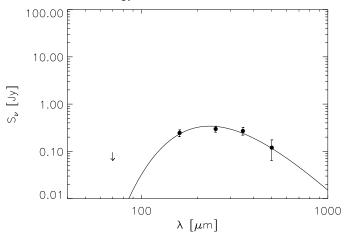


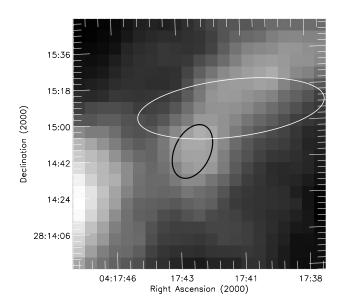


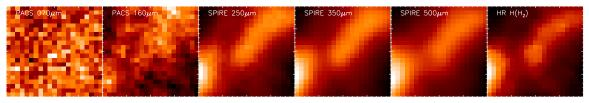


Source Number:290Source Name:HGBS\_J041742.7+281445RA,Dec (J2000):04:17:42.728:14:45

### Spectral Energy Distribution:

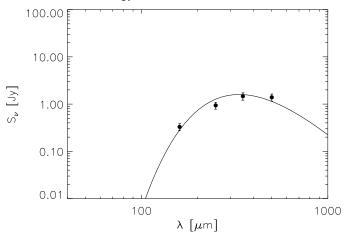


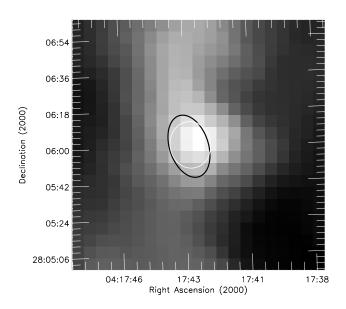


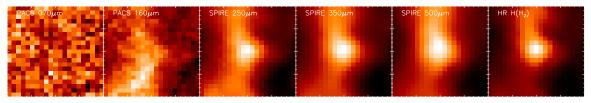


Source Number:291Source Name:HGBS\_J041743.1+280600RA,Dec (J2000):04:17:43.128:06:00

## Spectral Energy Distribution:

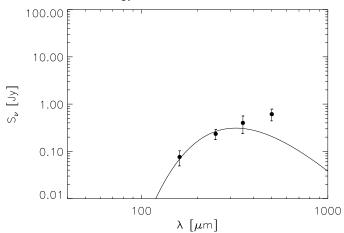


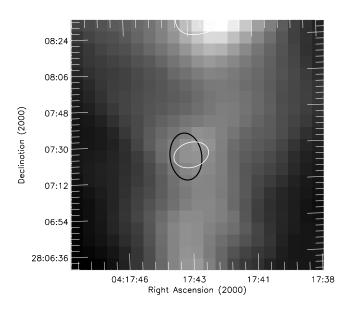





Source Number:292Source Name:HGBS\_J041743.4+280724RA,Dec (J2000):04:17:43.428:07:24

### Spectral Energy Distribution:

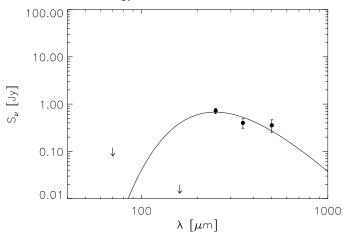


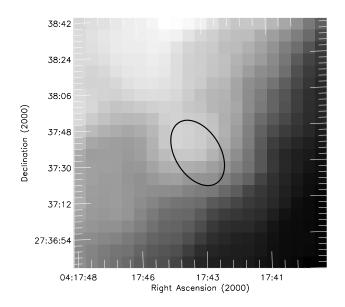


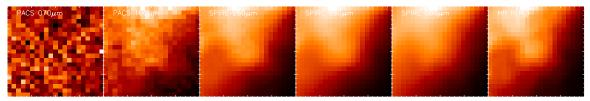


Source Number:293Source Name:HGBS\_J041743.4+273735RA,Dec (J2000):04:17:43.427:37:35

### Spectral Energy Distribution:

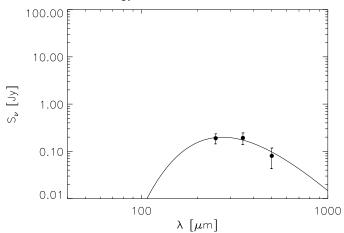


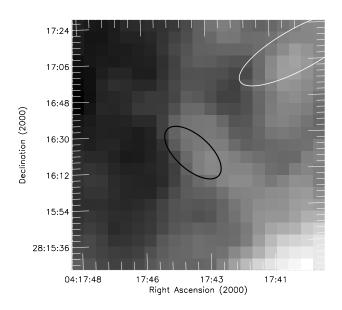


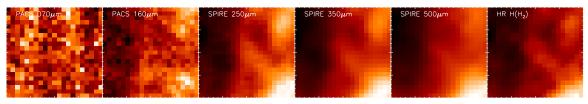


Source Number:294Source Name:HGBS\_J041743.8+281621RA,Dec (J2000):04:17:43.828:16:21

### Spectral Energy Distribution:

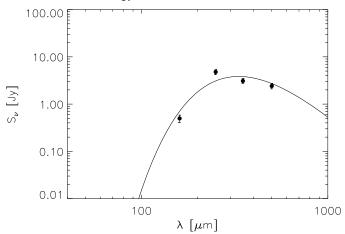


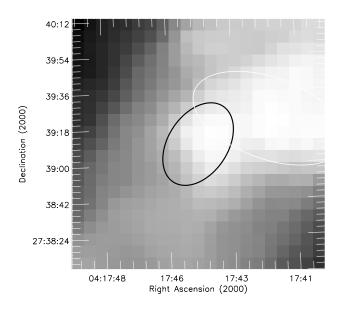


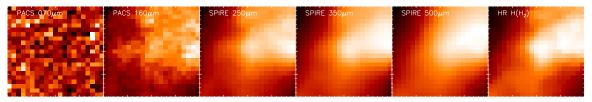


Source Number:295Source Name:HGBS\_J041744.5+273909RA,Dec (J2000):04:17:44.527:39:09

### Spectral Energy Distribution:

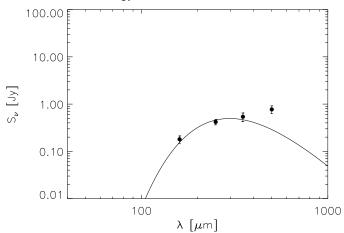


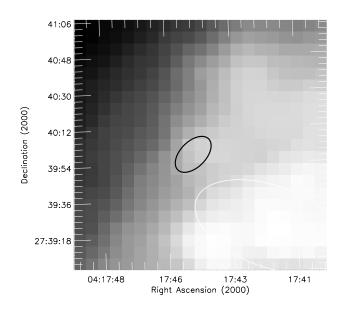


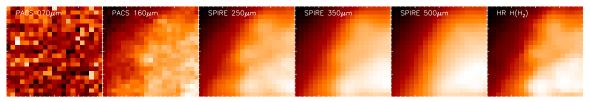


Source Number:296Source Name:HGBS\_J041744.6+273958RA,Dec (J2000):04:17:44.627:39:58

### Spectral Energy Distribution:

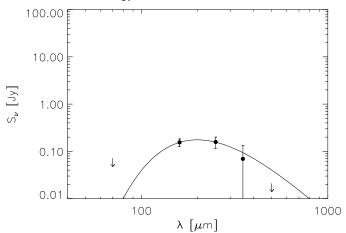


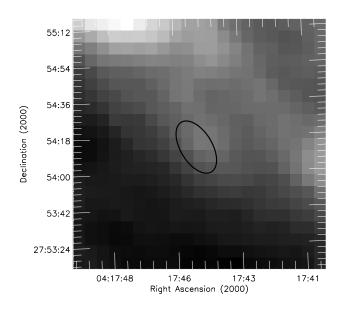





Source Number:297Source Name:HGBS\_J041744.8+275412RA,Dec (J2000):04:17:44.827:54:12

### Spectral Energy Distribution:

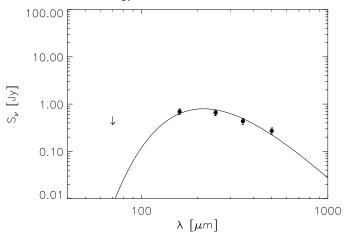


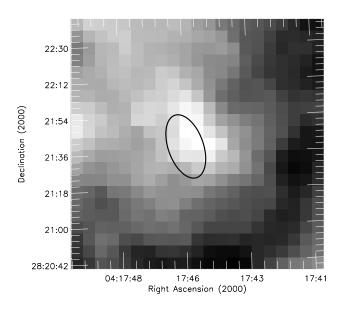


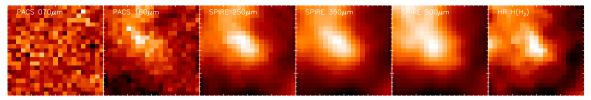


Source Number:298Source Name:HGBS\_J041745.5+282139RA,Dec (J2000):04:17:45.528:21:39

### Spectral Energy Distribution:

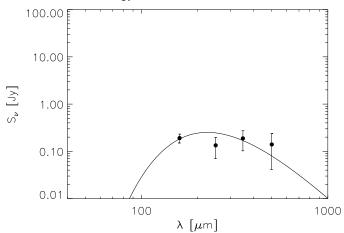


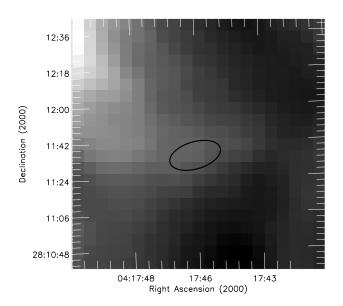





Source Number:299Source Name:HGBS\_J041745.7+281135RA,Dec (J2000):04:17:45.728:11:35

### Spectral Energy Distribution:

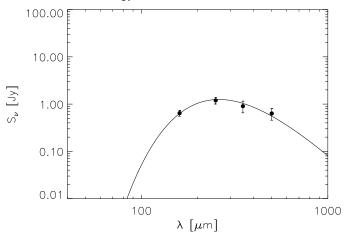


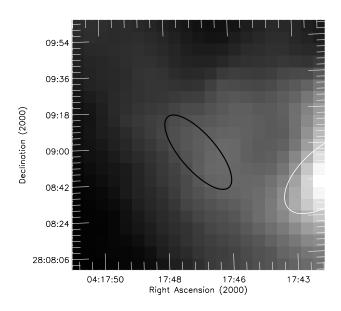


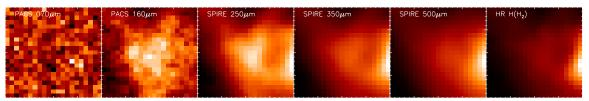


Source Number:300Source Name:HGBS\_J041746.8+280857RA,Dec (J2000):04:17:46.828:08:57

## Spectral Energy Distribution:





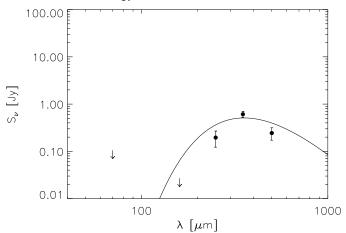


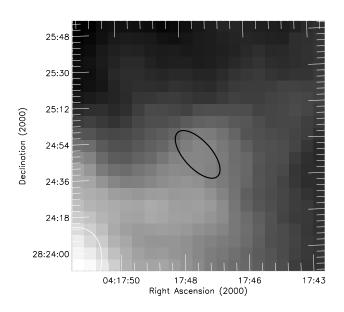
 Source Number:
 301

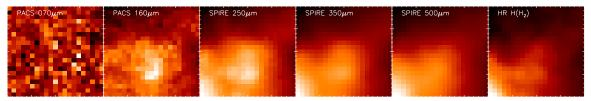
 Source Name:
 HGBS\_J041747.4+282447

 RA,Dec (J2000):
 04:17:47.4
 28:24:47

### Spectral Energy Distribution:





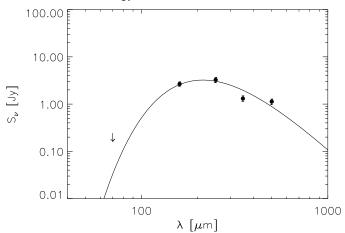


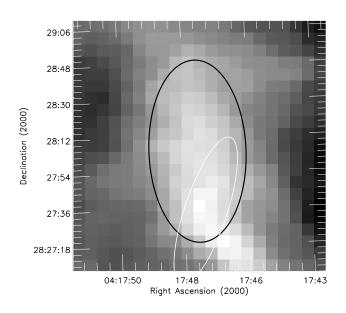
 Source Number:
 302

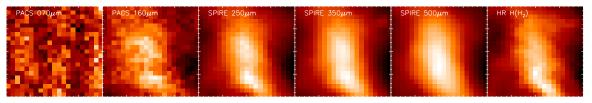
 Source Name:
 HGBS\_J041747.5+282804

 RA,Dec (J2000):
 04:17:47.5
 28:28:04

### Spectral Energy Distribution:

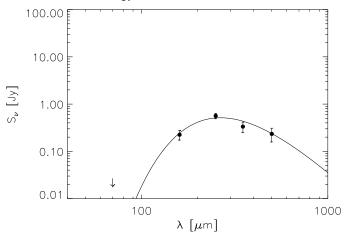


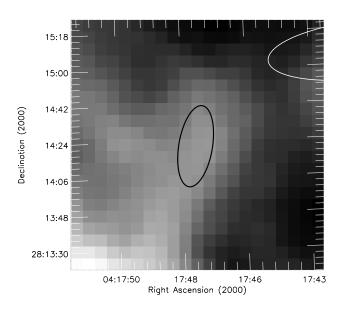


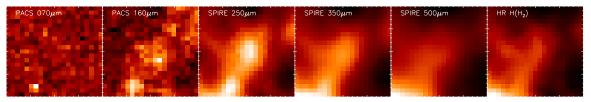


Source Number:303Source Name:HGBS\_J041747.5+281421RA,Dec (J2000):04:17:47.528:14:21

### Spectral Energy Distribution:





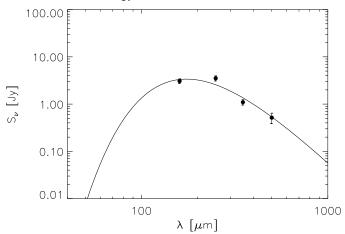


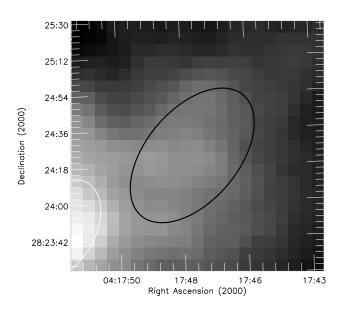
 Source Number:
 304

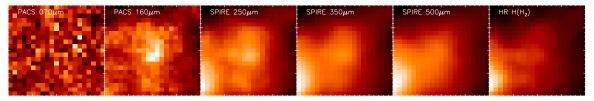
 Source Name:
 HGBS\_J041747.6+282423

 RA,Dec (J2000):
 04:17:47.6
 28:24:23

### Spectral Energy Distribution:

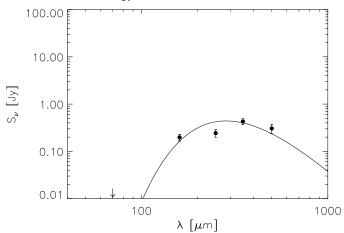


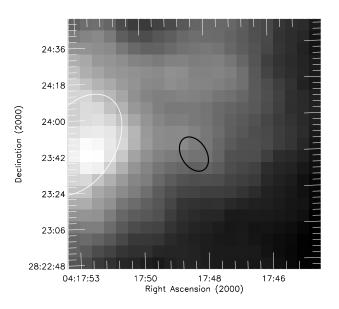


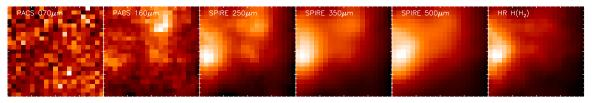


Source Number:305Source Name:HGBS\_J041748.5+282341RA,Dec (J2000):04:17:48.528:23:41

### Spectral Energy Distribution:

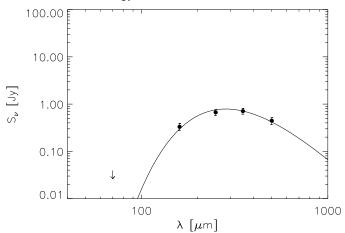


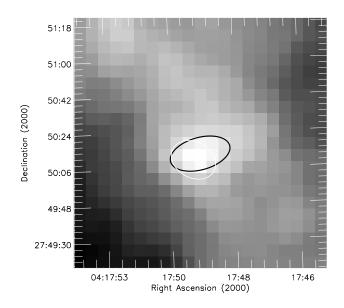


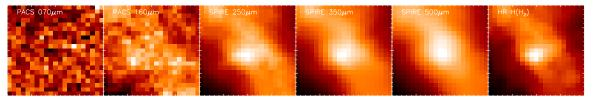


Source Number:306Source Name:HGBS\_J041749.3+275013RA,Dec (J2000):04:17:49.327:50:13

### Spectral Energy Distribution:

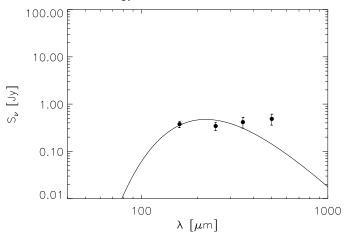


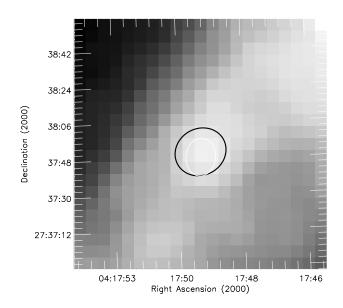


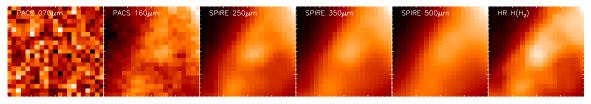


Source Number:307Source Name:HGBS\_J041749.6+273751RA,Dec (J2000):04:17:49.627:37:51

### Spectral Energy Distribution:





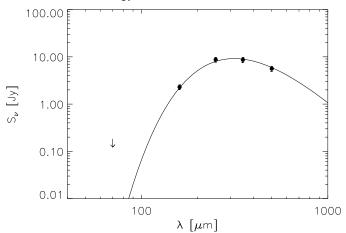


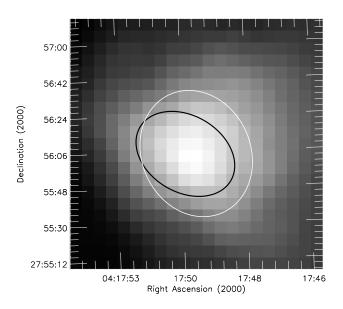
 Source Number:
 308

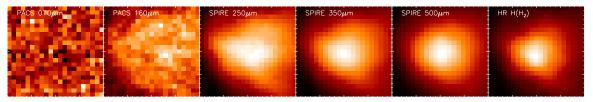
 Source Name:
 HGBS\_J041750.3+275604

 RA,Dec (J2000):
 04:17:50.3
 27:56:04

## Spectral Energy Distribution:

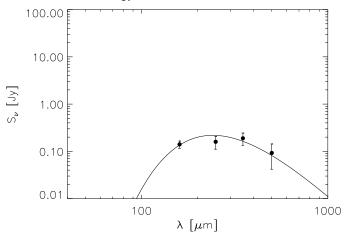


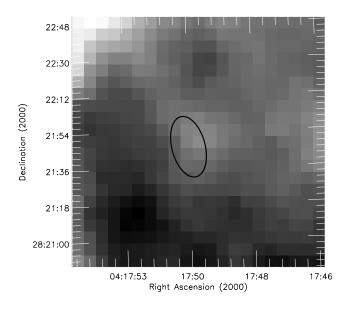


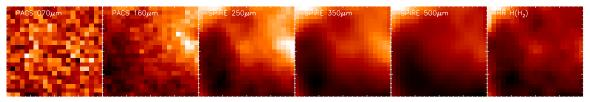


Source Number:309Source Name:HGBS\_J041750.4+282146RA,Dec (J2000):04:17:50.428:21:46

### Spectral Energy Distribution:





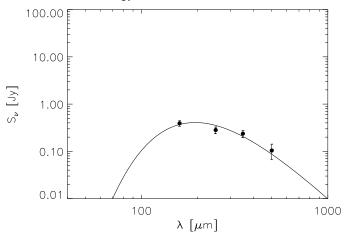


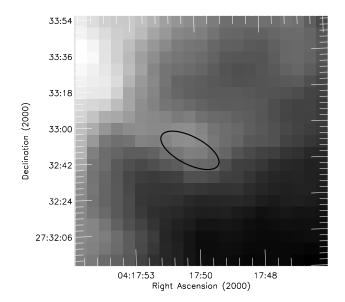
 Source Number:
 310


 Source Name:
 HGBS\_J041750.7+273247

 RA,Dec (J2000):
 04:17:50.7
 27:32:47

### Spectral Energy Distribution:

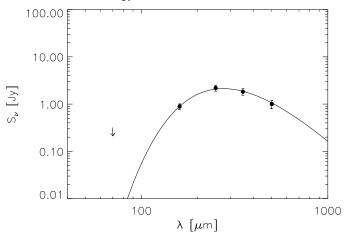


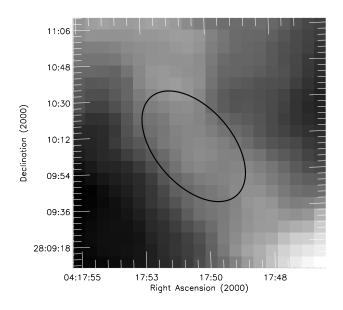


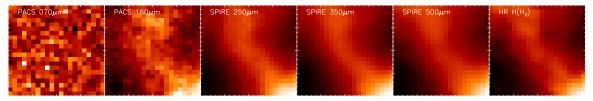


Source Number:311Source Name:HGBS\_J041750.9+281006RA,Dec (J2000):04:17:50.928:10:06

## Spectral Energy Distribution:

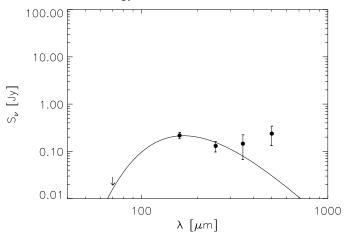


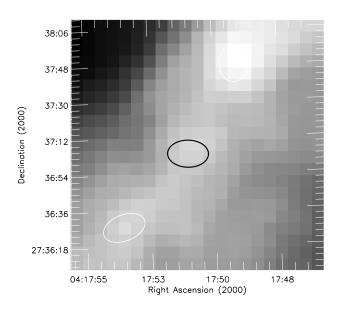


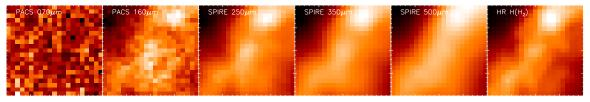


Source Number:312Source Name:HGBS\_J041751.4+273703RA,Dec (J2000):04:17:51.427:37:03

### Spectral Energy Distribution:

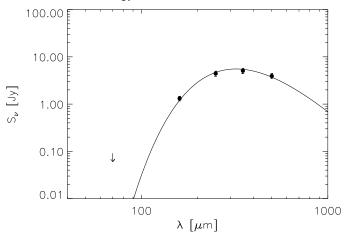


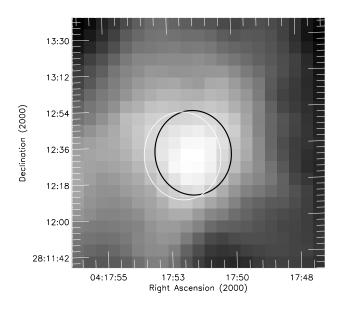


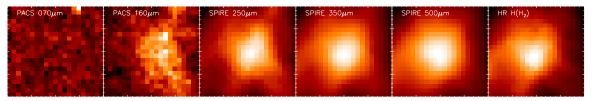


Source Number:313Source Name:HGBS\_J041751.9+281232RA,Dec (J2000):04:17:51.928:12:32

## Spectral Energy Distribution:

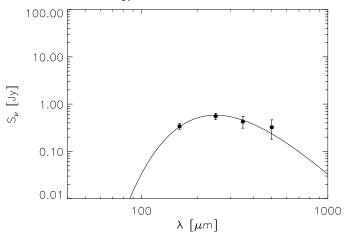


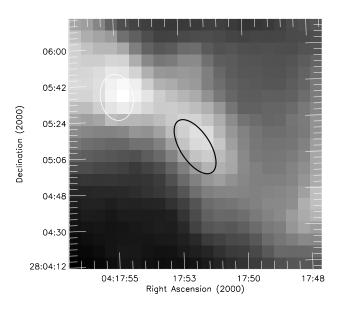


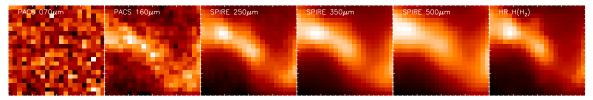


Source Number:314Source Name:HGBS\_J041752.3+280510RA,Dec (J2000):04:17:52.328:05:10

### Spectral Energy Distribution:

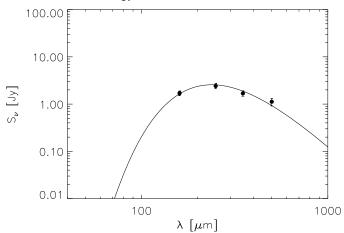


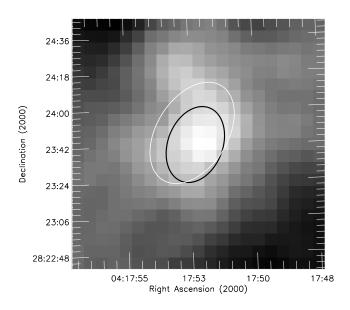


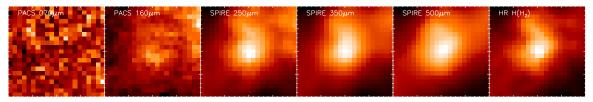


Source Number:315Source Name:HGBS\_J041752.6+282342RA,Dec (J2000):04:17:52.628:23:42

### Spectral Energy Distribution:

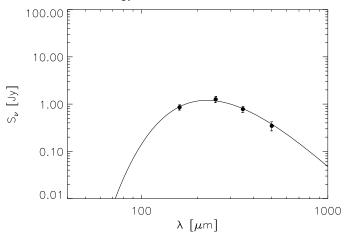


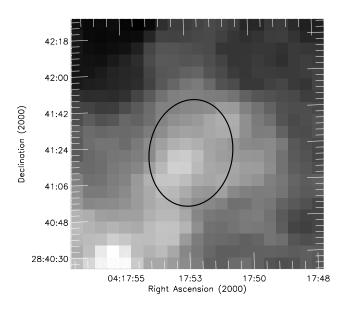


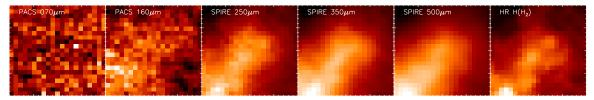


Source Number:316Source Name:HGBS\_J041752.7+284120RA,Dec (J2000):04:17:52.728:41:20

### Spectral Energy Distribution:

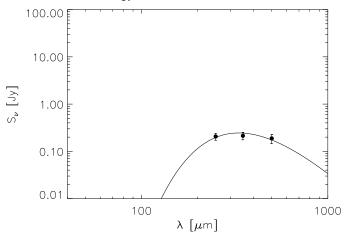


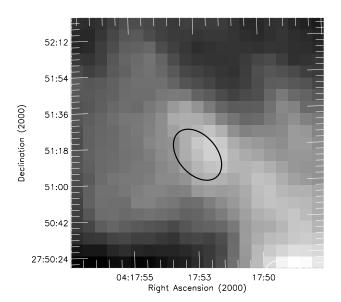


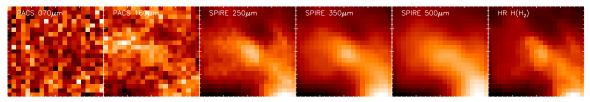


Source	Number:	317
Source	Name:	HGBS_J041752.7+275113
RA,Dec	(J2000):	04:17:52.7 27:51:13

# Spectral Energy Distribution:





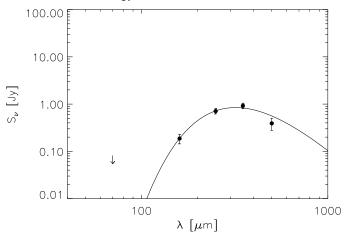


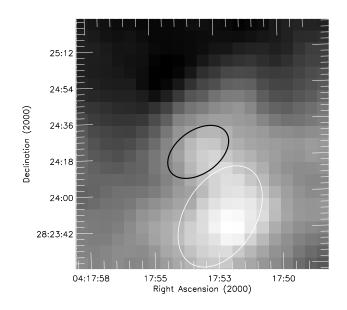
 Source Number:
 318

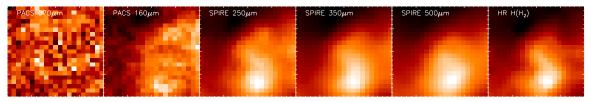
 Source Name:
 HGBS\_J041753.5+282420

 RA,Dec (J2000):
 04:17:53.5
 28:24:20

## Spectral Energy Distribution:

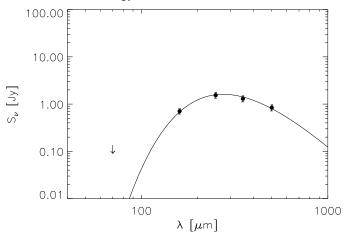


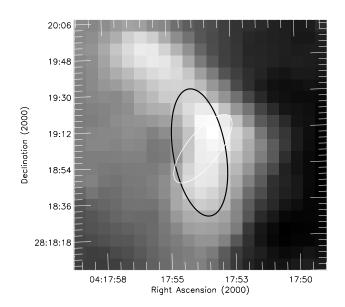





Source Number:319Source Name:HGBS\_J041754.1+281900RA,Dec (J2000):04:17:54.128:19:00

### Spectral Energy Distribution:

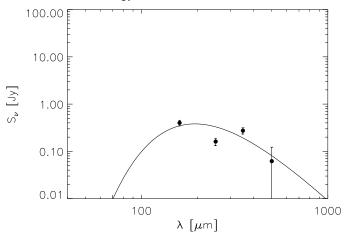


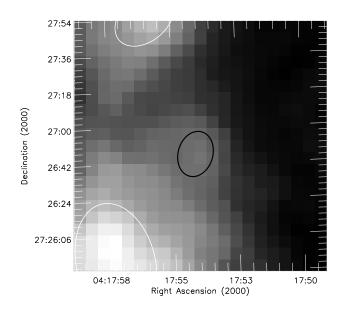


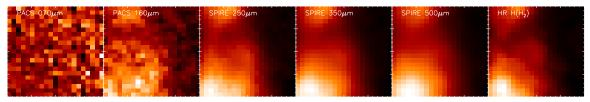


Source Number:320Source Name:HGBS\_J041754.4+272646RA,Dec (J2000):04:17:54.427:26:46

### Spectral Energy Distribution:

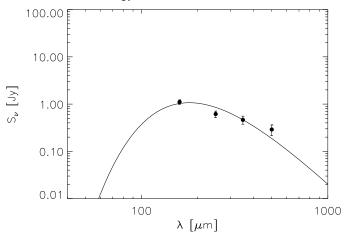


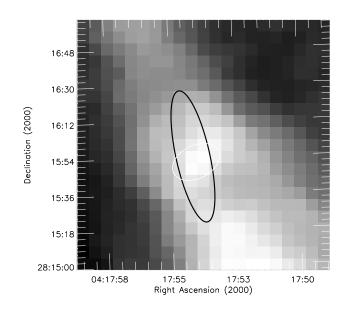


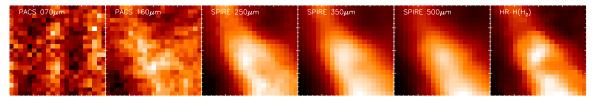


Source Number:321Source Name:HGBS\_J041754.4+281554RA,Dec (J2000):04:17:54.428:15:54

### Spectral Energy Distribution:





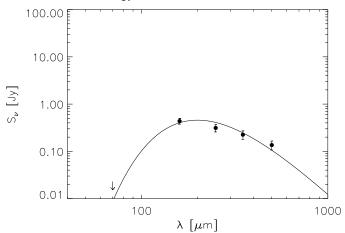


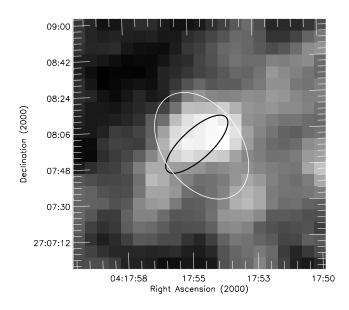
 Source Number:
 322

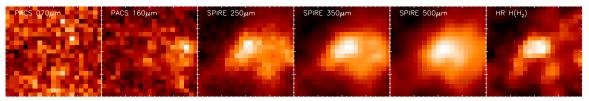
 Source Name:
 HGBS\_J041755.0+270759

 RA,Dec (J2000):
 04:17:55.0
 27:07:59

### Spectral Energy Distribution:





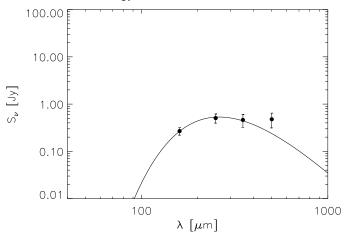


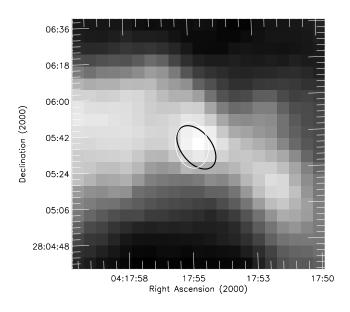
 Source Number:
 323

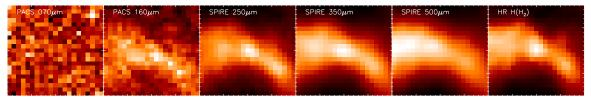
 Source Name:
 HGBS\_J041755.0+280534

 RA,Dec (J2000):
 04:17:55.0
 28:05:34

### Spectral Energy Distribution:

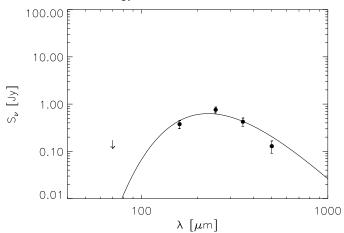


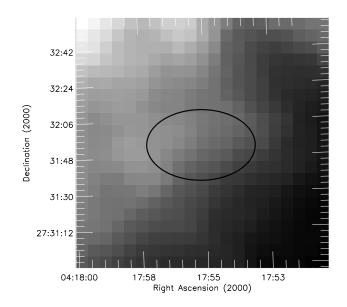





Source Number:324Source Name:HGBS\_J041755.4+273153RA,Dec (J2000):04:17:55.427:31:53

## Spectral Energy Distribution:





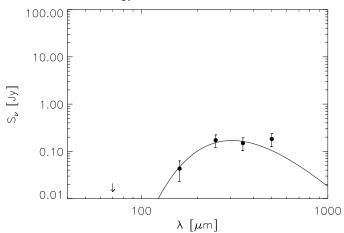


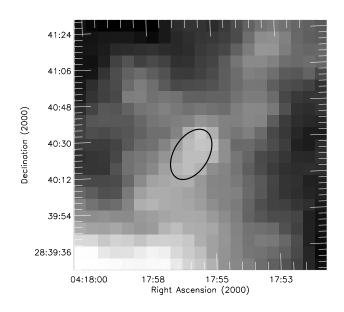
 Source Number:
 325

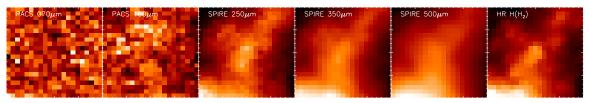
 Source Name:
 HGBS\_J041756.0+284022

 RA,Dec (J2000):
 04:17:56.0
 28:40:22

## Spectral Energy Distribution:





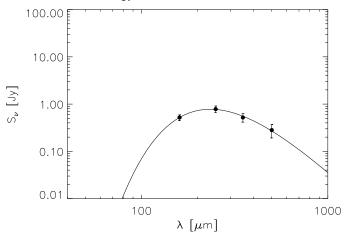


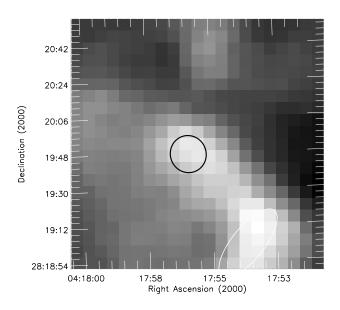
 Source Number:
 326

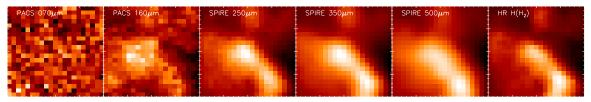
 Source Name:
 HGBS\_J041756.1+281947

 RA,Dec (J2000):
 04:17:56.1
 28:19:47

## Spectral Energy Distribution:





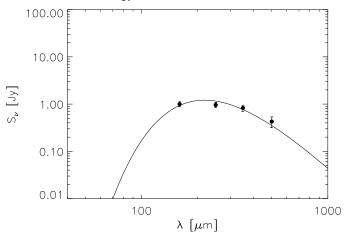


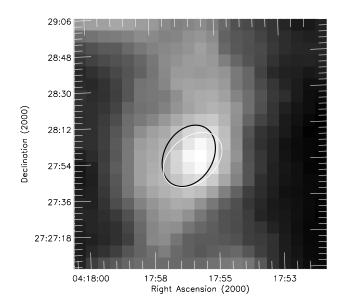
 Source Number:
 327

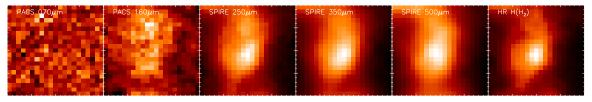
 Source Name:
 HGBS\_J041756.3+272756

 RA,Dec (J2000):
 04:17:56.3
 27:27:56

## Spectral Energy Distribution:

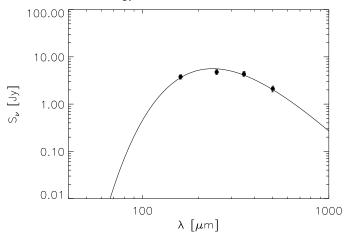


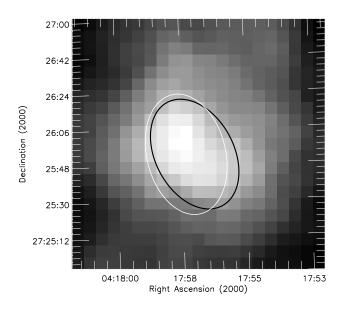


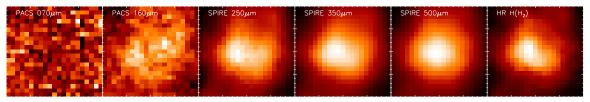


Source Number:328Source Name:HGBS\_J041757.1+272553RA,Dec (J2000):04:17:57.127:25:53

## Spectral Energy Distribution:

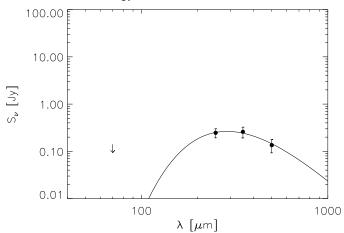


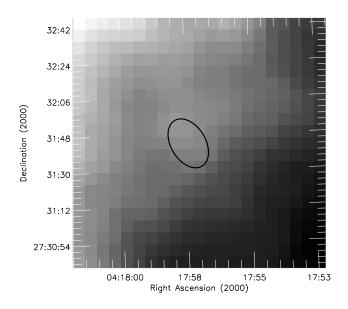


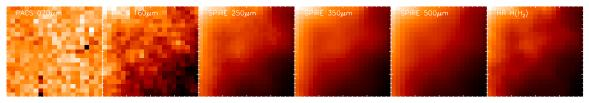


Source Number:329Source Name:HGBS\_J041757.5+273143RA,Dec (J2000):04:17:57.527:31:43

## Spectral Energy Distribution:

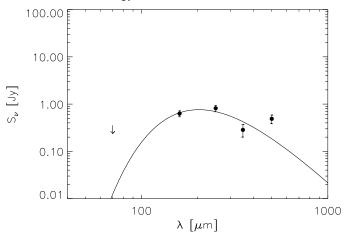


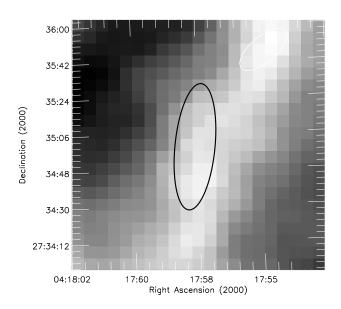


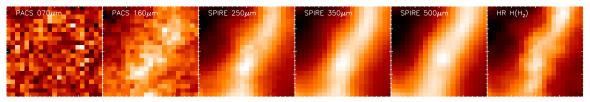


Source Number:330Source Name:HGBS\_J041757.7+273459RA,Dec (J2000):04:17:57.727:34:59

## Spectral Energy Distribution:

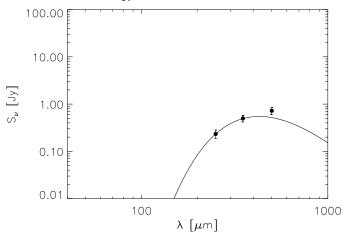


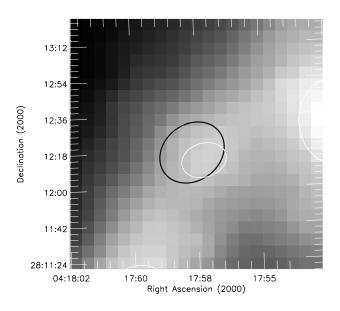


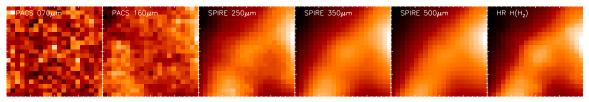


Source Number:331Source Name:HGBS\_J041757.8+281217RA,Dec (J2000):04:17:57.828:12:17

## Spectral Energy Distribution:





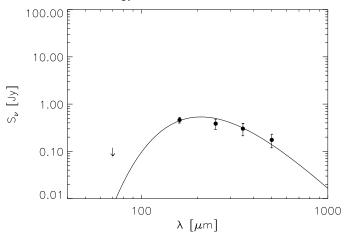


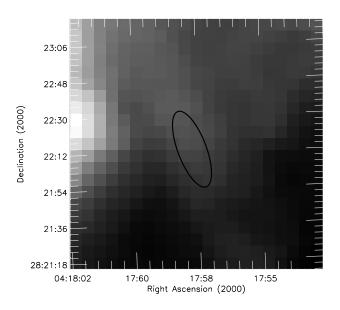
 Source Number:
 332

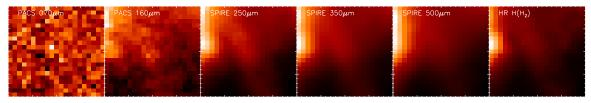
 Source Name:
 HGBS\_J041757.8+282213

 RA,Dec (J2000):
 04:17:57.8
 28:22:13

## Spectral Energy Distribution:





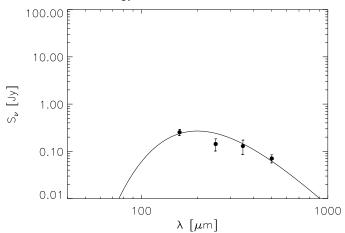


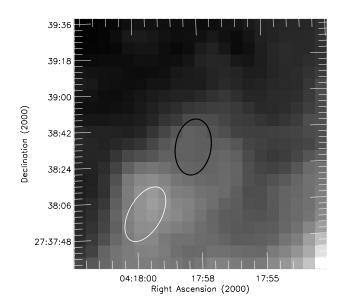
 Source Number:
 333

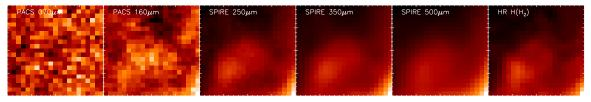
 Source Name:
 HGBS\_J041757.8+273832

 RA,Dec (J2000):
 04:17:57.8
 27:38:32

## Spectral Energy Distribution:

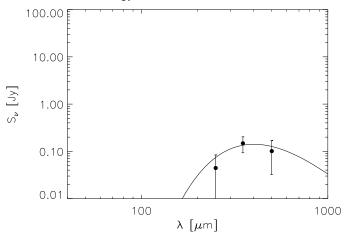


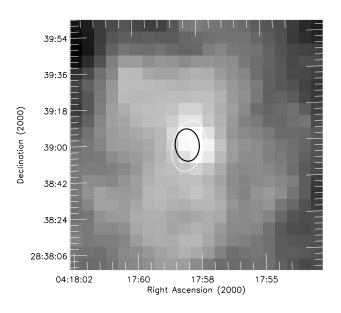


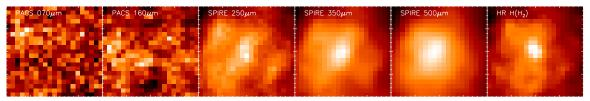


Source Number:334Source Name:HGBS\_J041758.0+283858RA,Dec (J2000):04:17:58.028:38:58

## Spectral Energy Distribution:





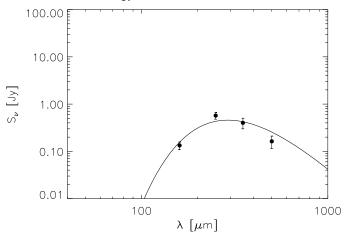


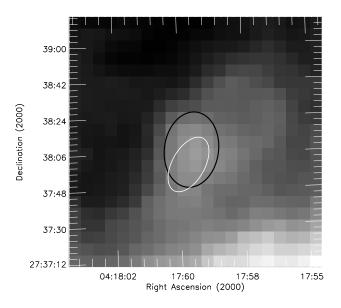
 Source Number:
 335

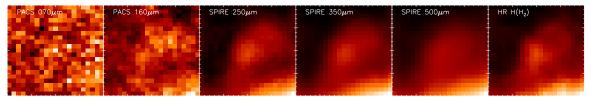
 Source Name:
 HGBS\_J041759.6+273807

 RA,Dec (J2000):
 04:17:59.6
 27:38:07

## Spectral Energy Distribution:





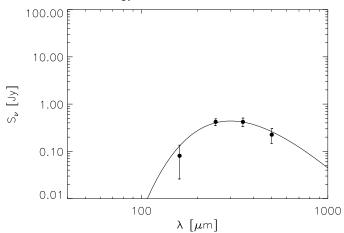


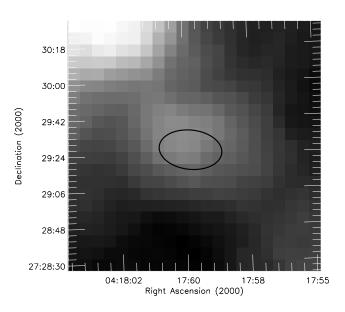
 Source Number:
 336


 Source Name:
 HGBS\_J041759.8+272925

 RA,Dec (J2000):
 04:17:59.8
 27:29:25

## Spectral Energy Distribution:

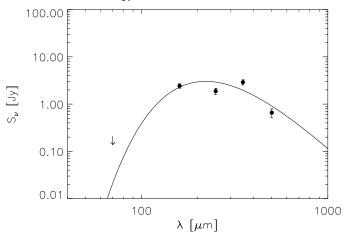


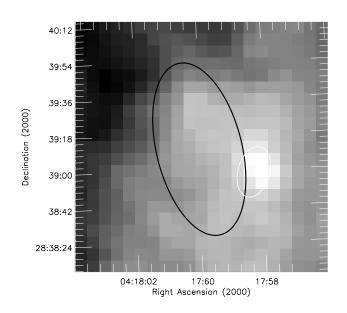


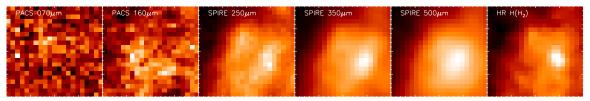


Source Number:337Source Name:HGBS\_J041800.0+283910RA,Dec (J2000):04:18:00.028:39:10

## Spectral Energy Distribution:

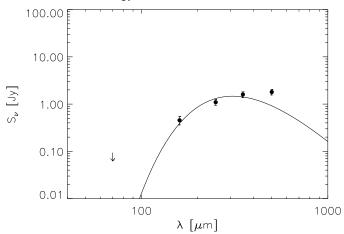


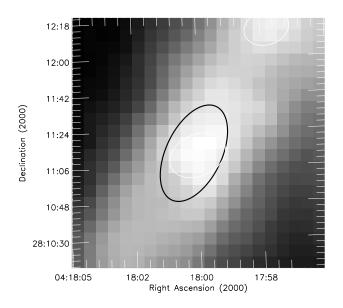


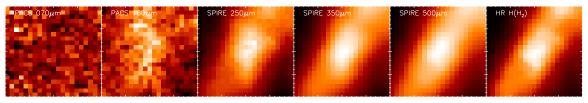


Source Number:338Source Name:HGBS\_J041800.2+281112RA,Dec (J2000):04:18:00.228:11:12

## Spectral Energy Distribution:

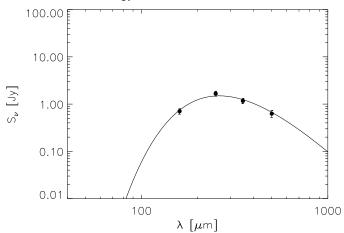


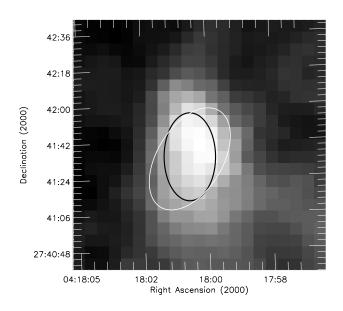


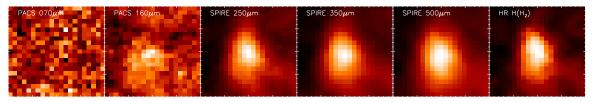


Source Number:339Source Name:HGBS\_J041800.7+274134RA,Dec (J2000):04:18:00.727:41:34

## Spectral Energy Distribution:

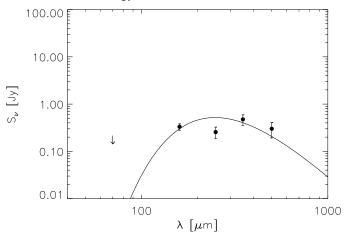


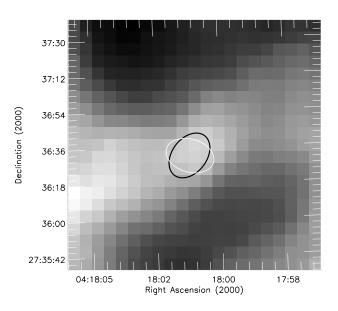


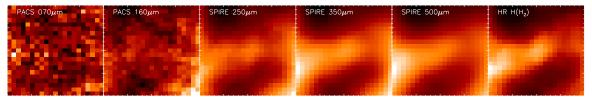


Source Number:340Source Name:HGBS\_J041801.1+273631RA,Dec (J2000):04:18:01.127:36:31

## Spectral Energy Distribution:

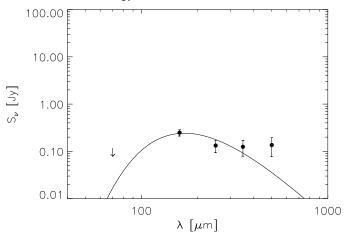


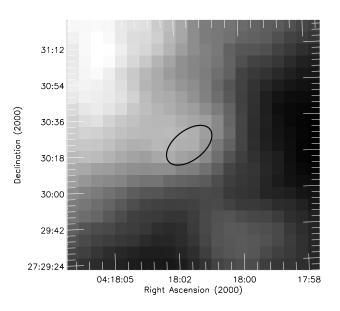





Source Number:341Source Name:HGBS\_J041801.9+273022RA,Dec (J2000):04:18:01.927:30:22

## Spectral Energy Distribution:





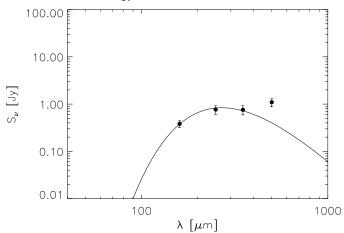


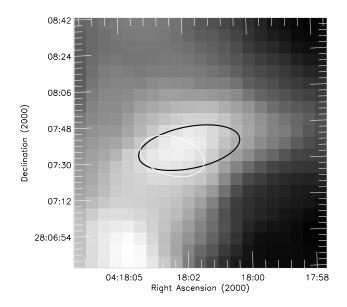
 Source Number:
 342

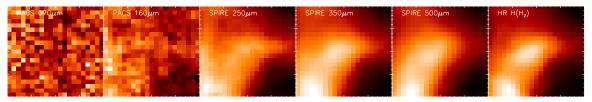
 Source Name:
 HGBS\_J041802.3+280736

 RA,Dec (J2000):
 04:18:02.3
 28:07:36

## Spectral Energy Distribution:

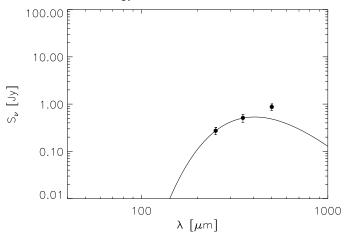


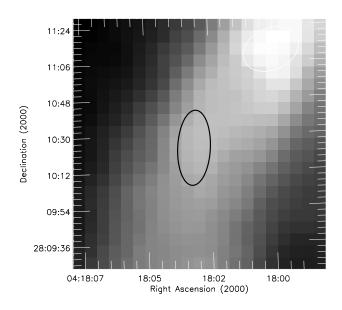


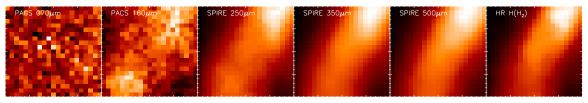


Source Number:343Source Name:HGBS\_J041803.0+281023RA,Dec (J2000):04:18:03.028:10:23

## Spectral Energy Distribution:





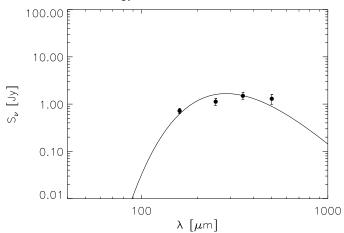


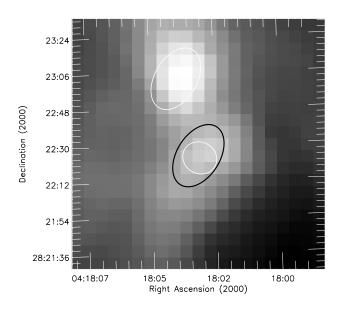
 Source Number:
 344

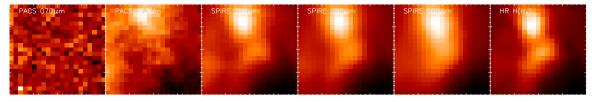
 Source Name:
 HGBS\_J041803.0+282224

 RA,Dec (J2000):
 04:18:03.0
 28:22:24

## Spectral Energy Distribution:

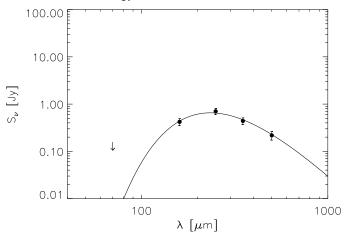


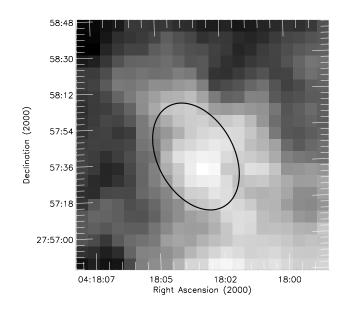


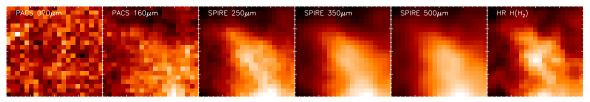


Source Number:345Source Name:HGBS\_J041803.4+275739RA,Dec (J2000):04:18:03.427:57:39

## Spectral Energy Distribution:

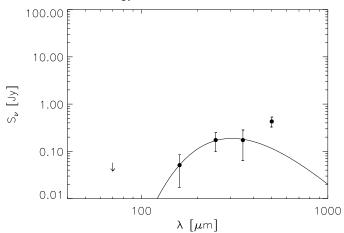


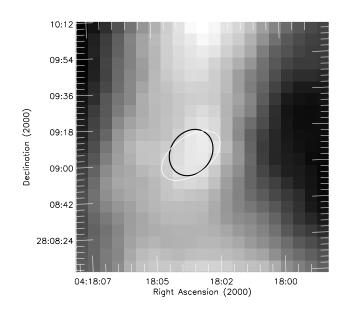


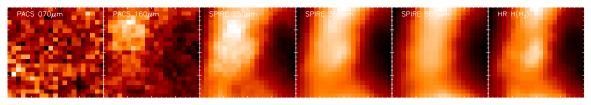


Source Number:346Source Name:HGBS\_J041803.4+280905RA,Dec (J2000):04:18:03.428:09:05

## Spectral Energy Distribution:

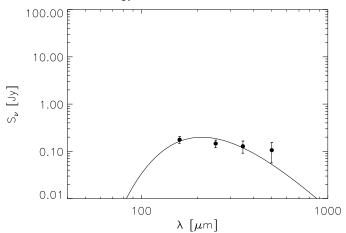


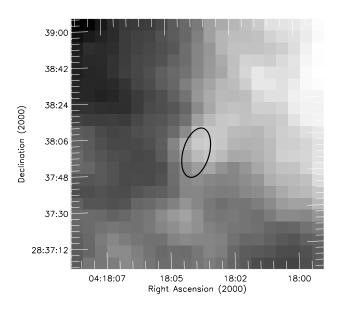


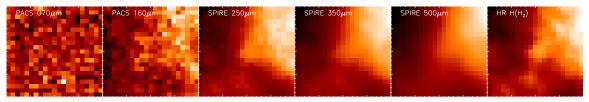


Source Number:347Source Name:HGBS\_J041803.7+283758RA,Dec (J2000):04:18:03.728:37:58

## Spectral Energy Distribution:





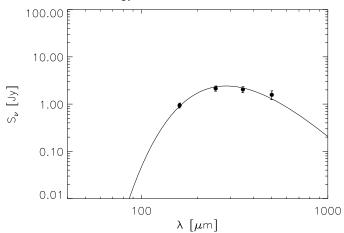


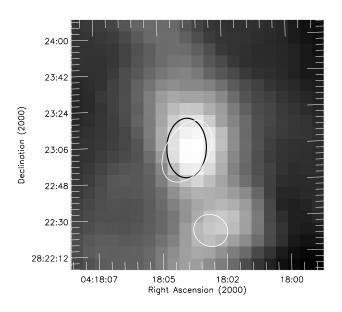
 Source Number:
 348

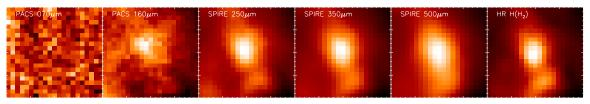
 Source Name:
 HGBS\_J041803.8+282304

 RA,Dec (J2000):
 04:18:03.8
 28:23:04

## Spectral Energy Distribution:

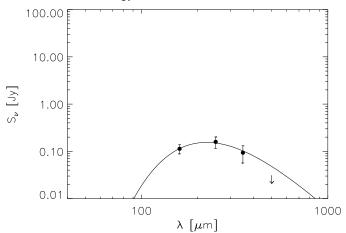


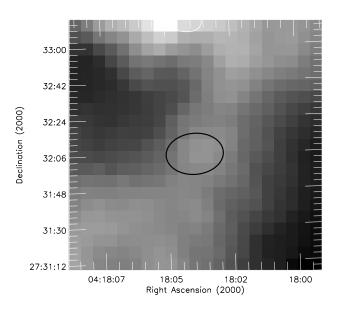





Source Number:349Source Name:HGBS\_J041803.8+273205RA,Dec (J2000):04:18:03.827:32:05

## Spectral Energy Distribution:

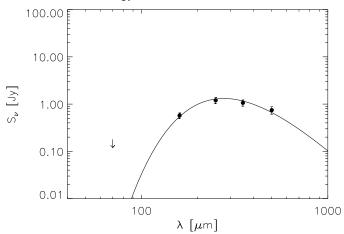


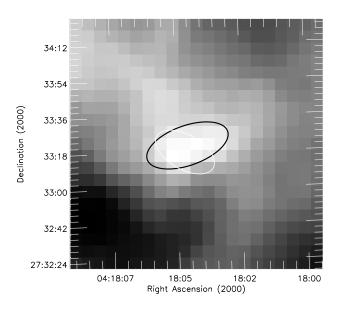


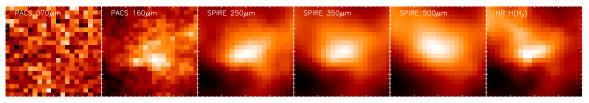


Source Number:350Source Name:HGBS\_J041804.4+273321RA,Dec (J2000):04:18:04.427:33:21

## Spectral Energy Distribution:

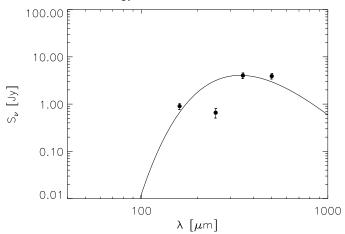


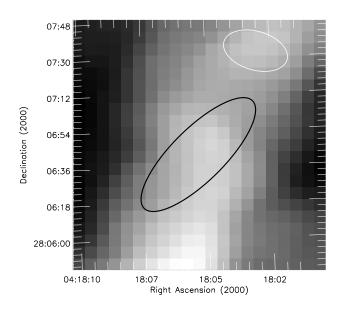


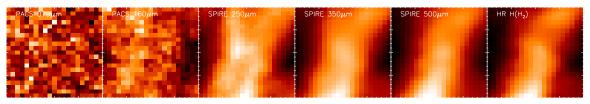


Source Number:351Source Name:HGBS\_J041805.1+280641RA,Dec (J2000):04:18:05.128:06:41

## Spectral Energy Distribution:

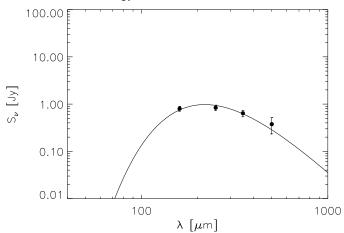


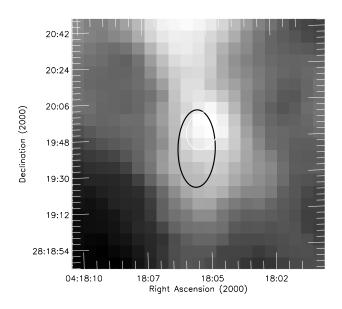


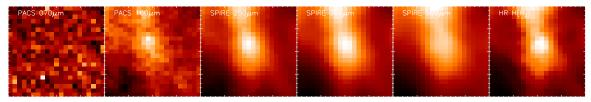


Source Number:352Source Name:HGBS\_J041805.3+281942RA,Dec (J2000):04:18:05.328:19:42

## Spectral Energy Distribution:





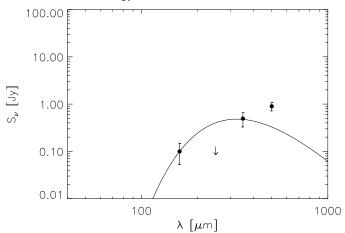


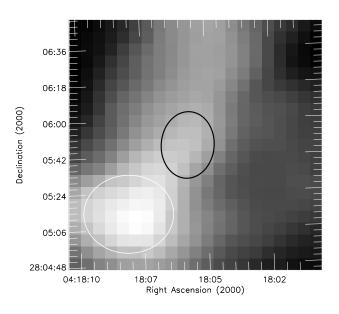
 Source Number:
 353

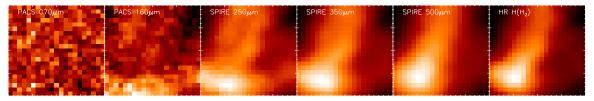
 Source Name:
 HGBS\_J041805.5+280547

 RA,Dec (J2000):
 04:18:05.5
 28:05:47

## Spectral Energy Distribution:

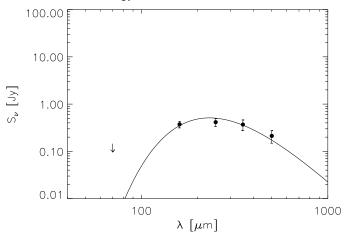


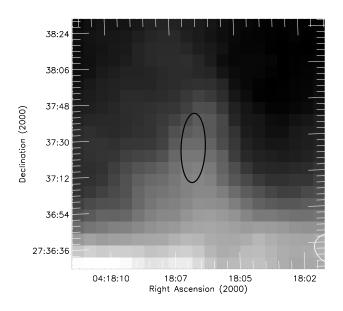


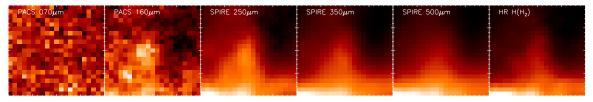


Source Number:354Source Name:HGBS\_J041806.4+273725RA,Dec (J2000):04:18:06.427:37:25

## Spectral Energy Distribution:

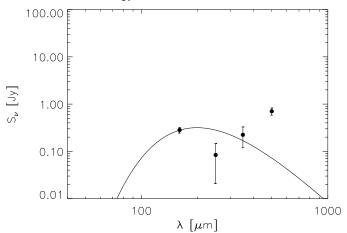


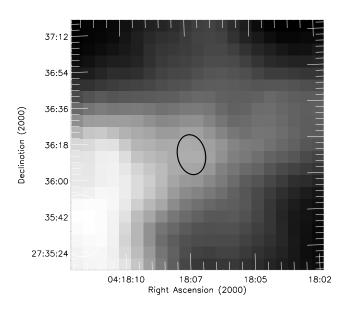


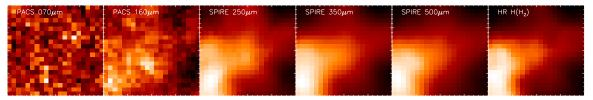


Source Number:355Source Name:HGBS\_J041807.1+273611RA,Dec (J2000):04:18:07.127:36:11

## Spectral Energy Distribution:

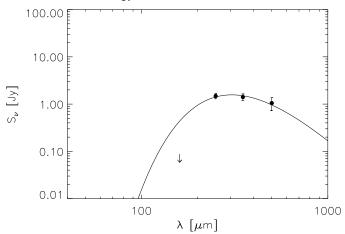


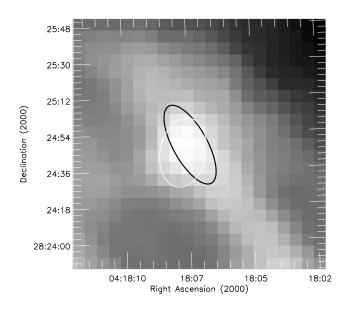


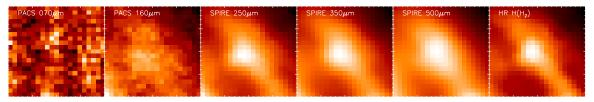


Source Number:356Source Name:HGBS\_J041807.1+282448RA,Dec (J2000):04:18:07.128:24:48

## Spectral Energy Distribution:

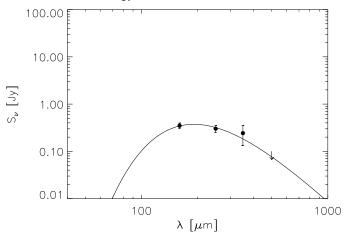


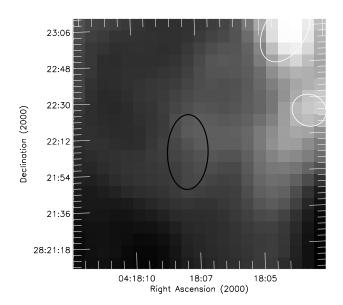





Source Number:357Source Name:HGBS\_J041807.6+282204RA,Dec (J2000):04:18:07.628:22:04

## Spectral Energy Distribution:





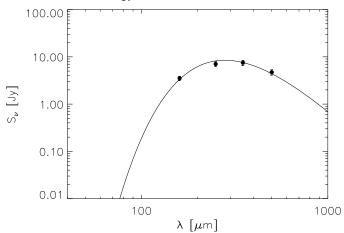


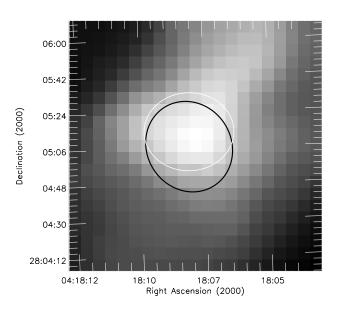
 Source Number:
 358

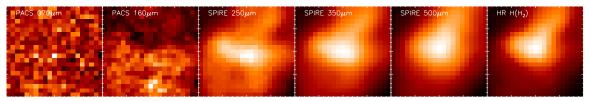
 Source Name:
 HGBS\_J041807.8+280506

 RA,Dec (J2000):
 04:18:07.8
 28:05:06

## Spectral Energy Distribution:

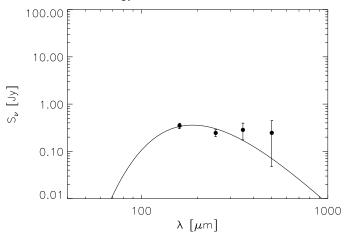


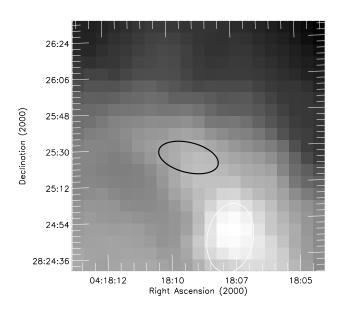


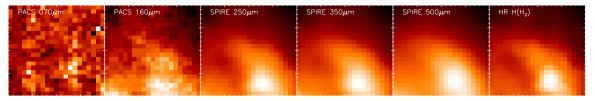


Source Number:359Source Name:HGBS\_J041808.9+282525RA,Dec (J2000):04:18:08.928:25:25

## Spectral Energy Distribution:

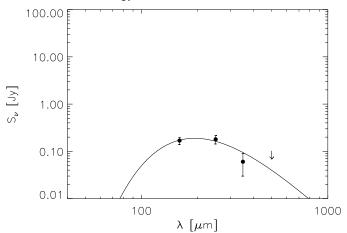


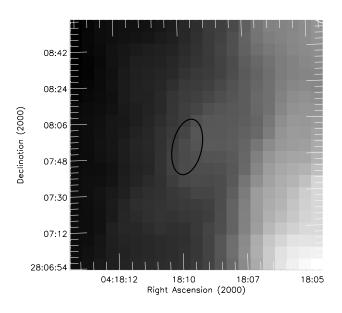


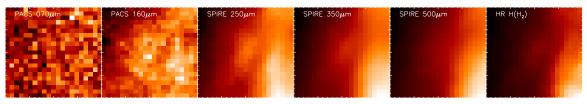


Source Number:360Source Name:HGBS\_J041809.3+280753RA,Dec (J2000):04:18:09.328:07:53

### Spectral Energy Distribution:

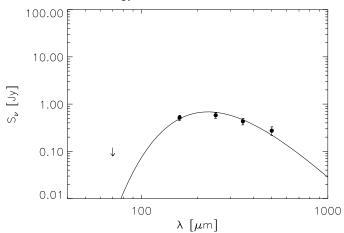


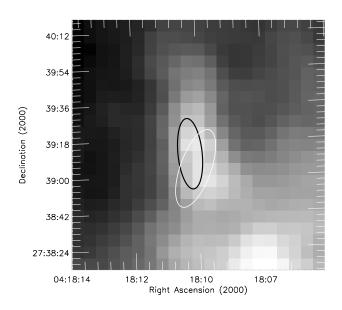


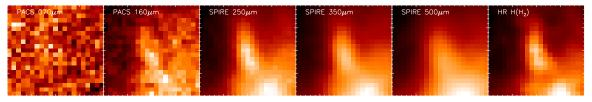


Source Number:361Source Name:HGBS\_J041809.9+273911RA,Dec (J2000):04:18:09.927:39:11

### Spectral Energy Distribution:

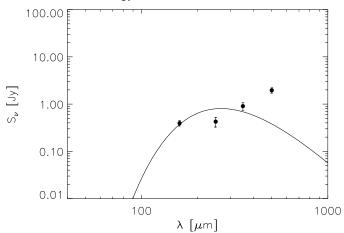


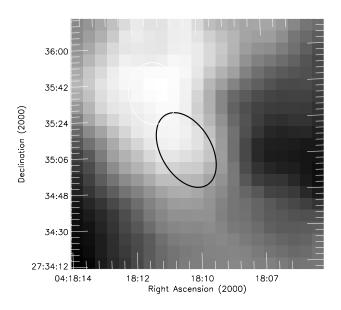


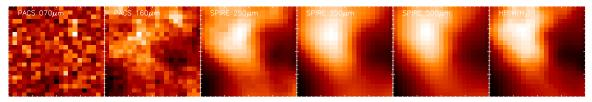


Source Number:362Source Name:HGBS\_J041810.1+273508RA,Dec (J2000):04:18:10.127:35:08

### Spectral Energy Distribution:





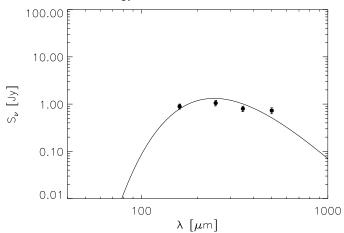


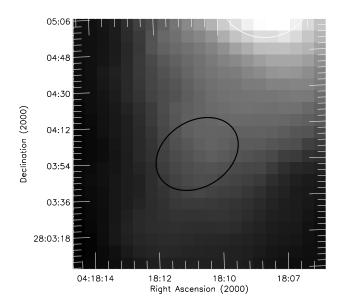
 Source Number:
 363


 Source Name:
 HGBS\_J041810.5+280357

 RA,Dec (J2000):
 04:18:10.5
 28:03:57

### Spectral Energy Distribution:

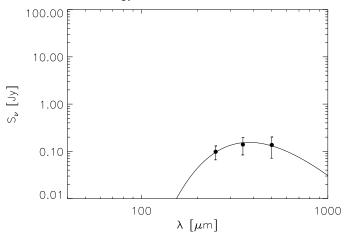


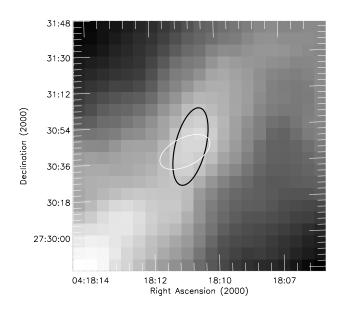


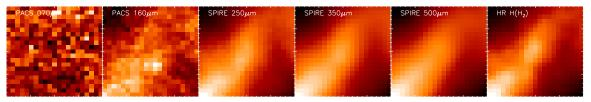


Source Number:364Source Name:HGBS\_J041810.6+273043RA,Dec (J2000):04:18:10.627:30:43

### Spectral Energy Distribution:

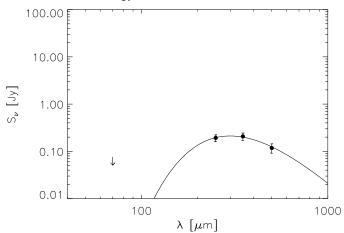


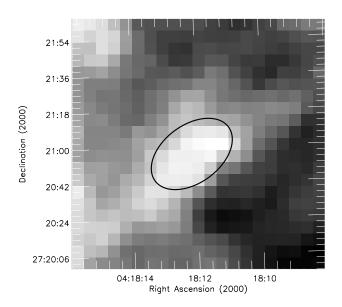


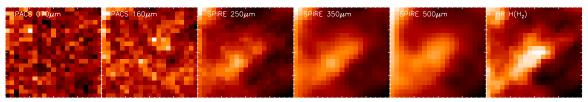


Source Number:365Source Name:HGBS\_J041812.2+272056RA,Dec (J2000):04:18:12.227:20:56

### Spectral Energy Distribution:

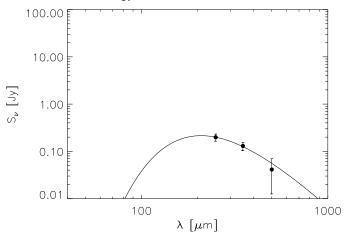


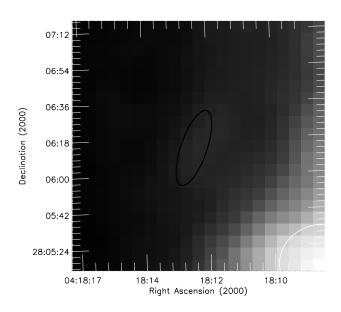


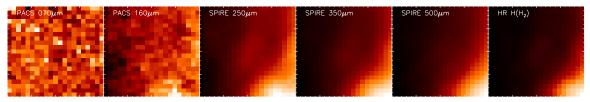


Source Number:366Source Name:HGBS\_J041812.5+280613RA,Dec (J2000):04:18:12.528:06:13

### Spectral Energy Distribution:

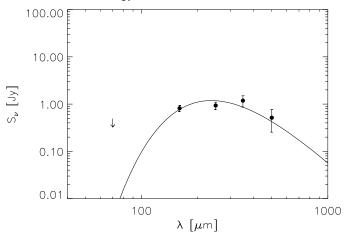


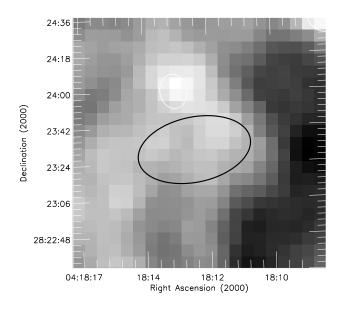


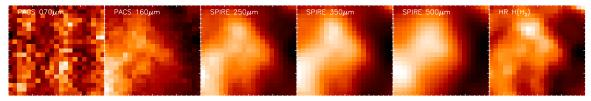


Source Number:367Source Name:HGBS\_J041812.6+282330RA,Dec (J2000):04:18:12.628:23:30

### Spectral Energy Distribution:

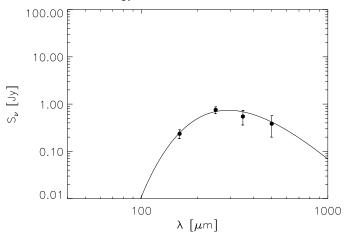


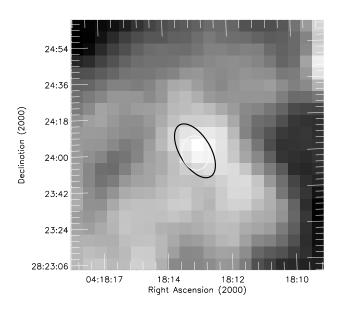


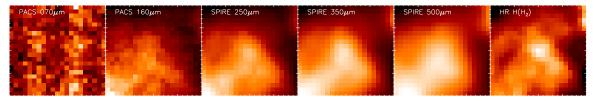


Source Number:368Source Name:HGBS\_J041813.3+282401RA,Dec (J2000):04:18:13.328:24:01

### Spectral Energy Distribution:

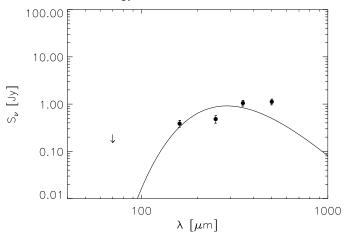


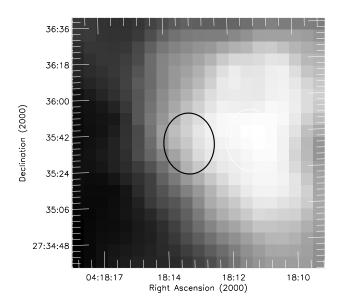


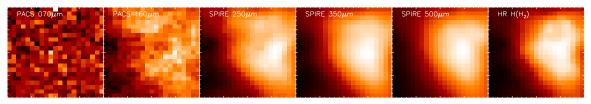


Source Number:369Source Name:HGBS\_J041813.5+273536RA,Dec (J2000):04:18:13.527:35:36

### Spectral Energy Distribution:

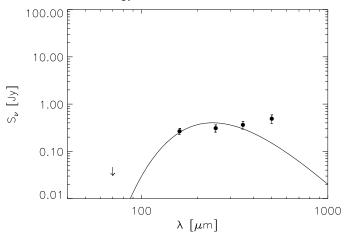


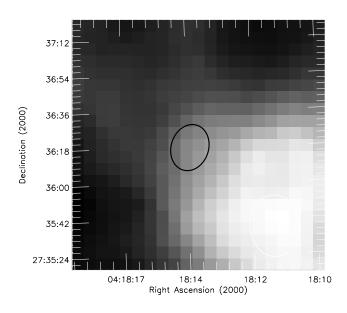


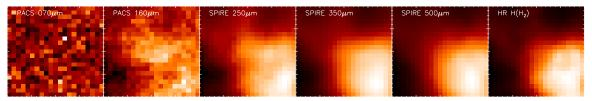


Source Number:370Source Name:HGBS\_J041814.3+273617RA,Dec (J2000):04:18:14.327:36:17

### Spectral Energy Distribution:

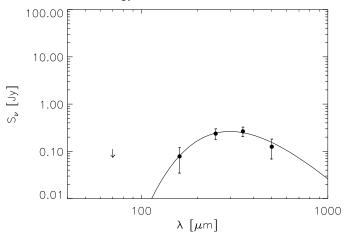


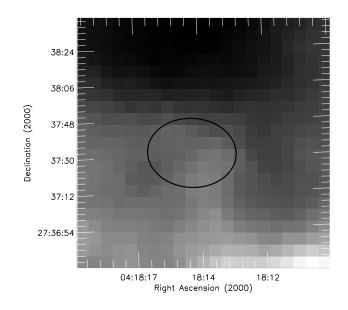


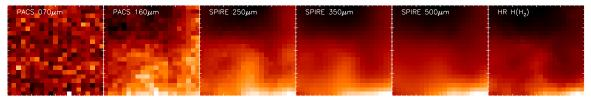


Source Number:371Source Name:HGBS\_J041814.7+273731RA,Dec (J2000):04:18:14.727:37:31

### Spectral Energy Distribution:

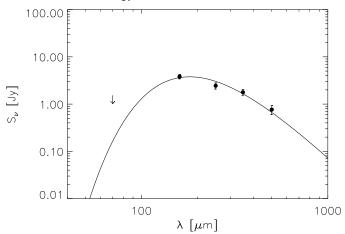


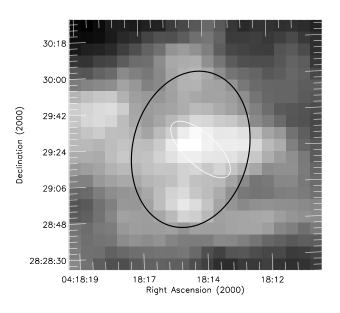


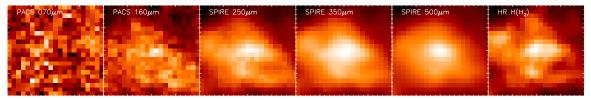


Source Number:372Source Name:HGBS\_J041814.9+282923RA,Dec (J2000):04:18:14.928:29:23

### Spectral Energy Distribution:

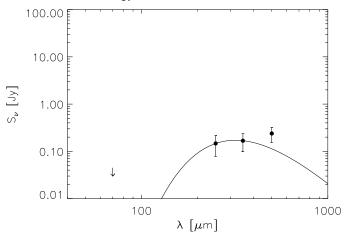


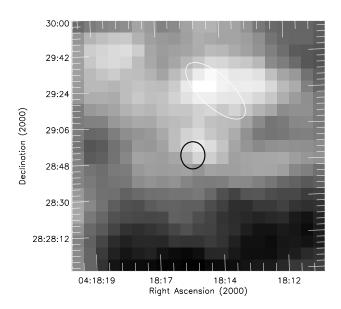


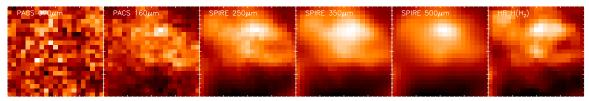


Source Number:373Source Name:HGBS\_J041815.5+282851RA,Dec (J2000):04:18:15.528:28:51

### Spectral Energy Distribution:

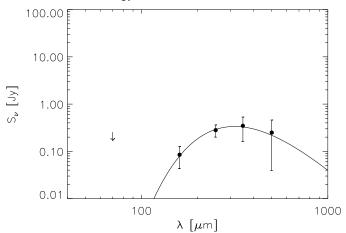


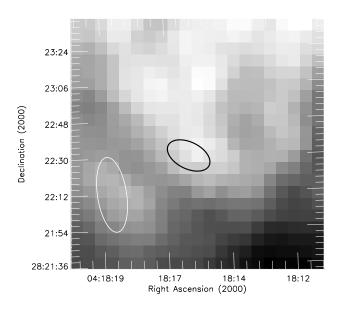


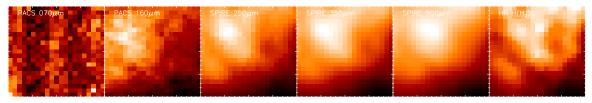


Source Number:374Source Name:HGBS\_J041816.0+282230RA,Dec (J2000):04:18:16.028:22:30

## Spectral Energy Distribution:

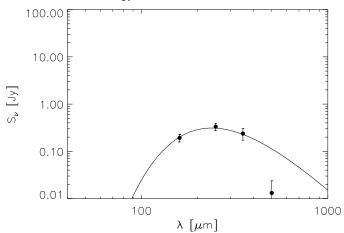


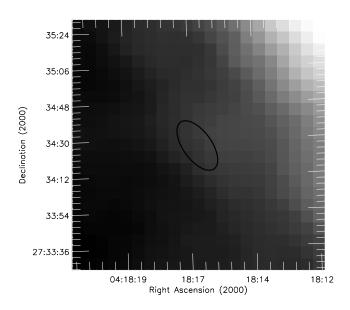


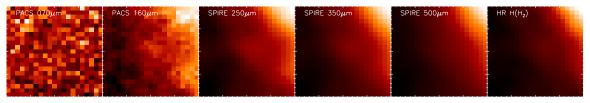


Source Number:375Source Name:HGBS\_J041816.5+273426RA,Dec (J2000):04:18:16.527:34:26

### Spectral Energy Distribution:

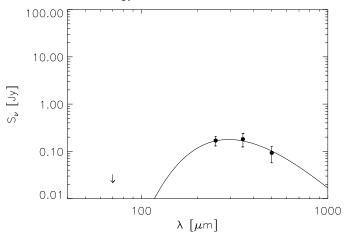


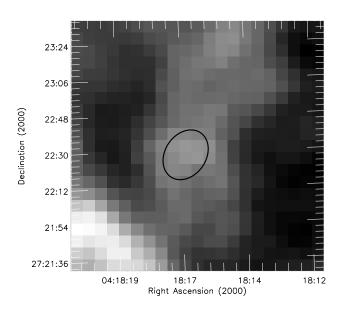


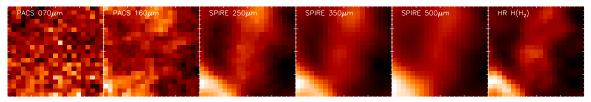


Source Number:376Source Name:HGBS\_J041816.7+272228RA,Dec (J2000):04:18:16.727:22:28

### Spectral Energy Distribution:





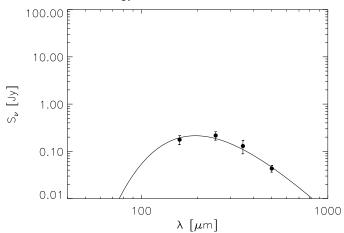


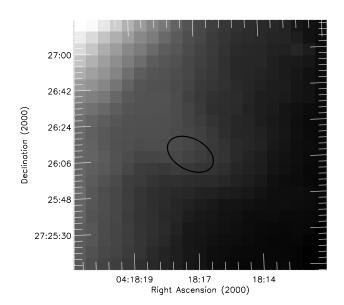
 Source Number:
 377


 Source Name:
 HGBS\_J041817.0+272608

 RA,Dec (J2000):
 04:18:17.0
 27:26:08

### Spectral Energy Distribution:

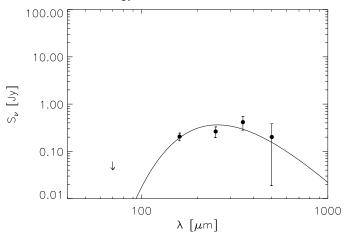


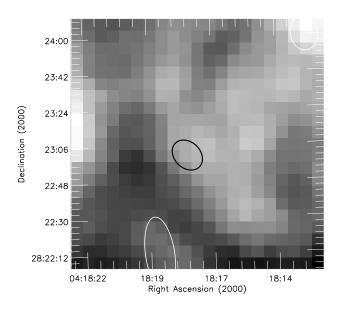


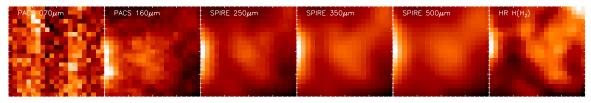


Source Number:378Source Name:HGBS\_J041817.8+282301RA,Dec (J2000):04:18:17.828:23:01

## Spectral Energy Distribution:

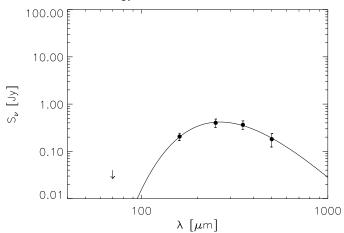


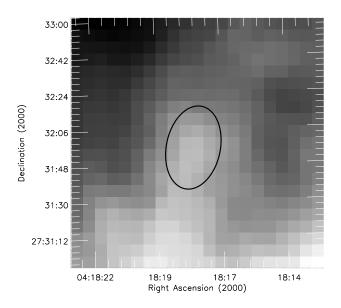


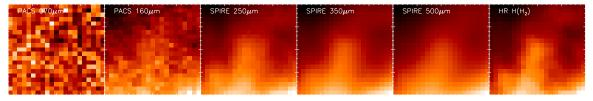


Source Number:379Source Name:HGBS\_J041817.8+273156RA,Dec (J2000):04:18:17.827:31:56

### Spectral Energy Distribution:

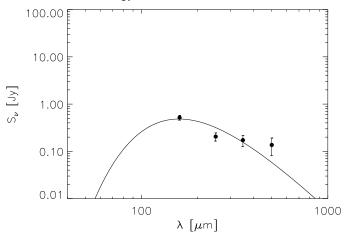


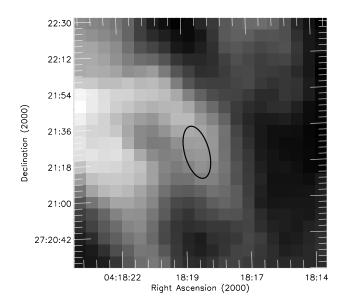


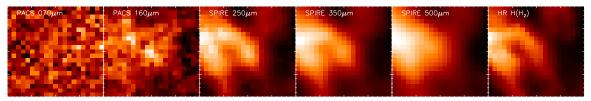


Source Number:380Source Name:HGBS\_J041818.7+272123RA,Dec (J2000):04:18:18.727:21:23

### Spectral Energy Distribution:

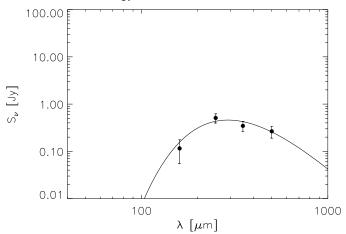


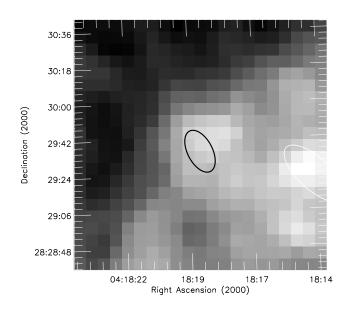


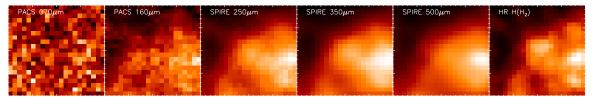


Source Number:381Source Name:HGBS\_J041818.8+282935RA,Dec (J2000):04:18:18.828:29:35

### Spectral Energy Distribution:





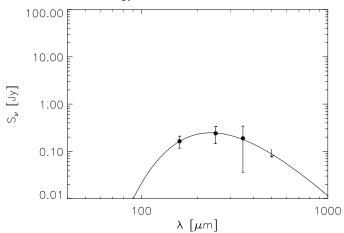


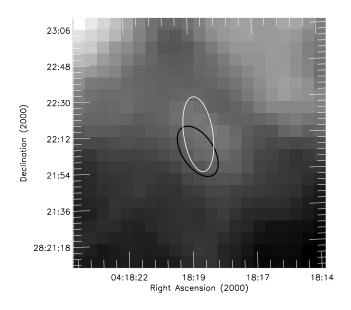
 Source Number:
 382

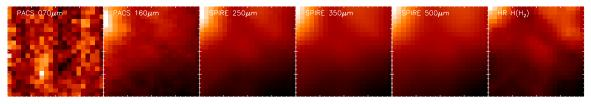
 Source Name:
 HGBS\_J041818.9+282203

 RA,Dec (J2000):
 04:18:18.9
 28:22:03

### Spectral Energy Distribution:

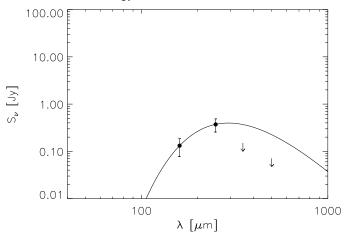


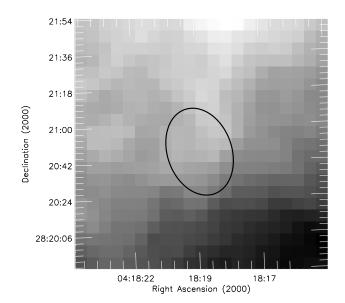





Source Number:383Source Name:HGBS\_J041819.1+282046RA,Dec (J2000):04:18:19.128:20:46

### Spectral Energy Distribution:

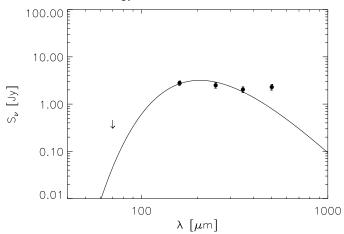


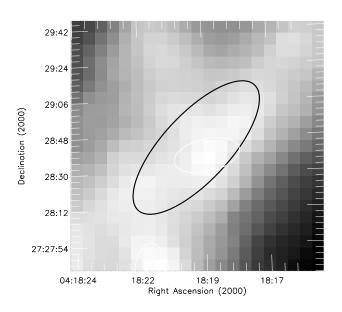


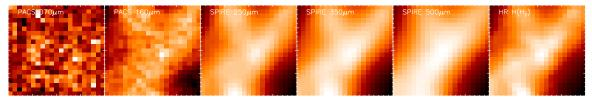


Source Number:384Source Name:HGBS\_J041819.5+272842RA,Dec (J2000):04:18:19.527:28:42

## Spectral Energy Distribution:

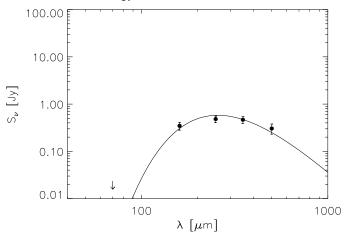


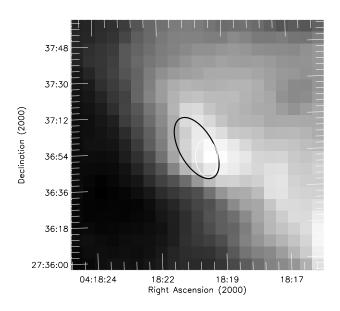


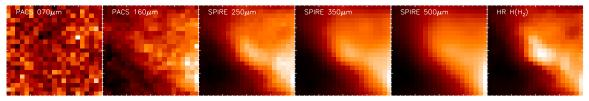


Source Number:385Source Name:HGBS\_J041820.2+273655RA,Dec (J2000):04:18:20.227:36:55

### Spectral Energy Distribution:

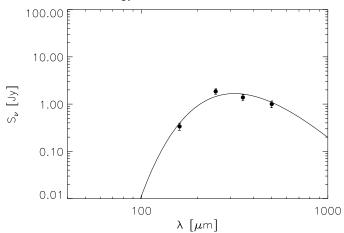


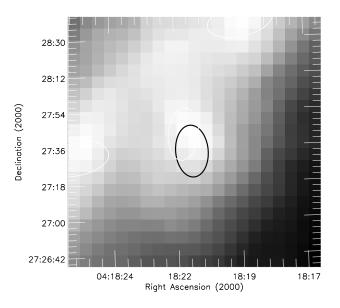


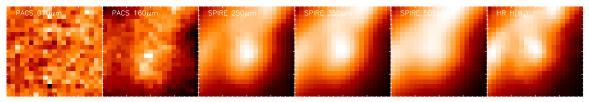


Source Number:386Source Name:HGBS\_J041821.0+272733RA,Dec (J2000):04:18:21.027:27:33

### Spectral Energy Distribution:

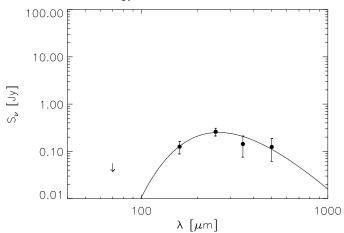


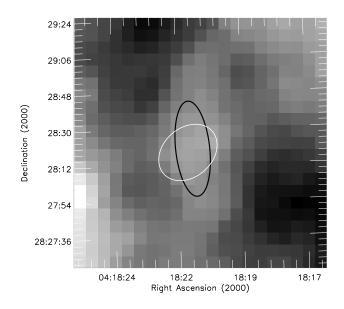


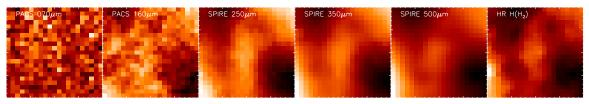


Source Number:387Source Name:HGBS\_J041821.1+282819RA,Dec (J2000):04:18:21.128:28:19

### Spectral Energy Distribution:

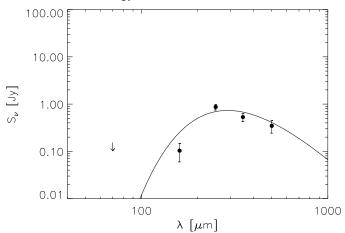


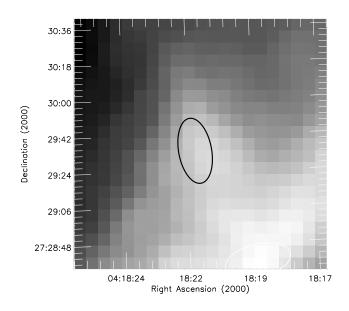


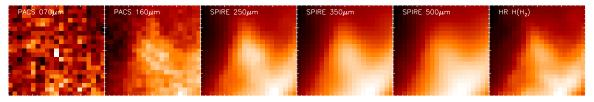


Source Number:388Source Name:HGBS\_J041821.3+272934RA,Dec (J2000):04:18:21.327:29:34

### Spectral Energy Distribution:

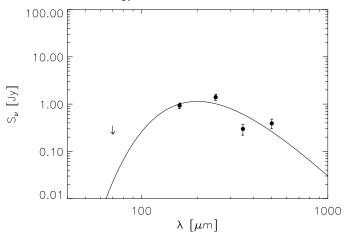


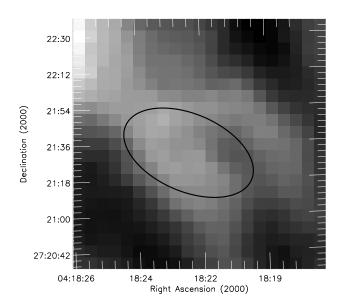


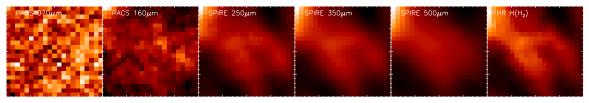


Source Number:389Source Name:HGBS\_J041822.1+272131RA,Dec (J2000):04:18:22.127:21:31

### Spectral Energy Distribution:

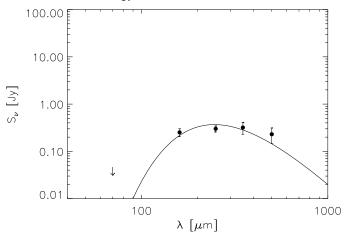


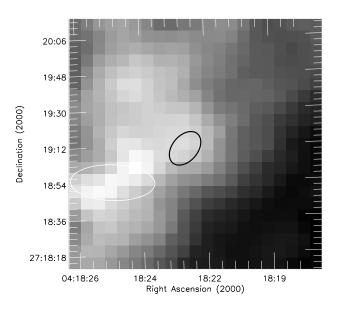


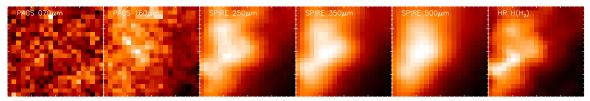


Source Number:390Source Name:HGBS\_J041822.4+271910RA,Dec (J2000):04:18:22.427:19:10

### Spectral Energy Distribution:

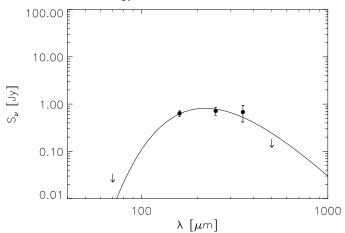


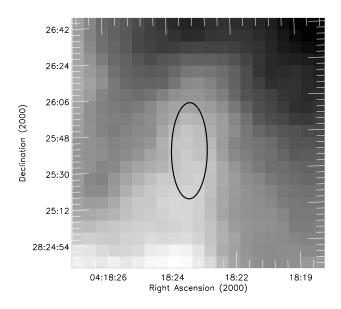


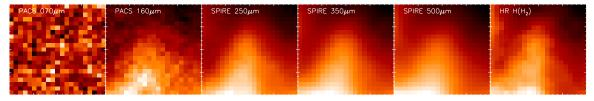


Source Number:391Source Name:HGBS\_J041823.3+282539RA,Dec (J2000):04:18:23.328:25:39

### Spectral Energy Distribution:

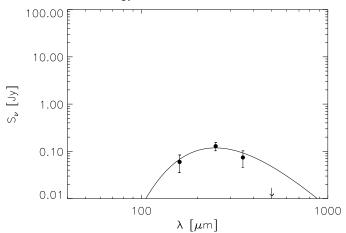


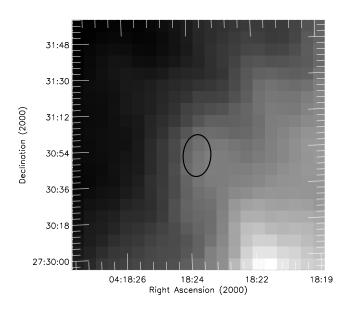


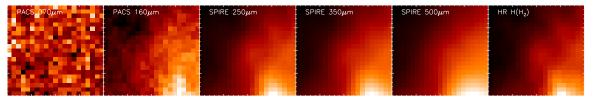


Source Number:392Source Name:HGBS\_J041823.7+273050RA,Dec (J2000):04:18:23.727:30:50

### Spectral Energy Distribution:





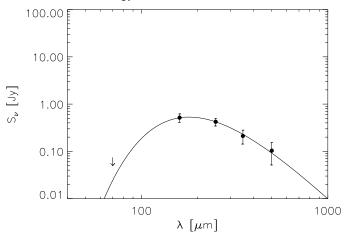


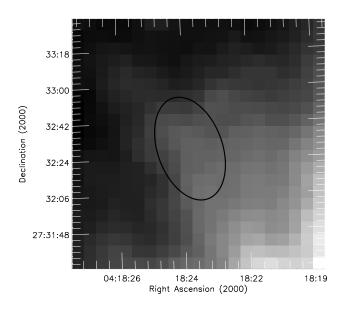
 Source Number:
 393

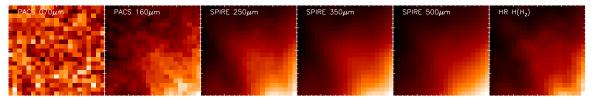
 Source Name:
 HGBS\_J041823.8+273228

 RA,Dec (J2000):
 04:18:23.8
 27:32:28

### Spectral Energy Distribution:

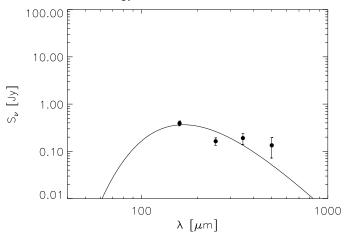


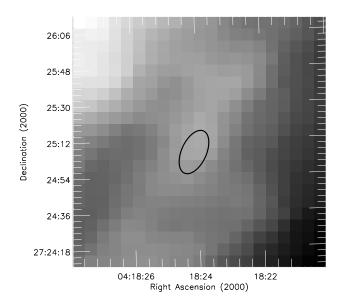


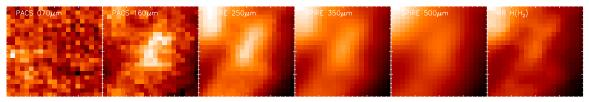


Source Number:394Source Name:HGBS\_J041824.1+272505RA,Dec (J2000):04:18:24.127:25:05

### Spectral Energy Distribution:

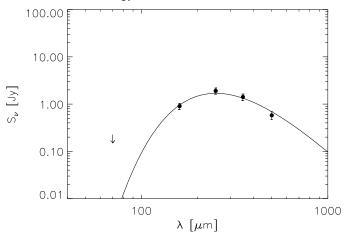


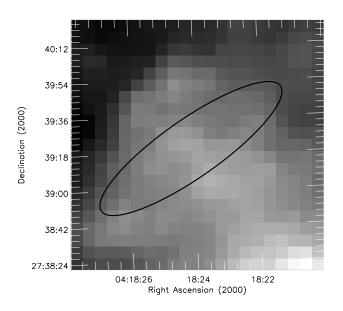


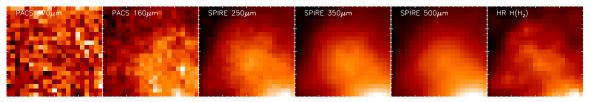


Source Number:395Source Name:HGBS\_J041824.2+273920RA,Dec (J2000):04:18:24.227:39:20

### Spectral Energy Distribution:

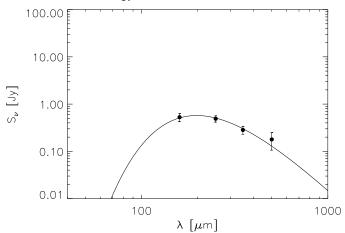


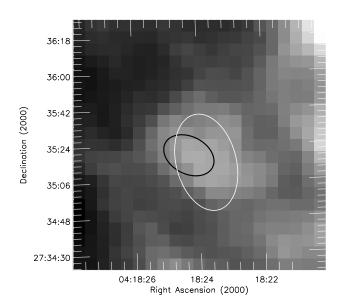


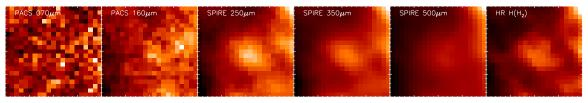


Source Number:396Source Name:HGBS\_J041824.4+273518RA,Dec (J2000):04:18:24.427:35:18

### Spectral Energy Distribution:

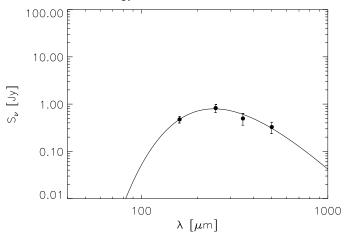


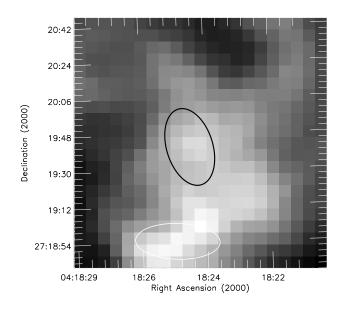


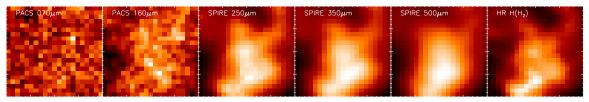


Source Number:397Source Name:HGBS\_J041824.6+271941RA,Dec (J2000):04:18:24.627:19:41

### Spectral Energy Distribution:

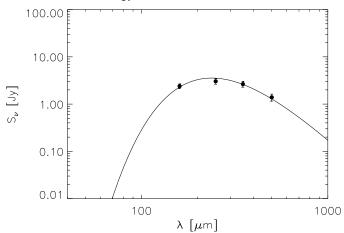


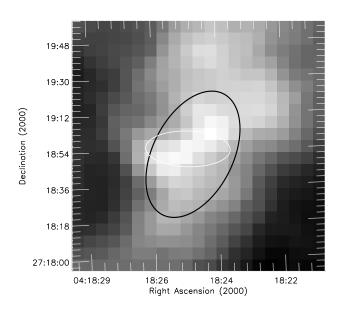


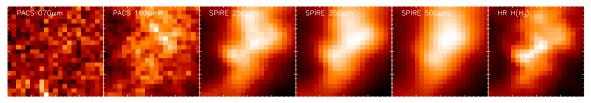


Source Number:398Source Name:HGBS\_J041824.9+271851RA,Dec (J2000):04:18:24.927:18:51

### Spectral Energy Distribution:

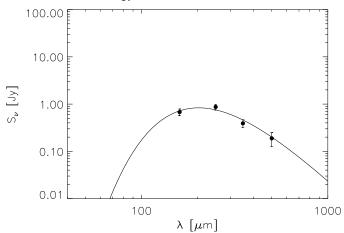


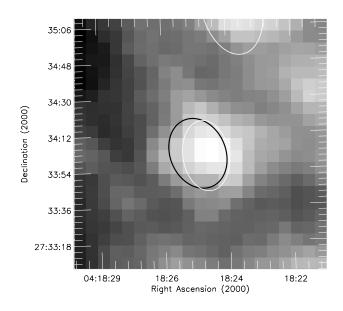


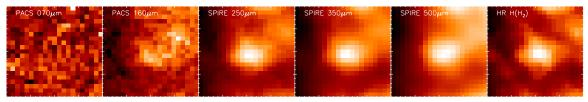


Source Number:399Source Name:HGBS\_J041825.1+273402RA,Dec (J2000):04:18:25.127:34:02

### Spectral Energy Distribution:

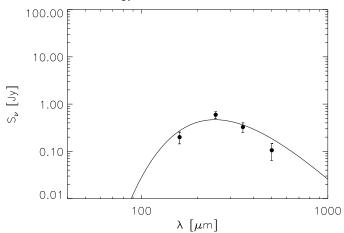


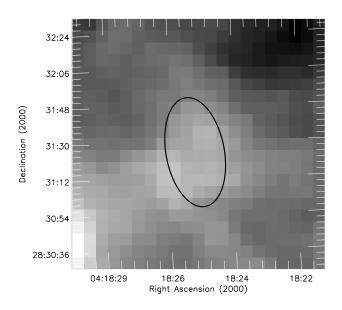


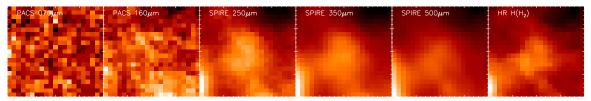


Source Number:400Source Name:HGBS\_J041825.5+283124RA,Dec (J2000):04:18:25.528:31:24

### Spectral Energy Distribution:

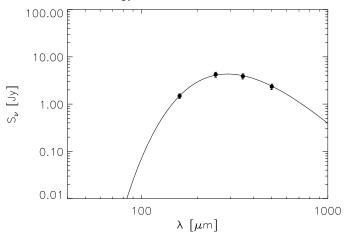


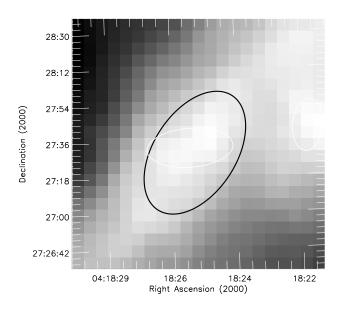


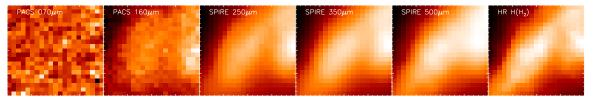


Source Number:401Source Name:HGBS\_J041825.6+272730RA,Dec (J2000):04:18:25.627:27:30

### Spectral Energy Distribution:

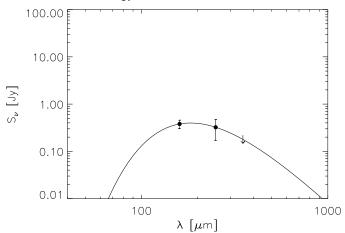


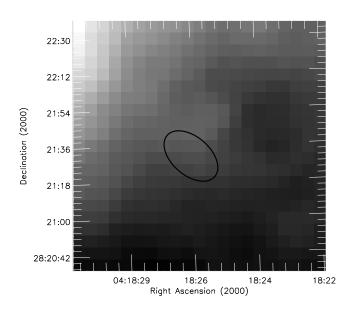





Source Number:402Source Name:HGBS\_J041826.5+282130RA,Dec (J2000):04:18:26.528:21:30

### Spectral Energy Distribution:





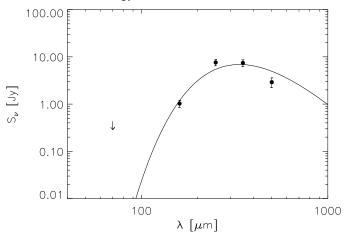


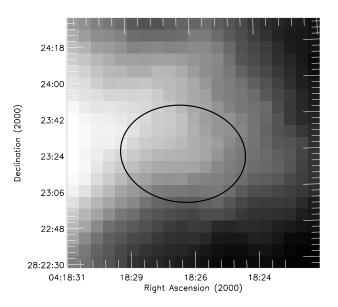
 Source Number:
 403

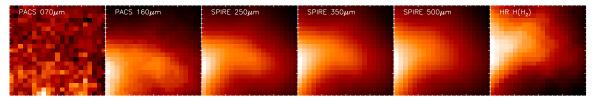
 Source Name:
 HGBS\_J041826.8+282323

 RA,Dec (J2000):
 04:18:26.8
 28:23:23

### Spectral Energy Distribution:

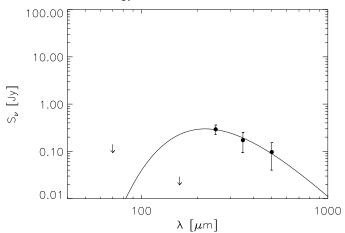


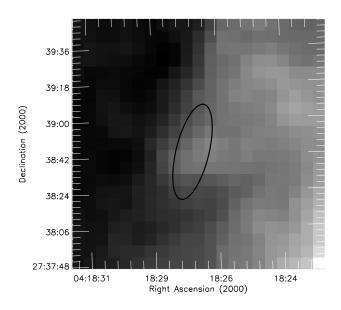


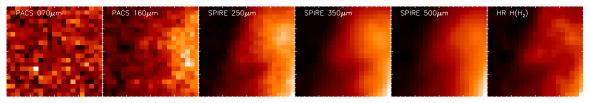


Source Number:404Source Name:HGBS\_J041827.4+273843RA,Dec (J2000):04:18:27.427:38:43

### Spectral Energy Distribution:





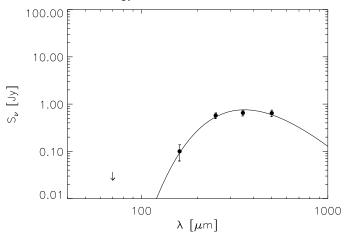


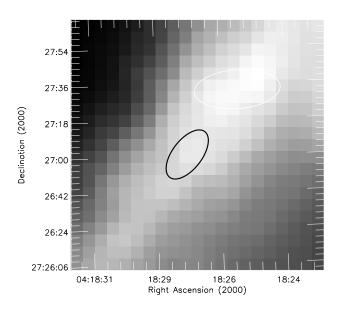
 Source Number:
 405

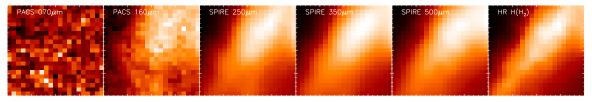
 Source Name:
 HGBS\_J041827.7+272700

 RA,Dec (J2000):
 04:18:27.7
 27:27:00

### Spectral Energy Distribution:

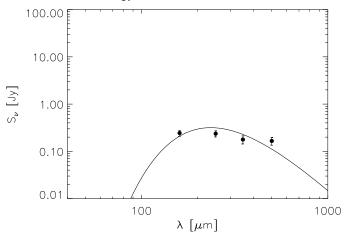


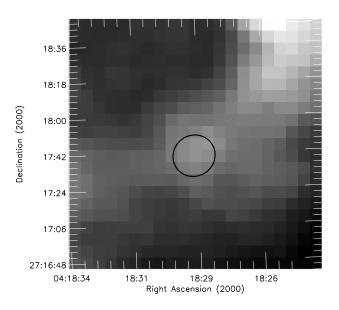


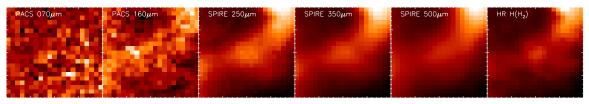


Source Number:406Source Name:HGBS\_J041829.0+271740RA,Dec (J2000):04:18:29.027:17:40

### Spectral Energy Distribution:

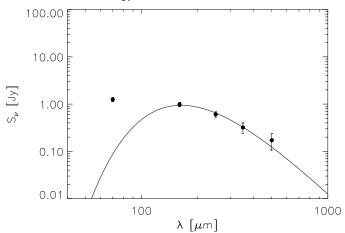


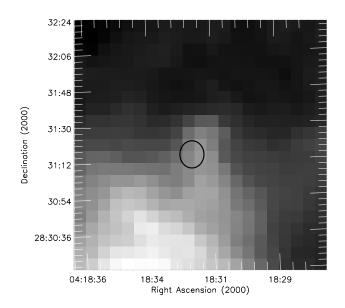




Source Number:407Source Name:HGBS\_J041832.0+283115RA,Dec (J2000):04:18:32.028:31:15

### Spectral Energy Distribution:

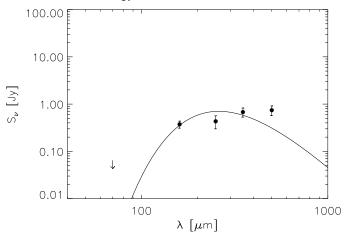


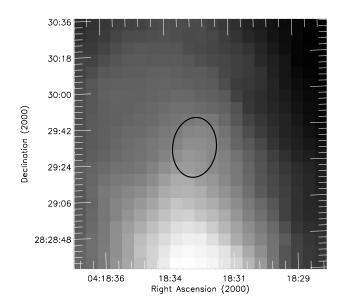


PACS 070µm	PACS 160µm	SPIRE 250 $\mu$ m	SPIRE 350 $\mu$ m	SPIRE 500 $\mu$ m	HR H(H <sub>2</sub> )

Source Number:408Source Name:HGBS\_J041832.6+282931RA,Dec (J2000):04:18:32.628:29:31

### Spectral Energy Distribution:

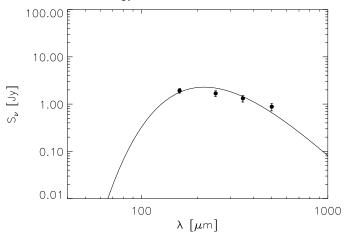


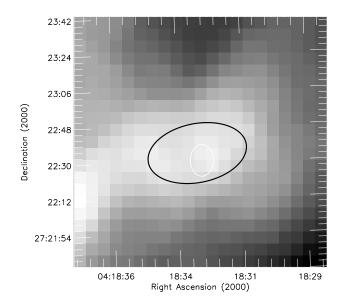


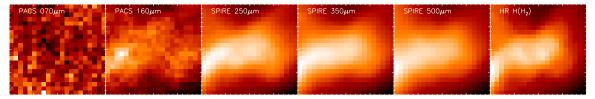
PACS 070µm	PACS 160µm	SPIRE 250µm	SPIRE 350µm	SPIRE 500µm	HR H(H <sub>2</sub> )

Source Number:409Source Name:HGBS\_J041832.9+272234RA,Dec (J2000):04:18:32.927:22:34

### Spectral Energy Distribution:

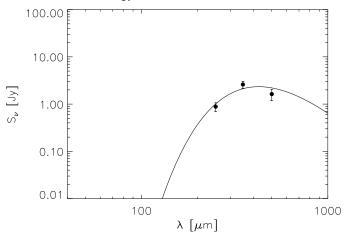


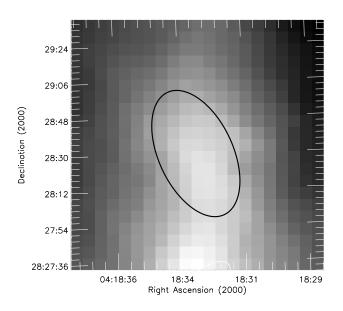


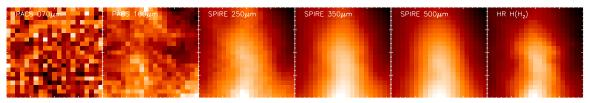


Source Number:410Source Name:HGBS\_J041833.0+282829RA,Dec (J2000):04:18:33.028:28:29

### Spectral Energy Distribution:

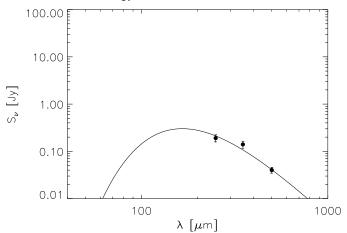


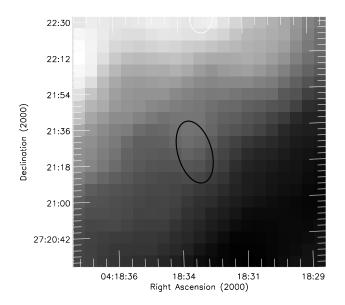


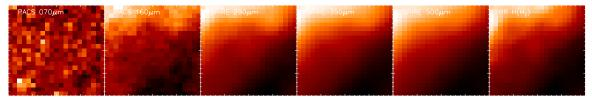


Source Number:411Source Name:HGBS\_J041833.1+272123RA,Dec (J2000):04:18:33.127:21:23

### Spectral Energy Distribution:

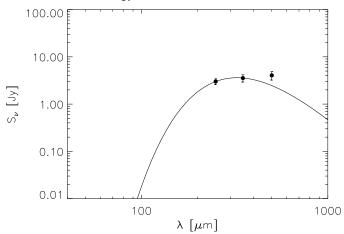


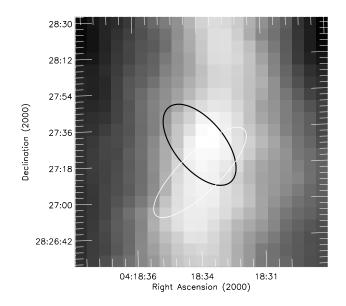





Source	Number:	412	
Source	Name:	HGBS_J0418	33.6+282727
RA,Dec	(J2000):	04:18:33.6	28:27:27

# Spectral Energy Distribution:

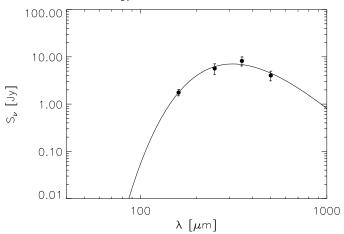


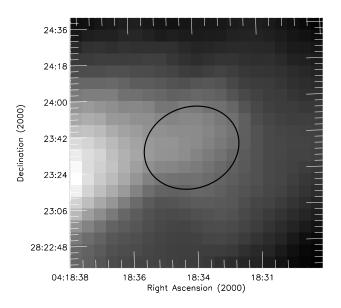


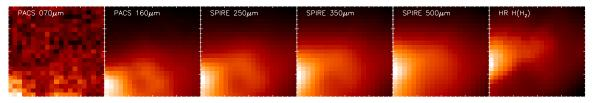


Source Number:413Source Name:HGBS\_J041833.7+282335RA,Dec (J2000):04:18:33.728:23:35

### Spectral Energy Distribution:

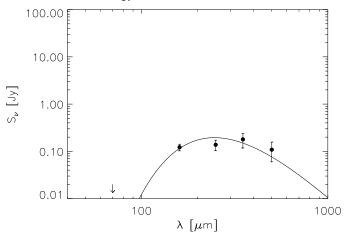


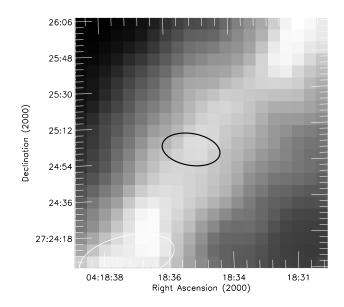


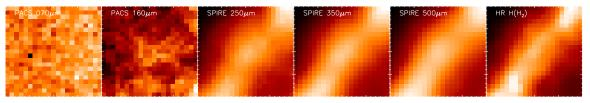


Source Number:414Source Name:HGBS\_J041835.1+272500RA,Dec (J2000):04:18:35.127:25:00

### Spectral Energy Distribution:

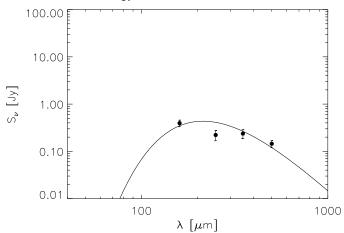


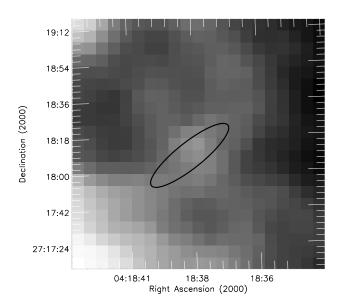


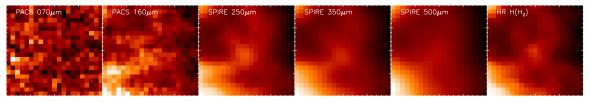


Source Number:415Source Name:HGBS\_J041838.6+271808RA,Dec (J2000):04:18:38.627:18:08

### Spectral Energy Distribution:

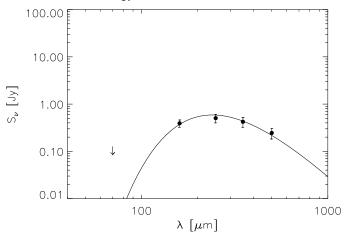


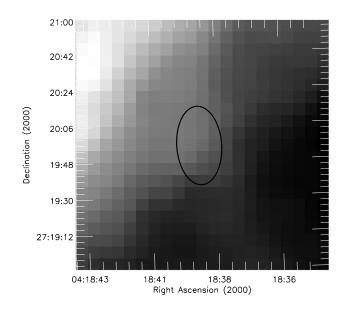


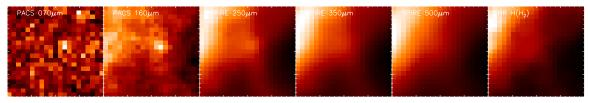


Source Number:416Source Name:HGBS\_J041839.0+271955RA,Dec (J2000):04:18:39.027:19:55

### Spectral Energy Distribution:

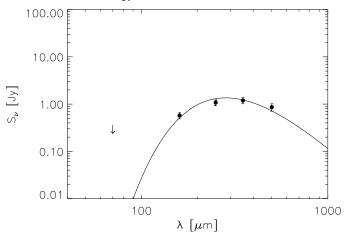


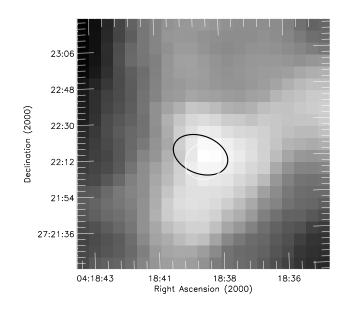


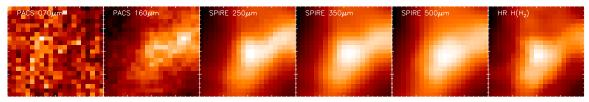


Source Number:417Source Name:HGBS\_J041839.2+272213RA,Dec (J2000):04:18:39.227:22:13

### Spectral Energy Distribution:

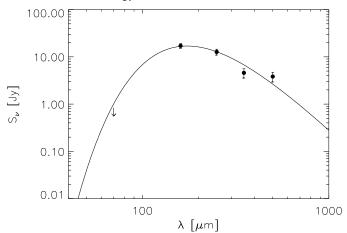


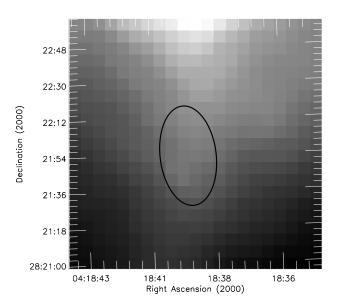


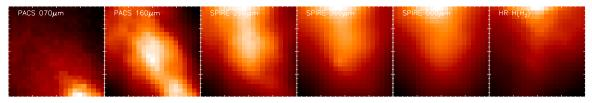


Source Number:418Source Name:HGBS\_J041839.5+282153RA,Dec (J2000):04:18:39.528:21:53

### Spectral Energy Distribution:

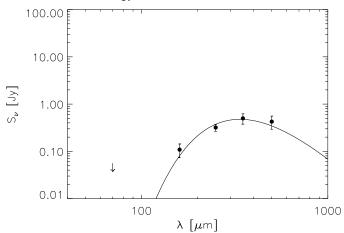


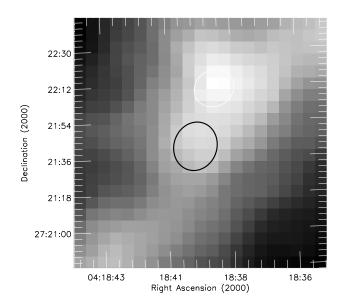


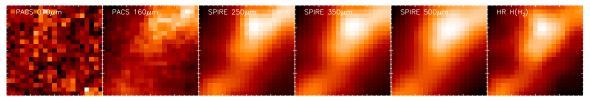


Source Number:419Source Name:HGBS\_J041839.8+272141RA,Dec (J2000):04:18:39.827:21:41

### Spectral Energy Distribution:

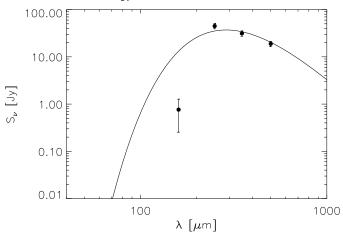


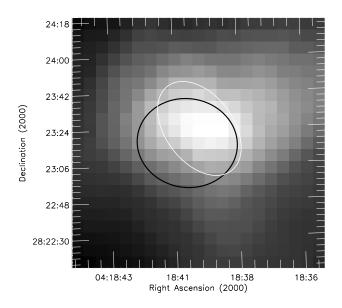


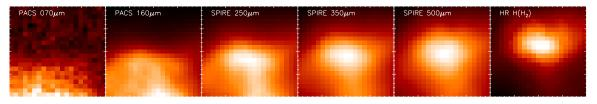


Source Number:420Source Name:HGBS\_J041840.3+282316RA,Dec (J2000):04:18:40.328:23:16

### Spectral Energy Distribution:

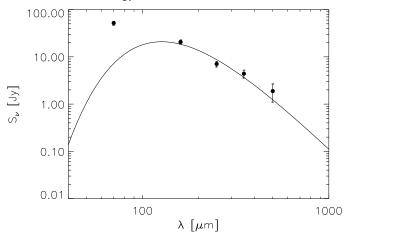


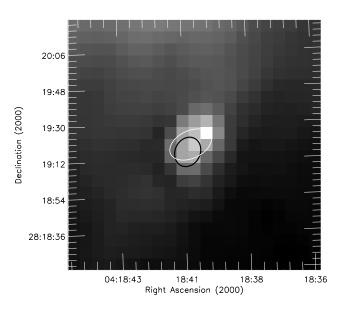





Source Number:421Source Name:HGBS\_J041840.7+281916RA,Dec (J2000):04:18:40.728:19:16

### Spectral Energy Distribution:

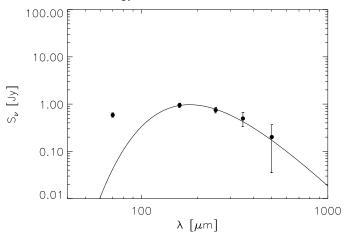


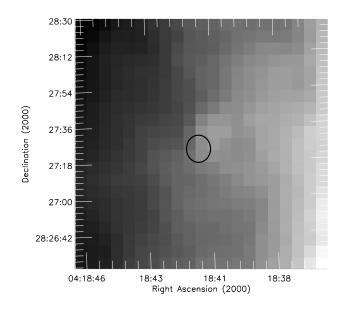


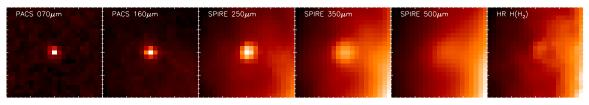


Source Number:422Source Name:HGBS\_J041841.3+282724RA,Dec (J2000):04:18:41.328:27:24

### Spectral Energy Distribution:

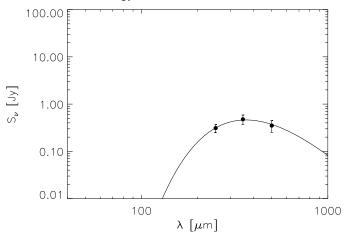


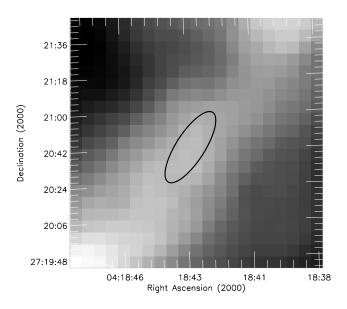


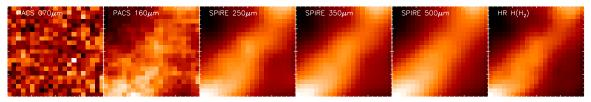


Source Number:423Source Name:HGBS\_J041843.1+272043RA,Dec (J2000):04:18:43.127:20:43

### Spectral Energy Distribution:

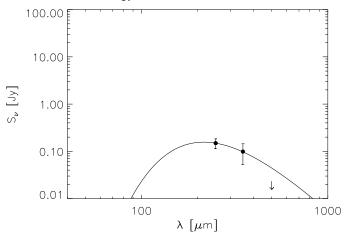


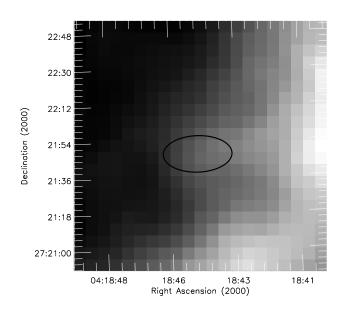


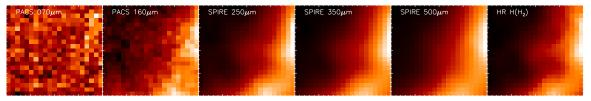


Source Number:424Source Name:HGBS\_J041844.6+272147RA,Dec (J2000):04:18:44.627:21:47

### Spectral Energy Distribution:

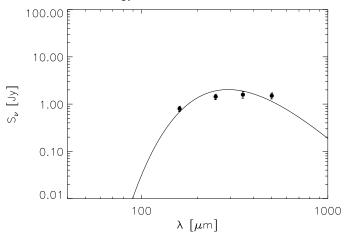


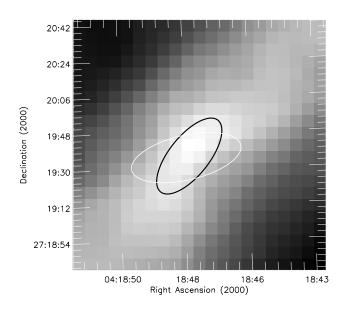


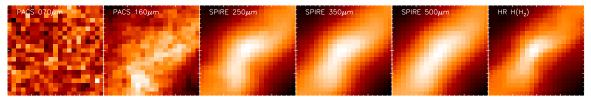


Source Number:425Source Name:HGBS\_J041847.8+271936RA,Dec (J2000):04:18:47.8Q7:19:36

### Spectral Energy Distribution:

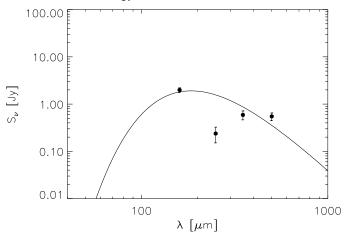


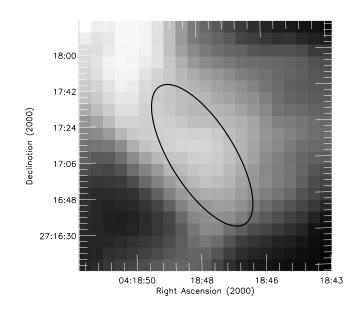


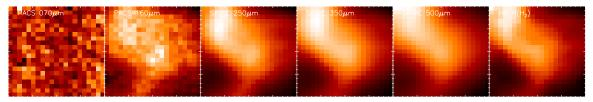


Source Number:426Source Name:HGBS\_J041847.9+271708RA,Dec (J2000):04:18:47.927:17:08

### Spectral Energy Distribution:

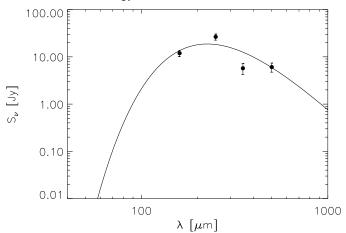


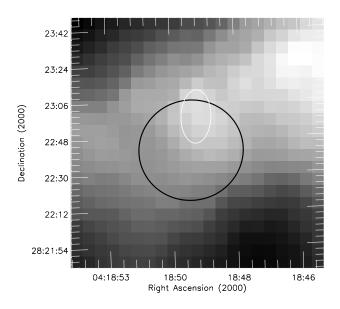


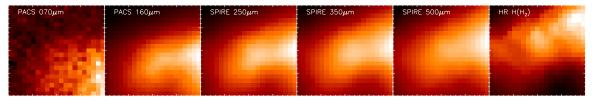


Source Number:	427
Source Name:	HGBS_J041849.7+282241
RA,Dec (J2000):	04:18:49.7 28:22:41

# Spectral Energy Distribution:

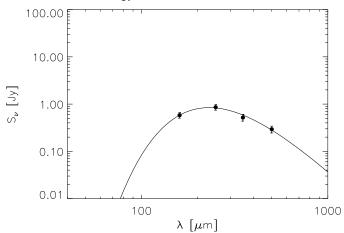


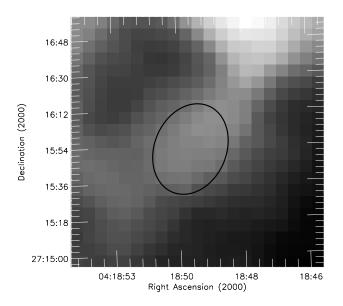


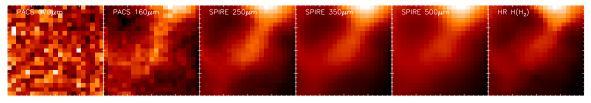


Source Number:428Source Name:HGBS\_J041850.0+271552RA,Dec (J2000):04:18:50.027:15:52

### Spectral Energy Distribution:

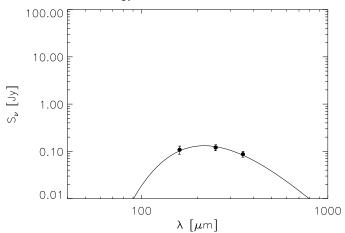


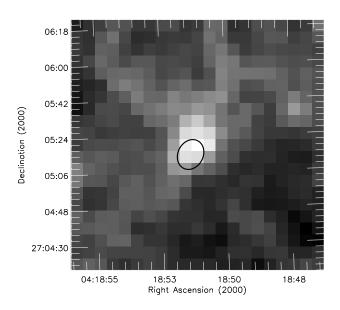





Source Number:429Source Name:HGBS\_J041851.7+270514RA,Dec (J2000):04:18:51.727:05:14

### Spectral Energy Distribution:





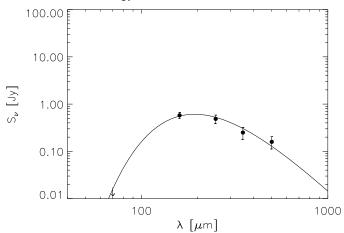


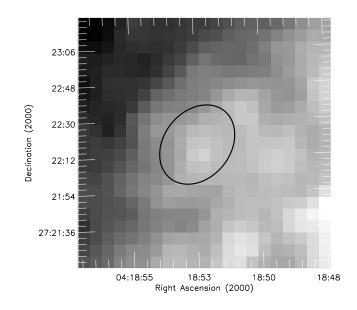
 Source Number:
 430

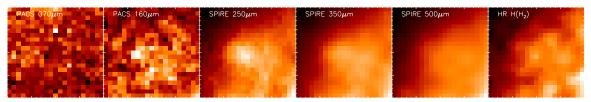
 Source Name:
 HGBS\_J041852.8+272217

 RA,Dec (J2000):
 04:18:52.8
 27:22:17

### Spectral Energy Distribution:

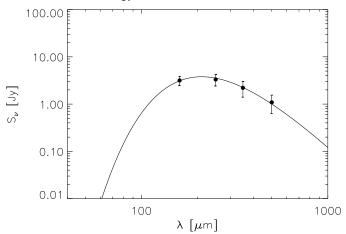


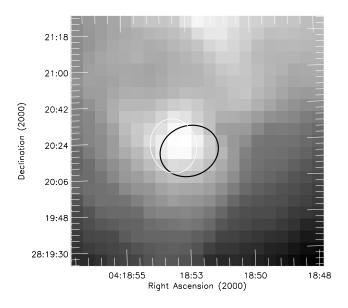


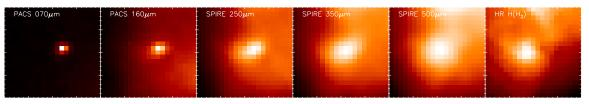


Source Number:431Source Name:HGBS\_J041852.8+282019RA,Dec (J2000):04:18:52.828:20:19

### Spectral Energy Distribution:

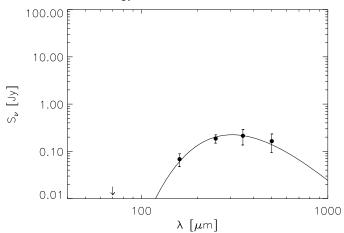


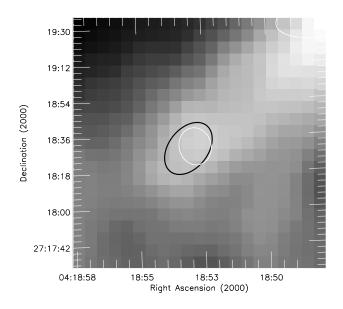


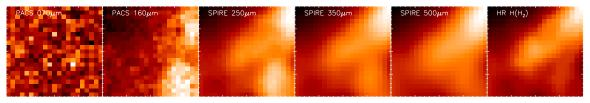


Source Number:432Source Name:HGBS\_J041853.4+271829RA,Dec (J2000):04:18:53.427:18:29

### Spectral Energy Distribution:

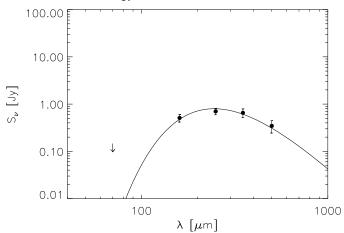


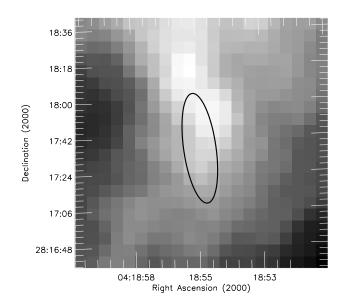


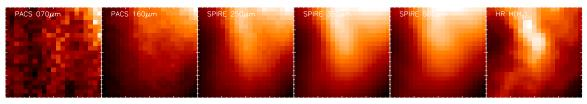


Source Number:433Source Name:HGBS\_J041855.1+281736RA,Dec (J2000):04:18:55.128:17:36

### Spectral Energy Distribution:

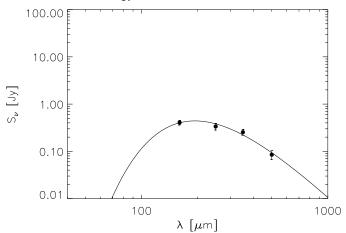


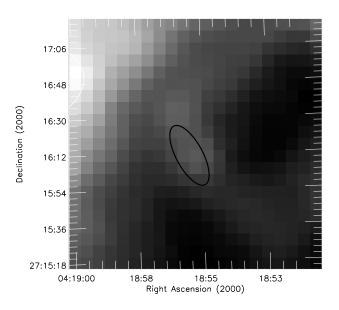





Source Number:434Source Name:HGBS\_J041855.7+271610RA,Dec (J2000):04:18:55.727:16:10

### Spectral Energy Distribution:

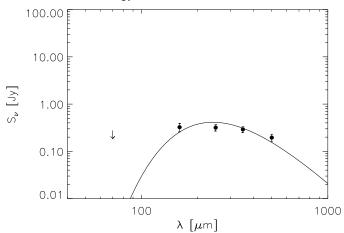


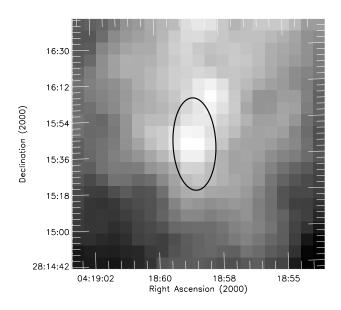


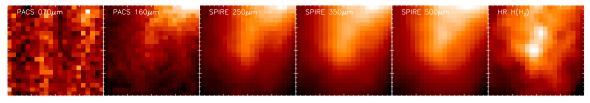


Source Number:435Source Name:HGBS\_J041858.6+281541RA,Dec (J2000):04:18:58.628:15:41

### Spectral Energy Distribution:

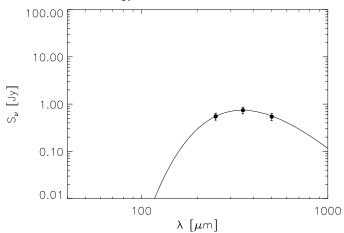


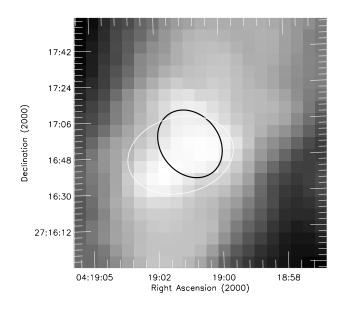


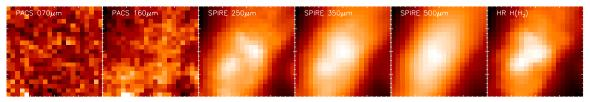


Source Number:436Source Name:HGBS\_J041901.1+271654RA,Dec (J2000):04:19:01.127:16:54

### Spectral Energy Distribution:

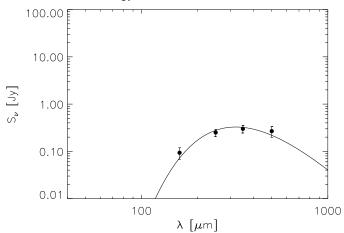


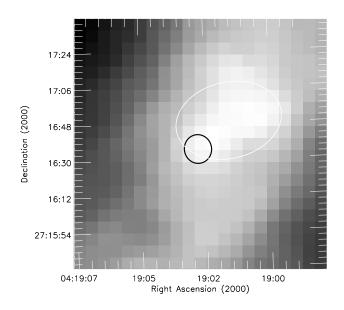


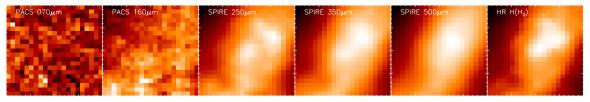


Source Number:437Source Name:HGBS\_J041902.7+271634RA,Dec (J2000):04:19:02.727:16:34

### Spectral Energy Distribution:

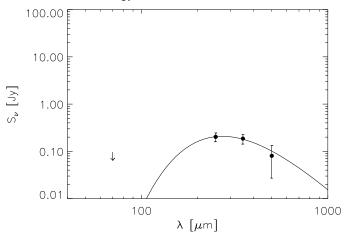


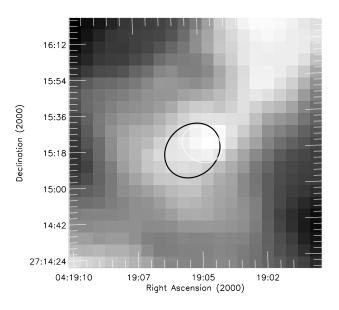


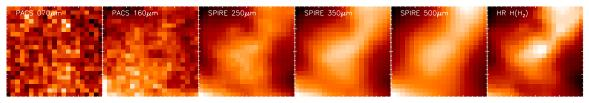


Source Number:438Source Name:HGBS\_J041905.1+271517RA,Dec (J2000):04:19:05.127:15:17

### Spectral Energy Distribution:

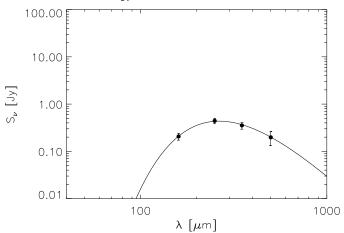


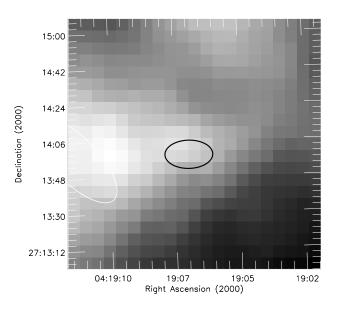


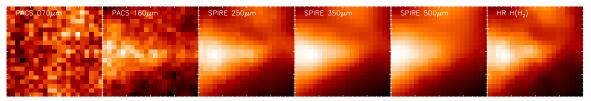


Source Number:439Source Name:HGBS\_J041906.7+271359RA,Dec (J2000):04:19:06.727:13:59

### Spectral Energy Distribution:

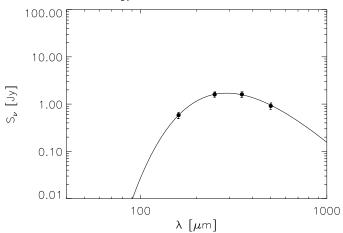


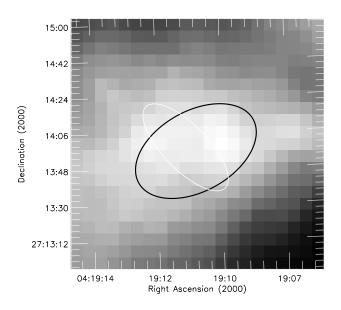


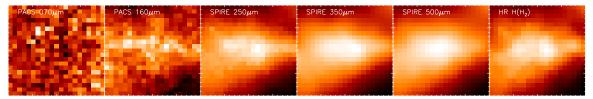


Source Number:440Source Name:HGBS\_J041910.6+271356RA,Dec (J2000):04:19:10.627:13:56

### Spectral Energy Distribution:

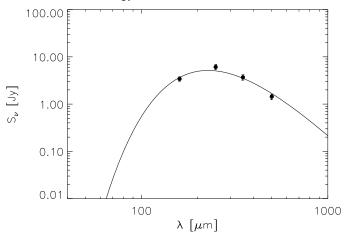


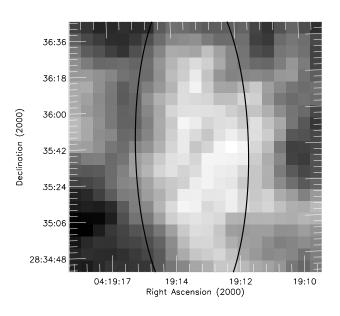


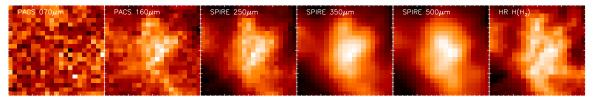


Source Number:441Source Name:HGBS\_J041913.7+283540RA,Dec (J2000):04:19:13.728:35:40

### Spectral Energy Distribution:

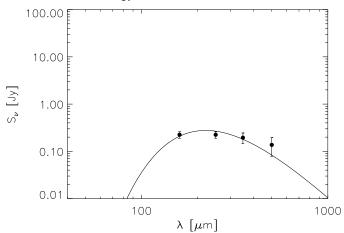


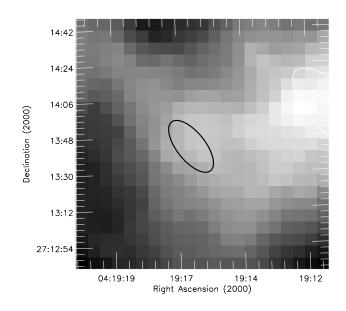


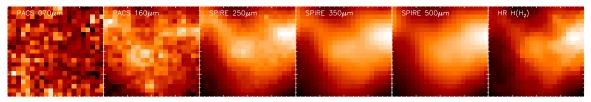


Source Number:442Source Name:HGBS\_J041916.3+271343RA,Dec (J2000):04:19:16.327:13:43

### Spectral Energy Distribution:

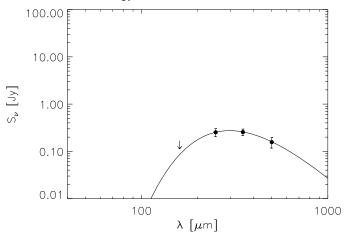


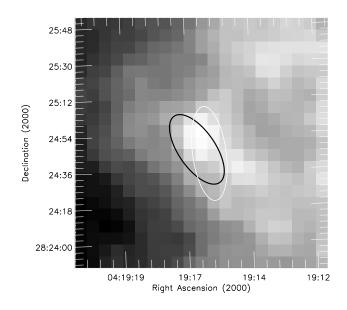


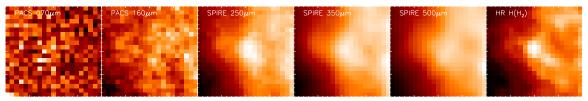


Source Number:443Source Name:HGBS\_J041916.4+282446RA,Dec (J2000):04:19:16.428:24:46

### Spectral Energy Distribution:

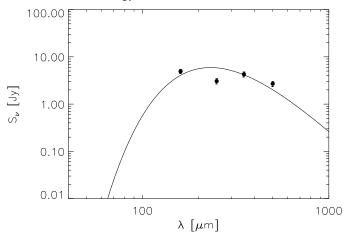


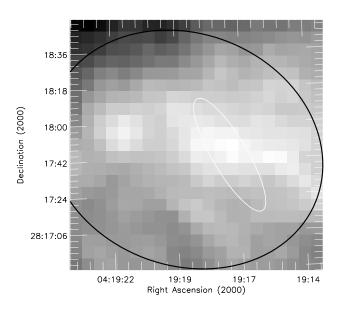


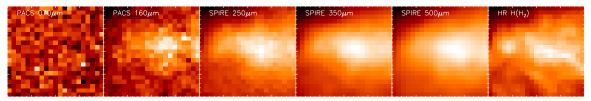


Source Number:444Source Name:HGBS\_J041918.9+281746RA,Dec (J2000):04:19:18.928:17:46

### Spectral Energy Distribution:

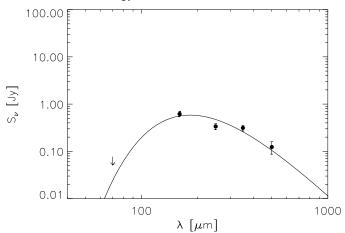


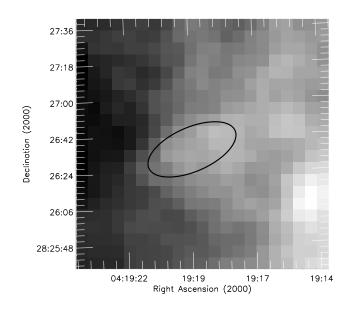


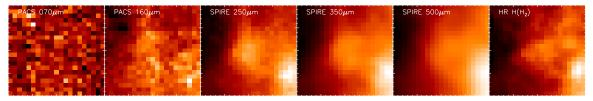


Source Number:445Source Name:HGBS\_J041919.1+282635RA,Dec (J2000):04:19:19.128:26:35

### Spectral Energy Distribution:

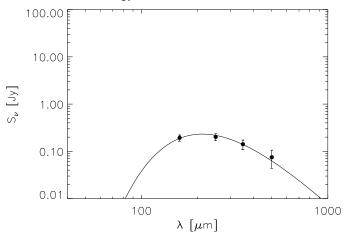


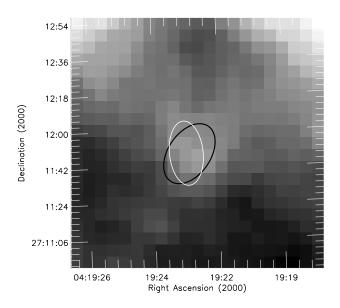





Source Number:446Source Name:HGBS\_J041922.7+271148RA,Dec (J2000):04:19:22.727:11:48

### Spectral Energy Distribution:

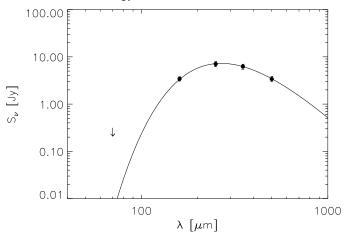


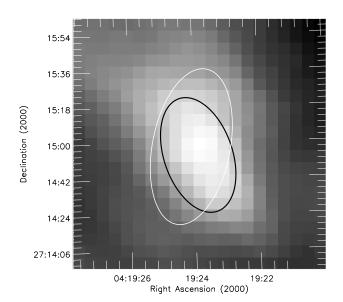


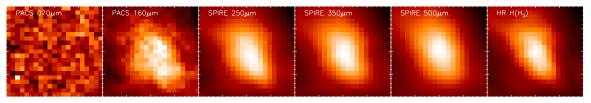


Source Number:447Source Name:HGBS\_J041923.9+271453RA,Dec (J2000):04:19:23.927:14:53

## Spectral Energy Distribution:

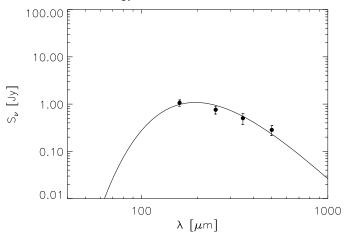


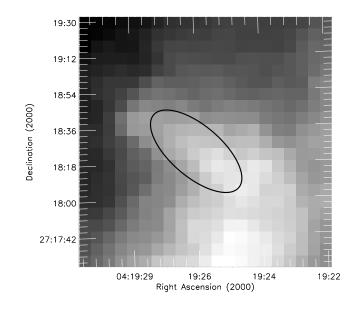


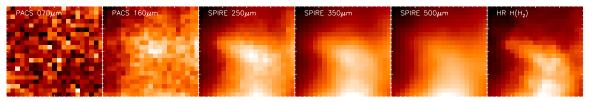


Source Number:448Source Name:HGBS\_J041926.4+271824RA,Dec (J2000):04:19:26.427:18:24

### Spectral Energy Distribution:

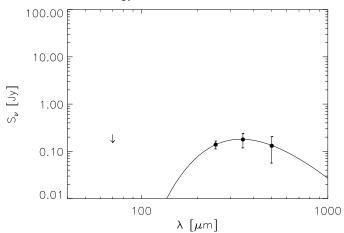


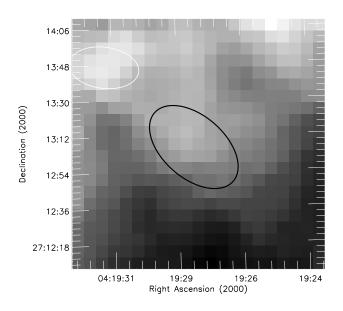


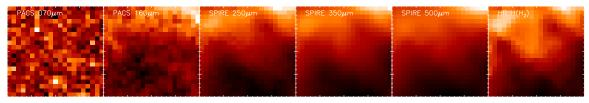


Source Number:449Source Name:HGBS\_J041928.2+271306RA,Dec (J2000):04:19:28.227:13:06

### Spectral Energy Distribution:

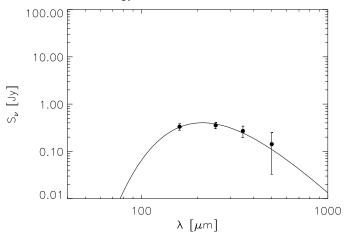


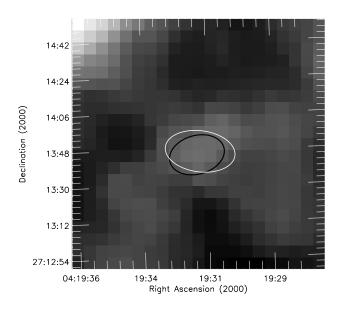





Source Number:450Source Name:HGBS\_J041931.6+271345RA,Dec (J2000):04:19:31.627:13:45

### Spectral Energy Distribution:

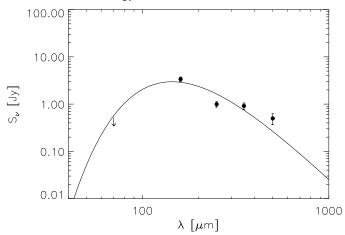


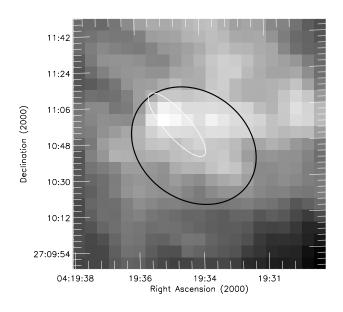


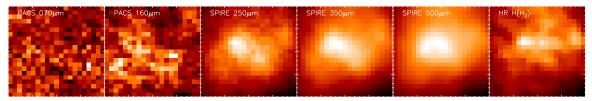


Source Number:451Source Name:HGBS\_J041933.9+271046RA,Dec (J2000):04:19:33.927:10:46

### Spectral Energy Distribution:

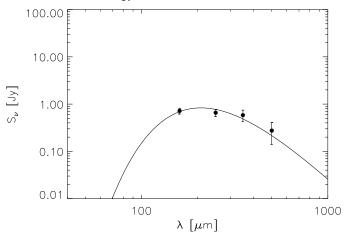


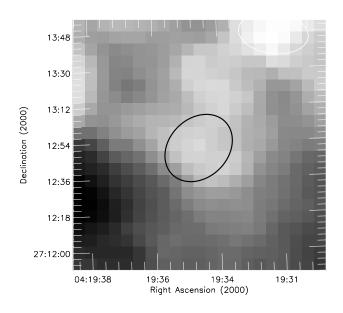





Source Number:452Source Name:HGBS\_J041934.4+271250RA,Dec (J2000):04:19:34.427:12:50

### Spectral Energy Distribution:





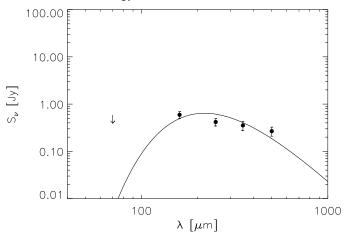


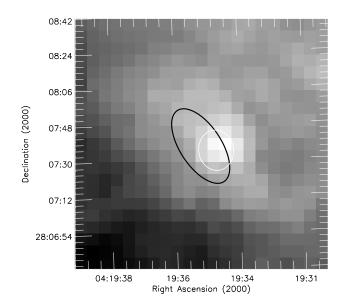
 Source Number:
 453

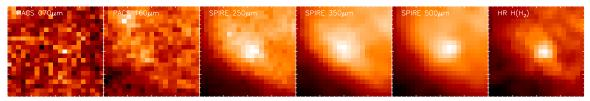
 Source Name:
 HGBS\_J041935.0+280737

 RA,Dec (J2000):
 04:19:35.0
 28:07:37

### Spectral Energy Distribution:

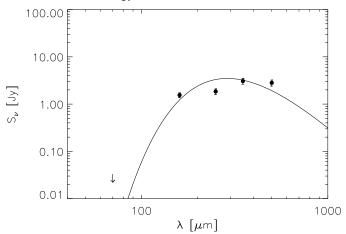


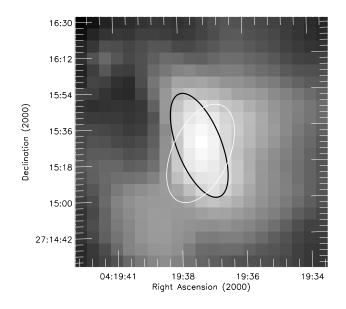


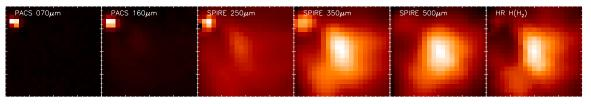


Source Number:454Source Name:HGBS\_J041937.7+271526RA,Dec (J2000):04:19:37.727:15:26

### Spectral Energy Distribution:

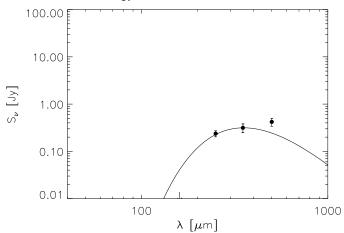


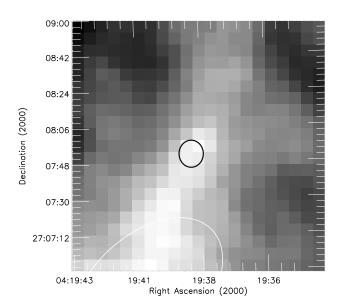


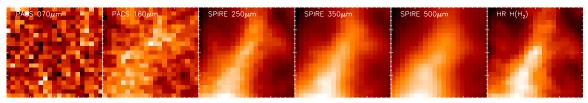


Source Number:455Source Name:HGBS\_J041938.8+270752RA,Dec (J2000):04:19:38.827:07:52

### Spectral Energy Distribution:

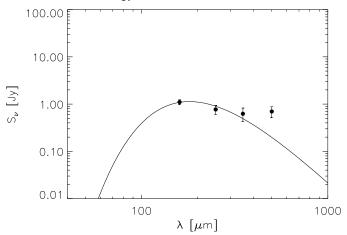


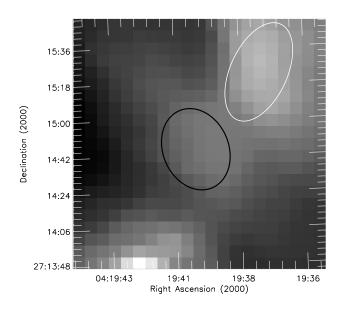




Source Number:456Source Name:HGBS\_J041940.1+271445RA,Dec (J2000):04:19:40.127:14:45

### Spectral Energy Distribution:

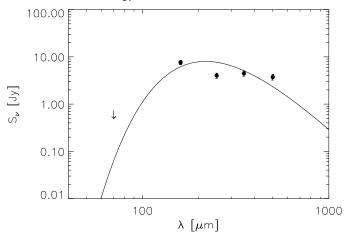


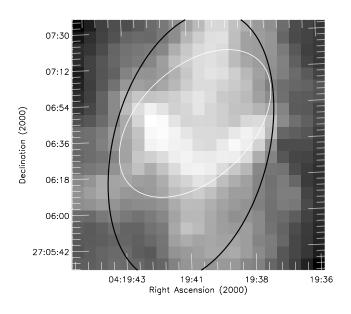


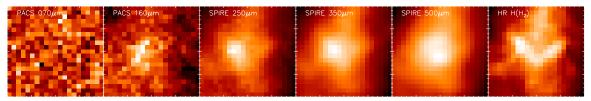
PACS 070µm	PACS 160 $\mu$ m	SPIRE 250µm	SPIRE 350 $\mu$ m	SPIRE 500 $\mu$ m	HR H(H <sub>2</sub> )

Source Number:457Source Name:HGBS\_J041940.7+270632RA,Dec (J2000):04:19:40.727:06:32

### Spectral Energy Distribution:

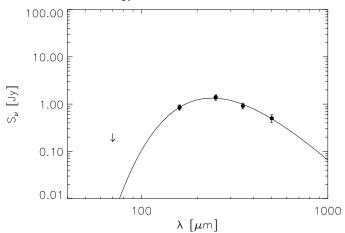


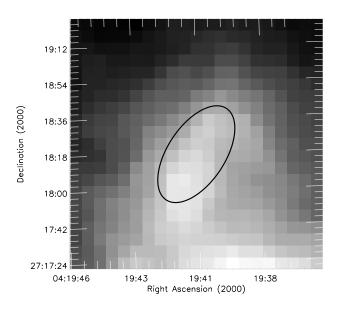


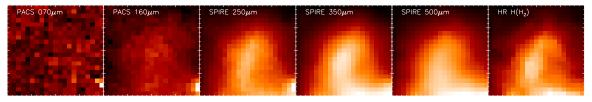


Source Number:458Source Name:HGBS\_J041940.9+271817RA,Dec (J2000):04:19:40.927:18:17

### Spectral Energy Distribution:

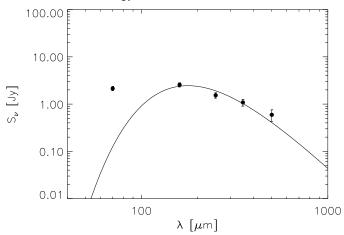


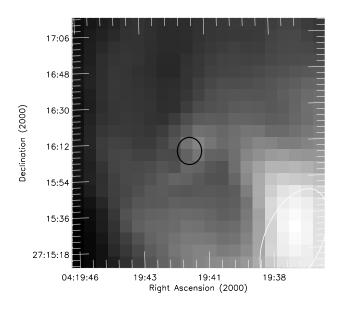


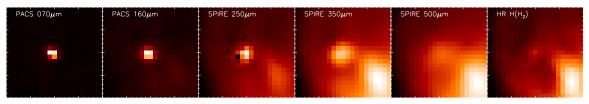


Source Number:459Source Name:HGBS\_J041941.4+271607RA,Dec (J2000):04:19:41.427:16:07

### Spectral Energy Distribution:

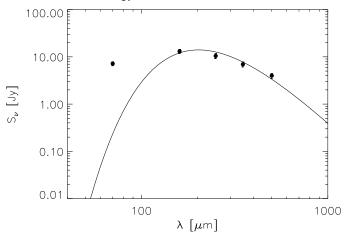


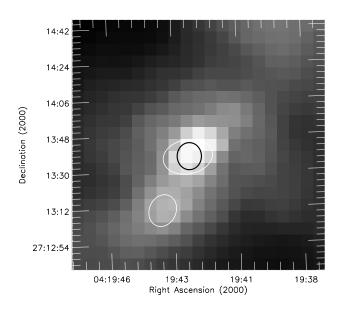


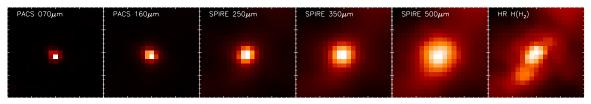


Source Number:460Source Name:HGBS\_J041942.6+271337RA,Dec (J2000):04:19:42.627:13:37

# Spectral Energy Distribution:

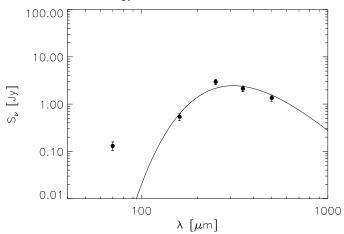


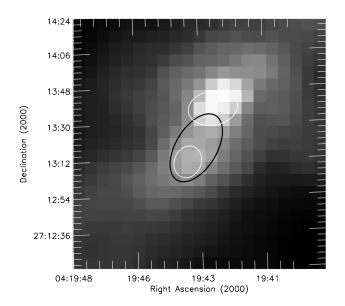


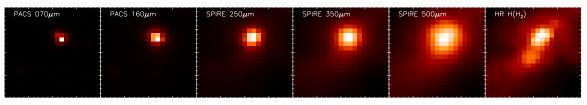


Source Number:461Source Name:HGBS\_J041943.3+271317RA,Dec (J2000):04:19:43.3Q7:13:17

### Spectral Energy Distribution:

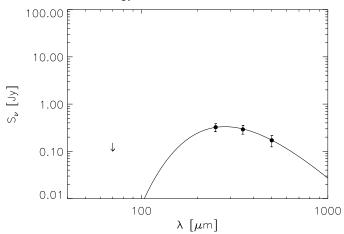


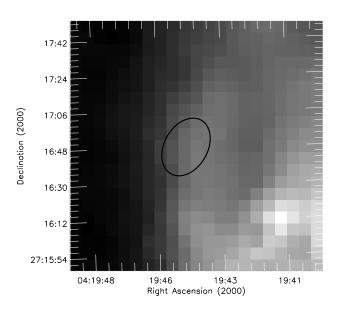




Source Number:462Source Name:HGBS\_J041944.5+271648RA,Dec (J2000):04:19:44.527:16:48

### Spectral Energy Distribution:

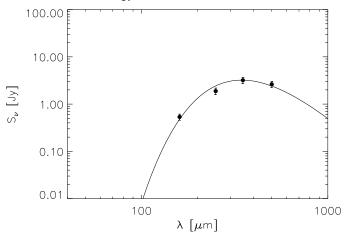


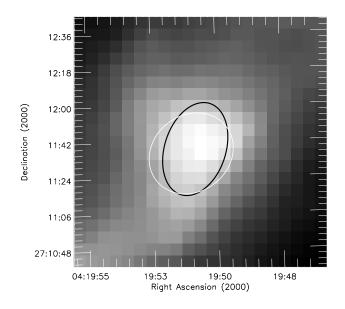


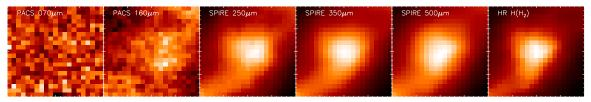
PACS 070 $\mu$ m	PACS 160µm	SPIRE 250µm	SPIRE 350µm	SPIRE 500µm	HR H(H <sub>2</sub> )

Source Number:463Source Name:HGBS\_J041951.2+271138RA,Dec (J2000):04:19:51.227:11:38

### Spectral Energy Distribution:

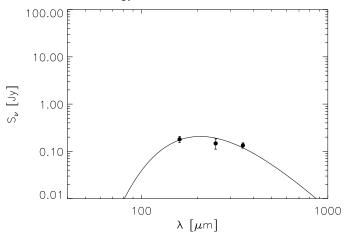


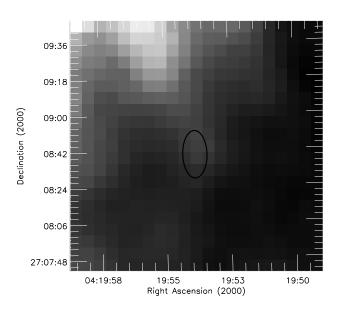




Source Number:464Source Name:HGBS\_J041954.1+270839RA,Dec (J2000):04:19:54.127:08:39

### Spectral Energy Distribution:

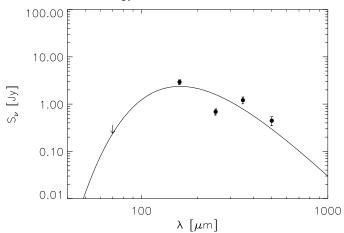


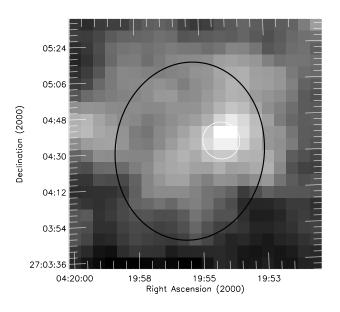


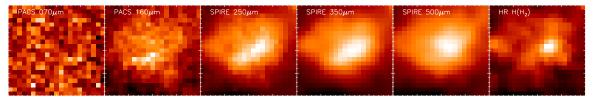
PACS 070µm	PACS 160µm	SPIRE 250µm	SPIRE 350µm	SPIRE 500µm	HR H(H <sub>2</sub> )

Source Number:465Source Name:HGBS\_J041955.6+270430RA,Dec (J2000):04:19:55.627:04:30

### Spectral Energy Distribution:

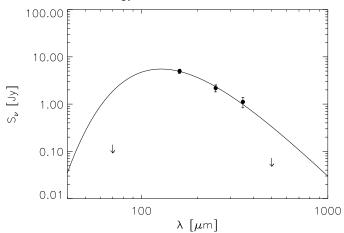


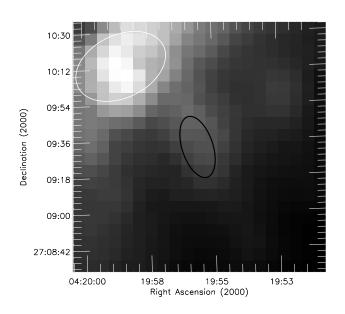




Source Number:466Source Name:HGBS\_J041955.8+270932RA,Dec (J2000):04:19:55.827:09:32

### Spectral Energy Distribution:





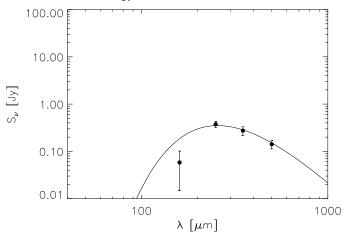
PACS 070 $\mu$ m	PACS 160µm	SPIRE 250µm	SPIRE 350µm	SPIRE 500µm	HR H(H <sub>2</sub> )
	1				

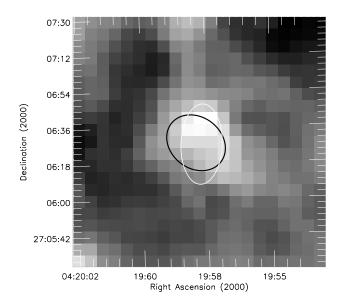
 Source Number:
 467

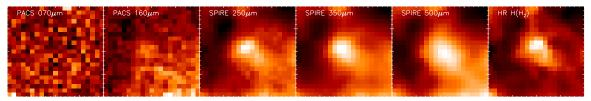
 Source Name:
 HGBS\_J041958.0+270628

 RA,Dec (J2000):
 04:19:58.0
 27:06:28

### Spectral Energy Distribution:

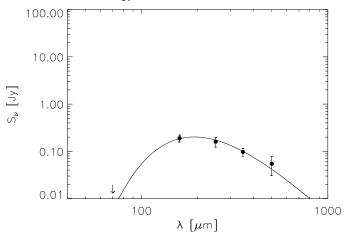


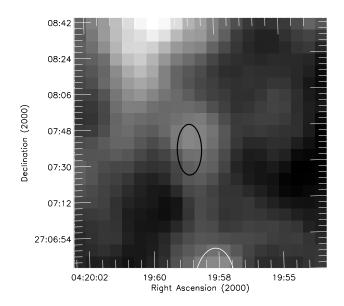





Source Number:468Source Name:HGBS\_J041958.6+270736RA,Dec (J2000):04:19:58.627:07:36

### Spectral Energy Distribution:

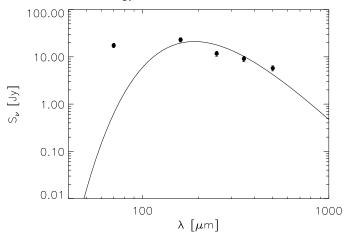


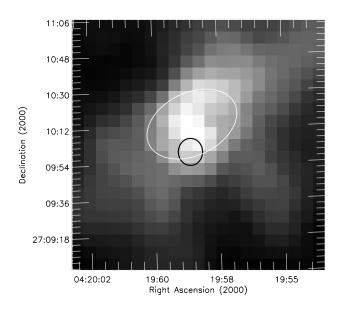


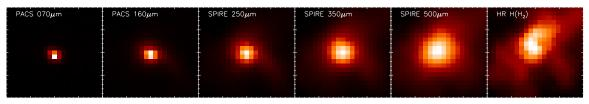


Source Number:469Source Name:HGBS\_J041958.7+270959RA,Dec (J2000):04:19:58.727:09:59

# Spectral Energy Distribution:

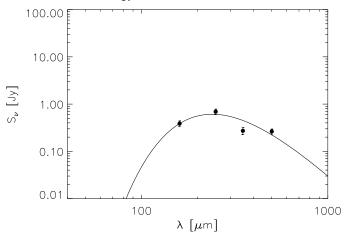


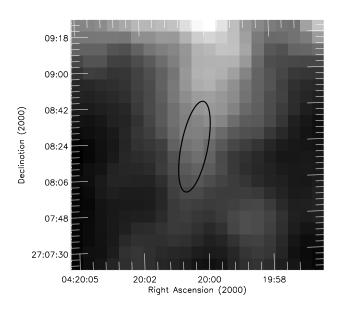





Source Number:470Source Name:HGBS\_J042000.4+270821RA,Dec (J2000):04:20:00.427:08:21

## Spectral Energy Distribution:

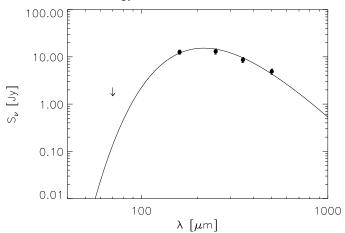


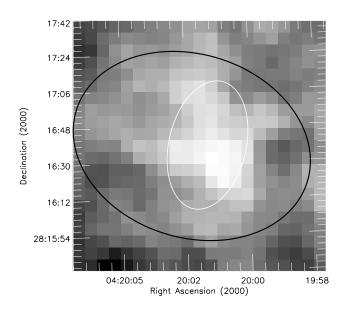


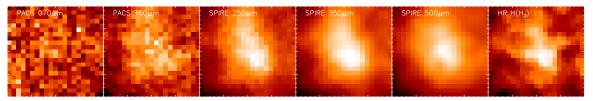


Source Number:471Source Name:HGBS\_J042002.2+281638RA,Dec (J2000):04:20:02.228:16:38

### Spectral Energy Distribution:

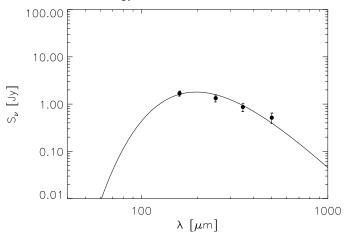


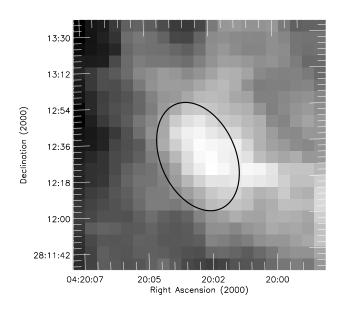


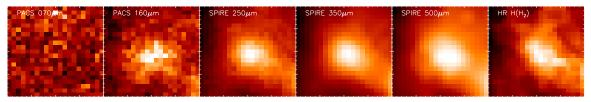


Source Number:472Source Name:HGBS\_J042002.9+281229RA,Dec (J2000):04:20:02.928:12:29

## Spectral Energy Distribution:

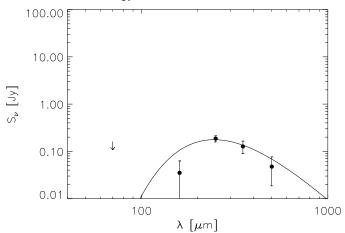


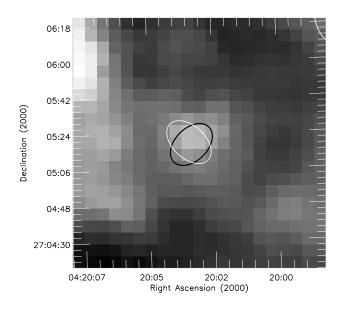


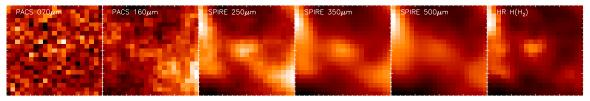


Source Number:473Source Name:HGBS\_J042003.2+270518RA,Dec (J2000):04:20:03.227:05:18

## Spectral Energy Distribution:

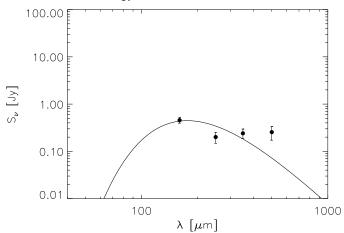


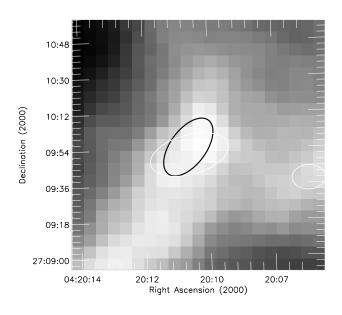


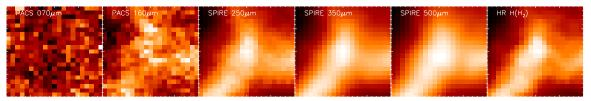


Source Number:474Source Name:HGBS\_J042010.4+270955RA,Dec (J2000):04:20:10.427:09:55

### Spectral Energy Distribution:

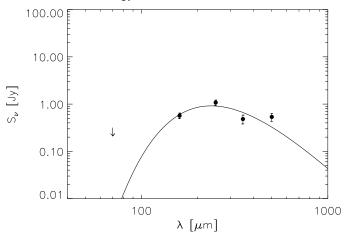


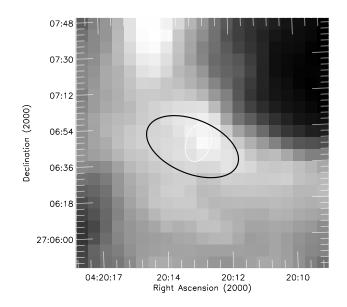


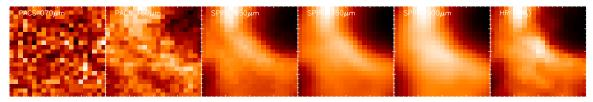


Source Number:475Source Name:HGBS\_J042013.4+270644RA,Dec (J2000):04:20:13.427:06:44

## Spectral Energy Distribution:

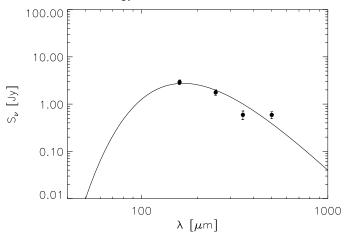


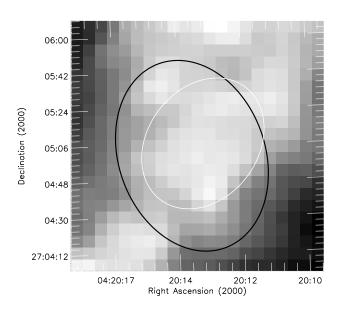


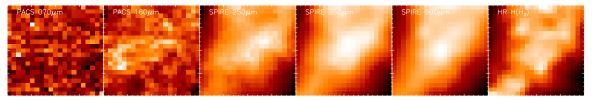


Source Number:476Source Name:HGBS\_J042013.9+270500RA,Dec (J2000):04:20:13.927:05:00

### Spectral Energy Distribution:

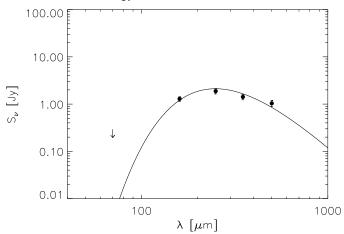


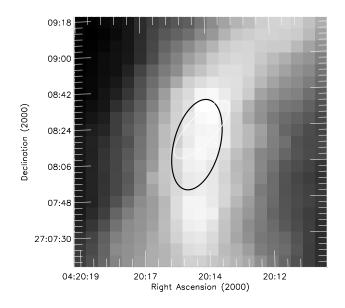


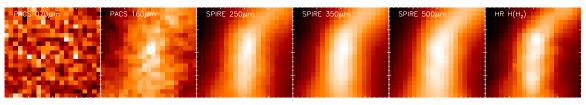


Source Number:477Source Name:HGBS\_J042014.8+270815RA,Dec (J2000):04:20:14.827:08:15

# Spectral Energy Distribution:

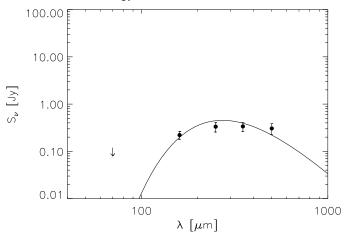


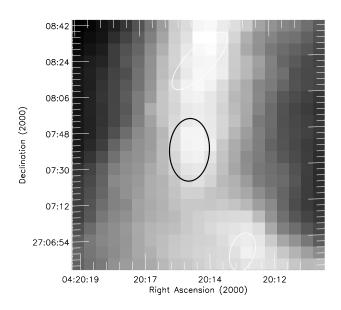


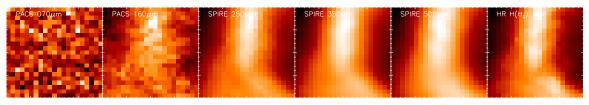


Source Number:478Source Name:HGBS\_J042015.1+270738RA,Dec (J2000):04:20:15.127:07:38

## Spectral Energy Distribution:

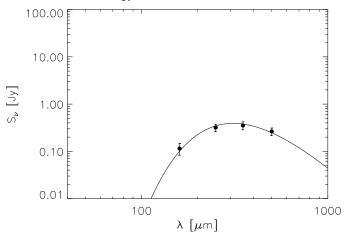


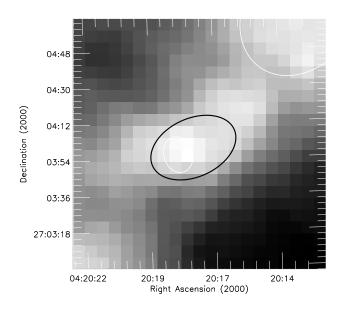


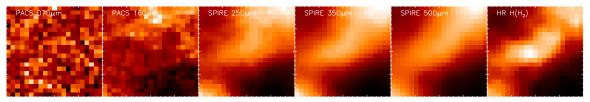


Source Number:479Source Name:HGBS\_J042017.6+270359RA,Dec (J2000):04:20:17.627:03:59

# Spectral Energy Distribution:

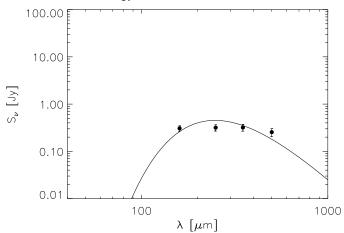


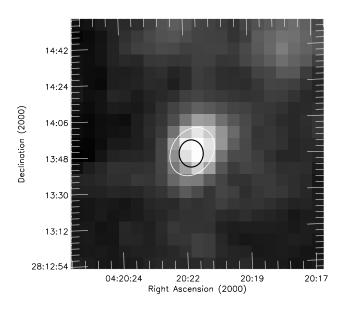





Source Number:480Source Name:HGBS\_J042021.4+281348RA,Dec (J2000):04:20:21.428:13:48

### Spectral Energy Distribution:





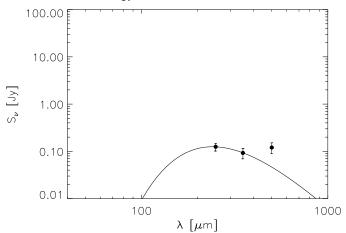


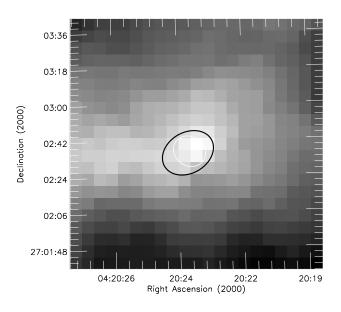
 Source Number:
 481

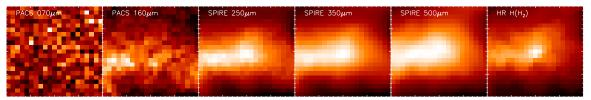
 Source Name:
 HGBS\_J042023.6+270235

 RA,Dec (J2000):
 04:20:23.6
 27:02:35

### Spectral Energy Distribution:

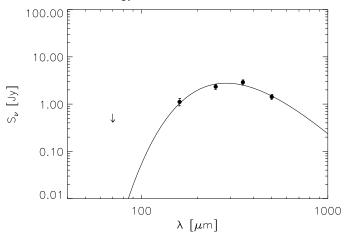


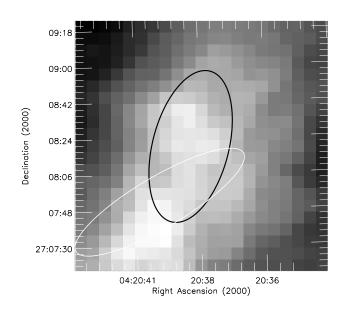


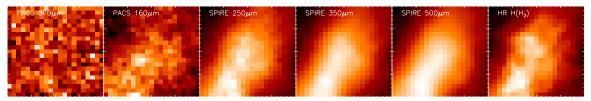


Source Number:482Source Name:HGBS\_J042038.7+270819RA,Dec (J2000):04:20:38.727:08:19

## Spectral Energy Distribution:





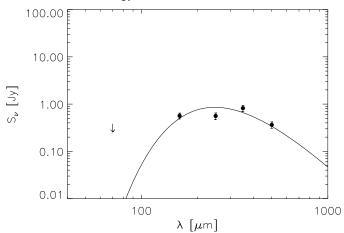


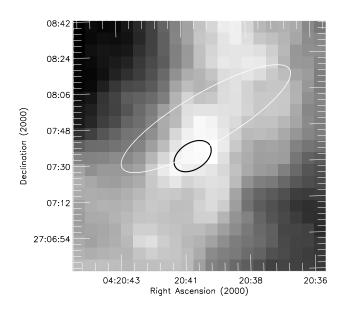
 Source Number:
 483

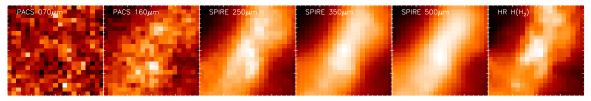
 Source Name:
 HGBS\_J042040.5+270733

 RA,Dec (J2000):
 04:20:40.5
 27:07:33

### Spectral Energy Distribution:

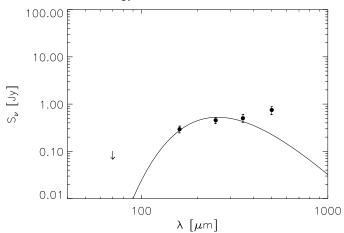


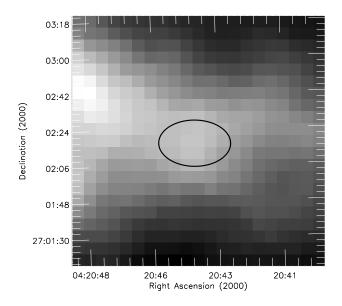


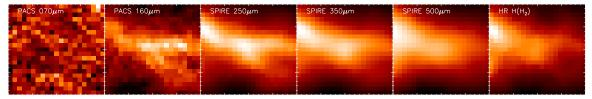


Source Number:484Source Name:HGBS\_J042044.1+270216RA,Dec (J2000):04:20:44.127:02:16

### Spectral Energy Distribution:





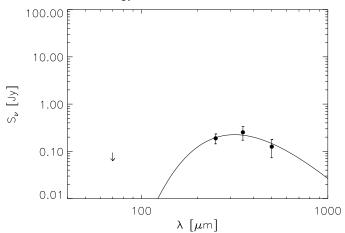


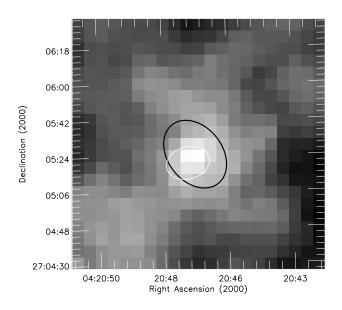
 Source Number:
 485

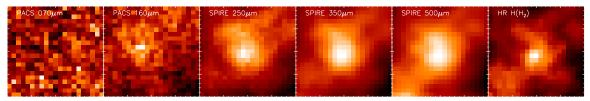
 Source Name:
 HGBS\_J042046.8+270524

 RA,Dec (J2000):
 04:20:46.8
 27:05:24

## Spectral Energy Distribution:

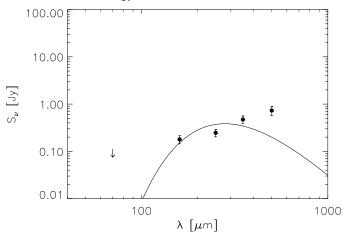


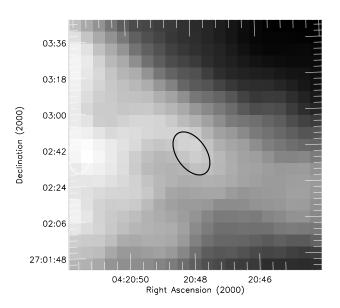


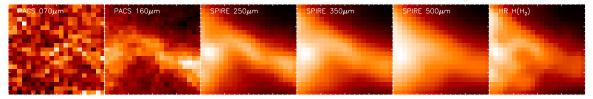


Source Number:486Source Name:HGBS\_J042048.0+270239RA,Dec (J2000):04:20:48.027:02:39

# Spectral Energy Distribution:





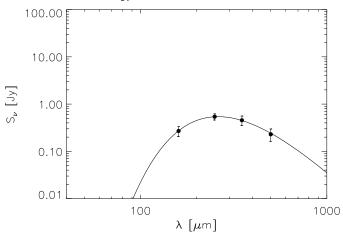


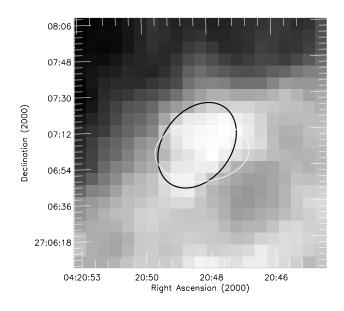
 Source Number:
 487

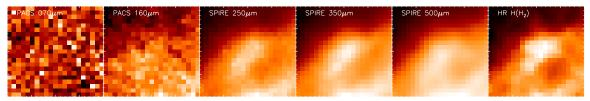
 Source Name:
 HGBS\_J042048.4+270704

 RA,Dec (J2000):
 04:20:48.4
 27:07:04

## Spectral Energy Distribution:

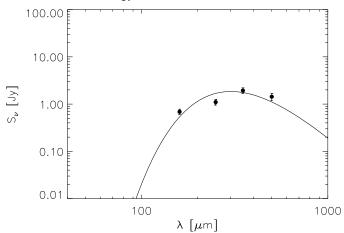


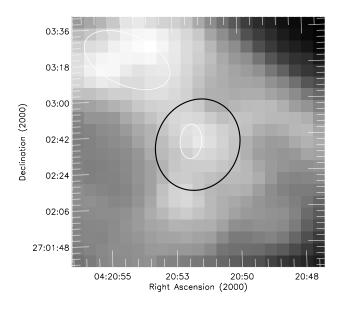


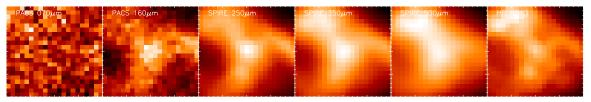


Source Number:488Source Name:HGBS\_J042051.9+270237RA,Dec (J2000):04:20:51.927:02:37

## Spectral Energy Distribution:





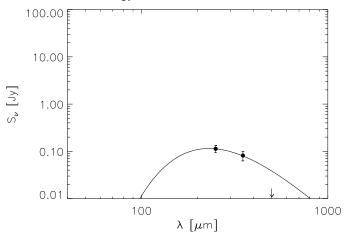


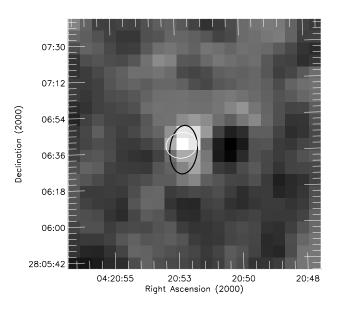
 Source Number:
 489

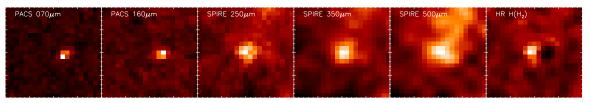
 Source Name:
 HGBS\_J042052.5+280637

 RA,Dec (J2000):
 04:20:52.5
 28:06:37

### Spectral Energy Distribution:





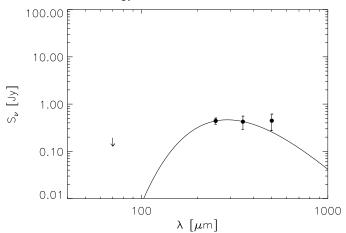


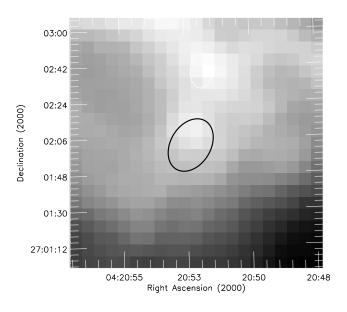
 Source Number:
 490

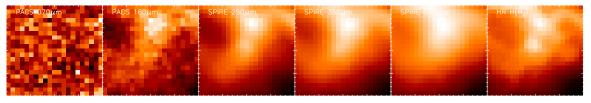
 Source Name:
 HGBS\_J042052.6+270202

 RA,Dec (J2000):
 04:20:52.6
 27:02:02

## Spectral Energy Distribution:

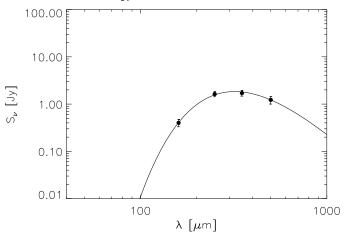


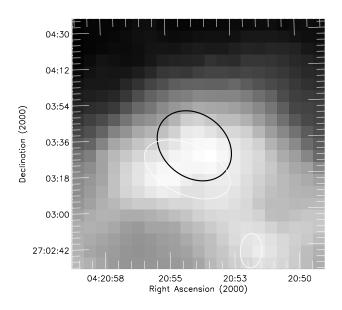


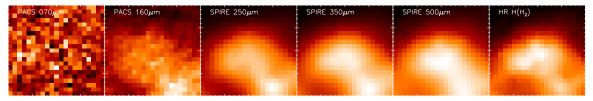


Source Number:491Source Name:HGBS\_J042054.2+270332RA,Dec (J2000):04:20:54.227:03:32

### Spectral Energy Distribution:

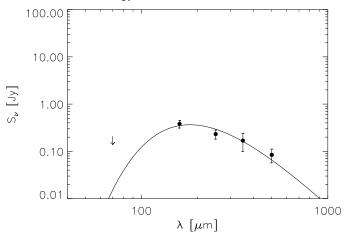


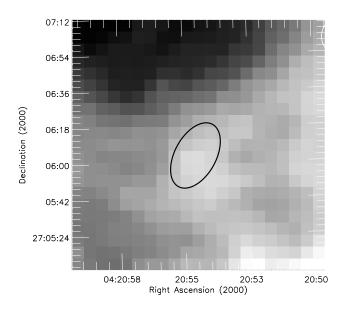


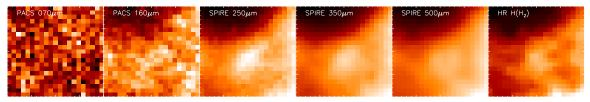


Source Number:492Source Name:HGBS\_J042054.8+270603RA,Dec (J2000):04:20:54.827:06:03

### Spectral Energy Distribution:

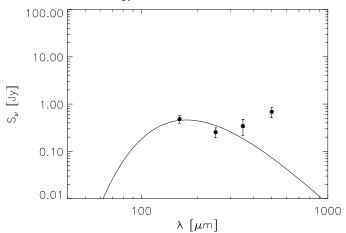


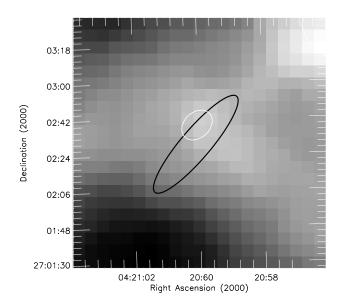


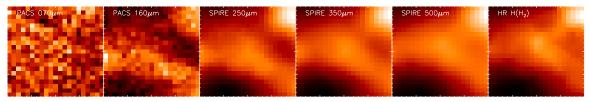


Source Number:493Source Name:HGBS\_J042100.1+270229RA,Dec (J2000):04:21:00.127:02:29

### Spectral Energy Distribution:

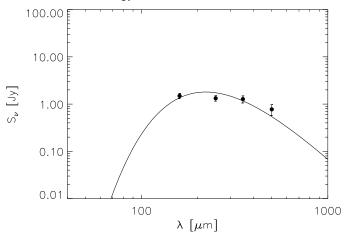


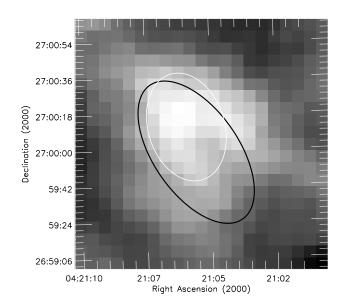


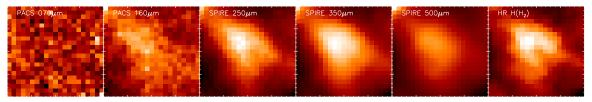


Source Number:494Source Name:HGBS\_J042105.4+265958RA,Dec (J2000):04:21:05.426:59:58

### Spectral Energy Distribution:





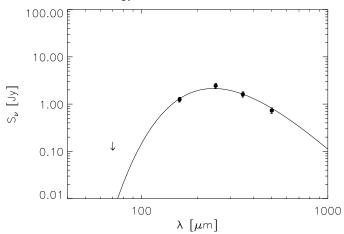


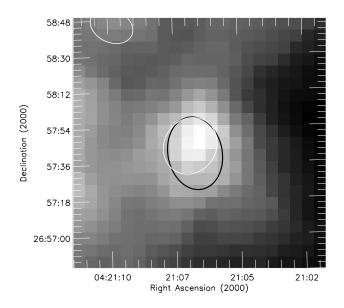
 Source Number:
 495

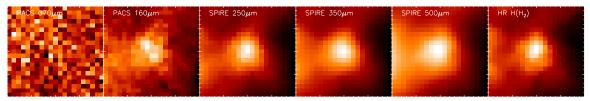
 Source Name:
 HGBS\_J042106.5+265740

 RA,Dec (J2000):
 04:21:06.5
 26:57:40

## Spectral Energy Distribution:





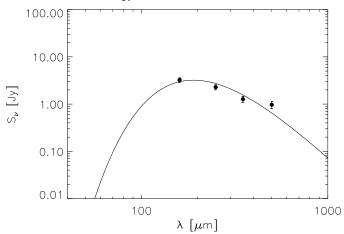


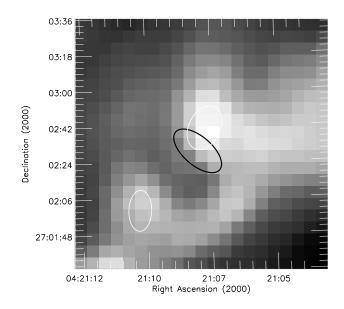
 Source Number:
 496

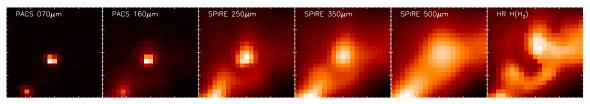
 Source Name:
 HGBS\_J042107.7+270229

 RA,Dec (J2000):
 04:21:07.7
 27:02:29

### Spectral Energy Distribution:

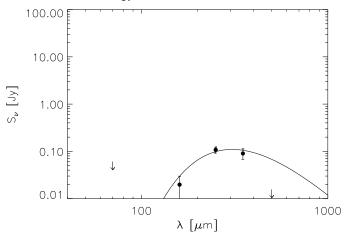


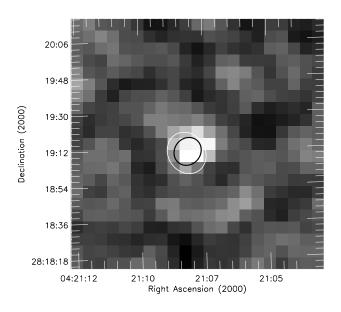


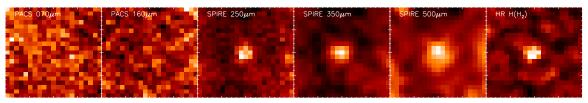


Source Number:497Source Name:HGBS\_J042107.8+281910RA,Dec (J2000):04:21:07.828:19:10

## Spectral Energy Distribution:

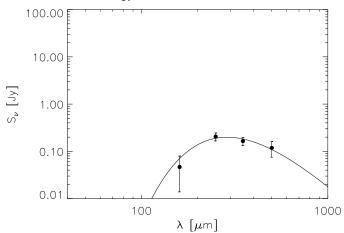


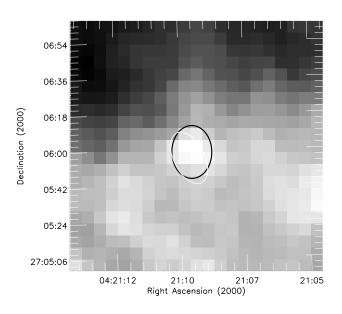


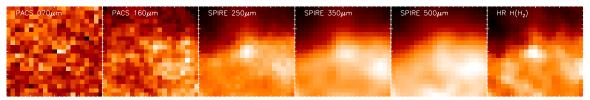


Source Number:498Source Name:HGBS\_J042109.2+270559RA,Dec (J2000):04:21:09.227:05:59

### Spectral Energy Distribution:

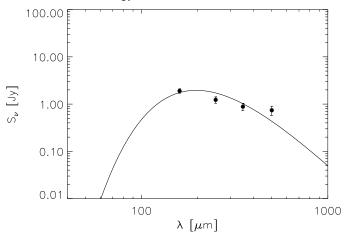


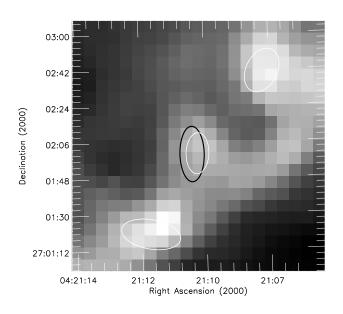


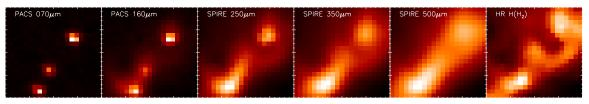


Source Number:499Source Name:HGBS\_J042110.1+270159RA,Dec (J2000):04:21:10.127:01:59

### Spectral Energy Distribution:

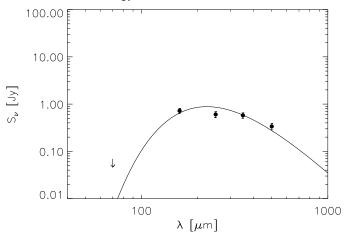


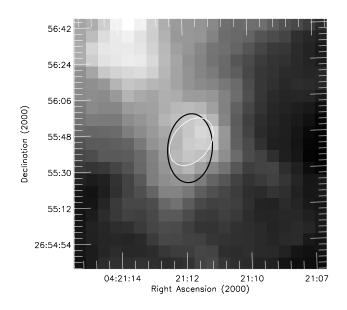





Source Number:500Source Name:HGBS\_J042111.8+265540RA,Dec (J2000):04:21:11.826:55:40

## Spectral Energy Distribution:





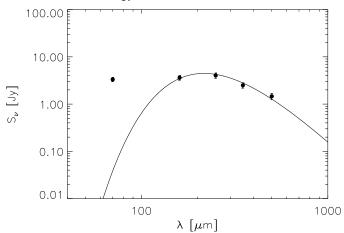


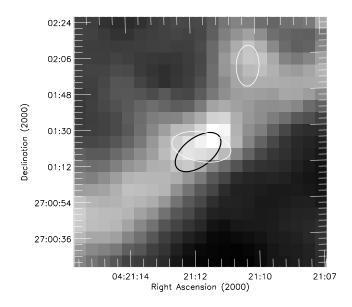
 Source Number:
 501

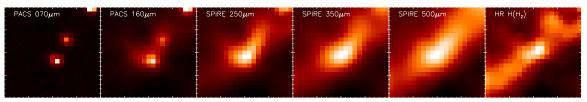
 Source Name:
 HGBS\_J042111.8+270117

 RA,Dec (J2000):
 04:21:11.8
 27:01:17

# Spectral Energy Distribution:

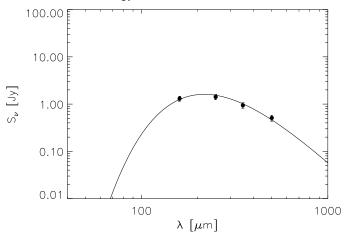


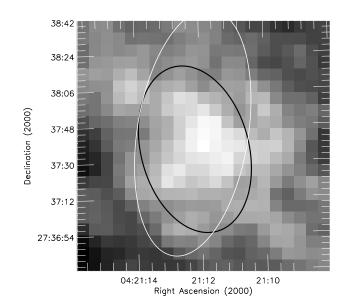


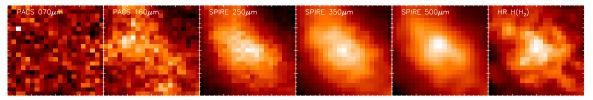


Source Number:502Source Name:HGBS\_J042112.2+273736RA,Dec (J2000):04:21:12.2Q7:37:36

## Spectral Energy Distribution:





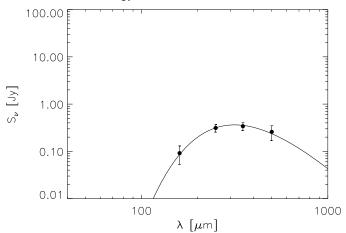


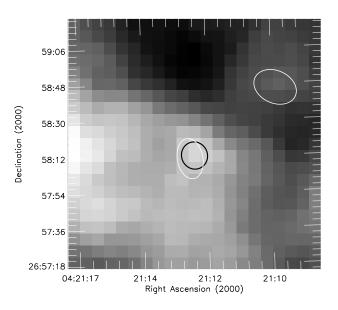
 Source Number:
 503

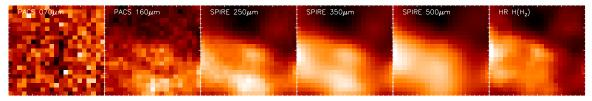
 Source Name:
 HGBS\_J042112.5+265812

 RA,Dec (J2000):
 04:21:12.5
 26:58:12

## Spectral Energy Distribution:





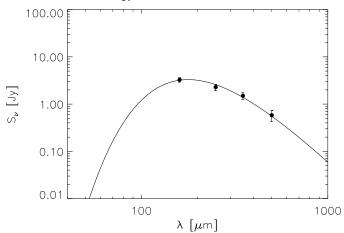


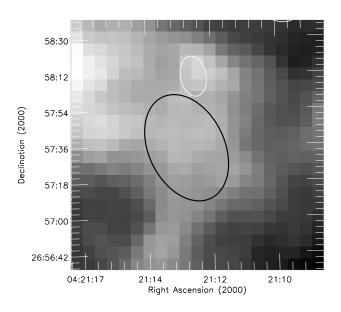
 Source Number:
 504

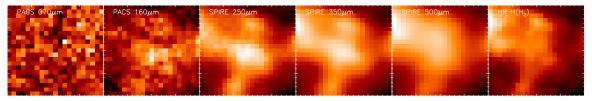
 Source Name:
 HGBS\_J042113.0+265735

 RA,Dec (J2000):
 04:21:13.0
 26:57:35

### Spectral Energy Distribution:

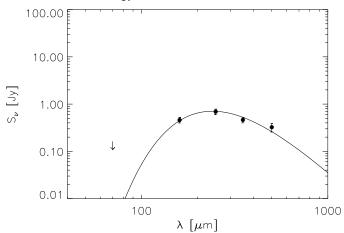


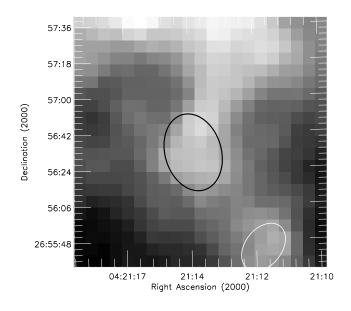


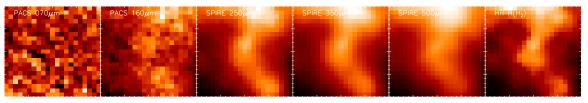


Source Number:505Source Name:HGBS\_J042114.3+265632RA,Dec (J2000):04:21:14.326:56:32

### Spectral Energy Distribution:

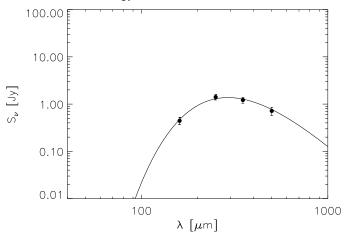


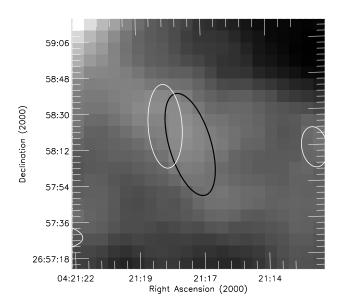


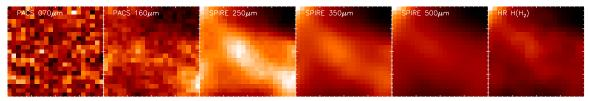


Source Number:506Source Name:HGBS\_J042117.3+265813RA,Dec (J2000):04:21:17.326:58:13

### Spectral Energy Distribution:

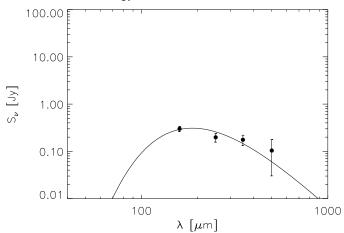


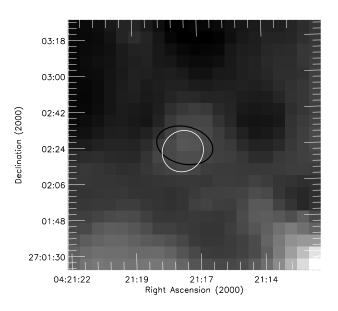




Source Number:507Source Name:HGBS\_J042117.3+270224RA,Dec (J2000):04:21:17.327:02:24

### Spectral Energy Distribution:

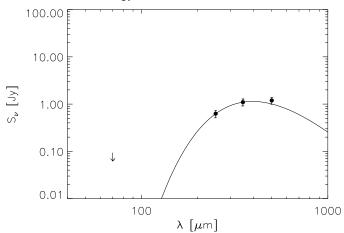


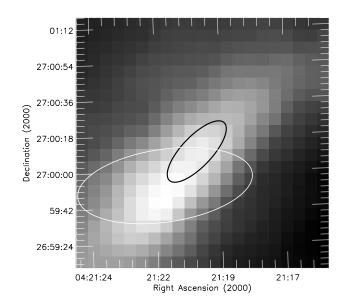


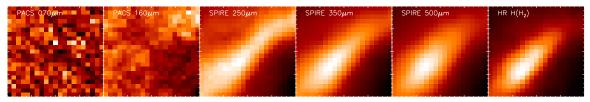
S 160µm	SPIRE 250µm	SPIRE 350µm	SPIRE 500 $\mu$ m	HR H(H <sub>2</sub> )
	ļ	+		
	1			
	S 160μm	S 160μm SPIRE 250μm	S 160μm SPIRE 250μm SPIRE 350μm	S 160µm SPIRE 250µm SPIRE 350µm SPIRE 500µm

Source Number:508Source Name:HGBS\_J042120.1+270009RA,Dec (J2000):04:21:20.127:00:09

### Spectral Energy Distribution:

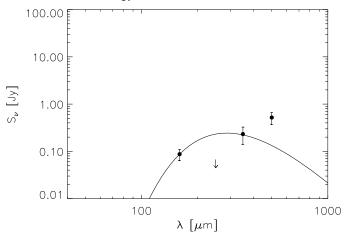


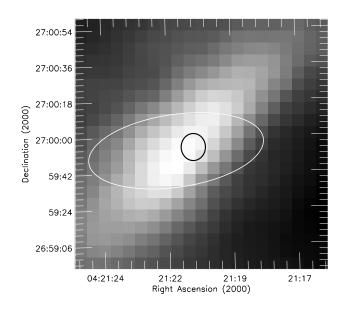


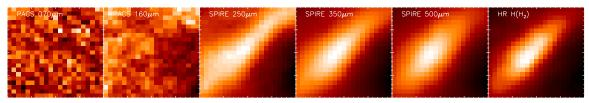


Source Number:509Source Name:HGBS\_J042120.7+265954RA,Dec (J2000):04:21:20.726:59:54

### Spectral Energy Distribution:





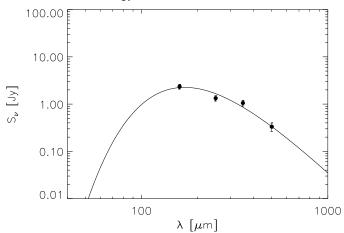


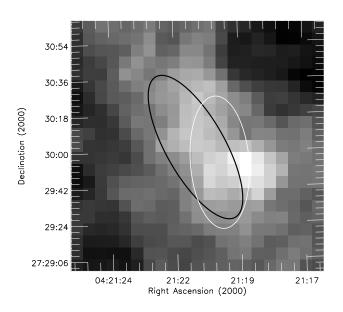
 Source Number:
 510

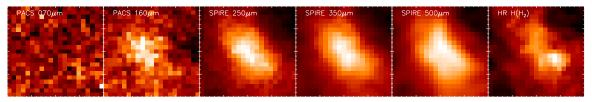
 Source Name:
 HGBS\_J042120.9+273002

 RA,Dec (J2000):
 04:21:20.9
 27:30:02

### Spectral Energy Distribution:





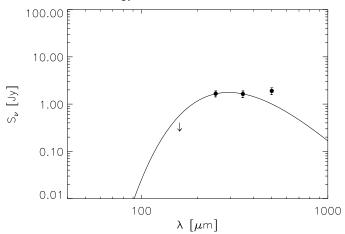


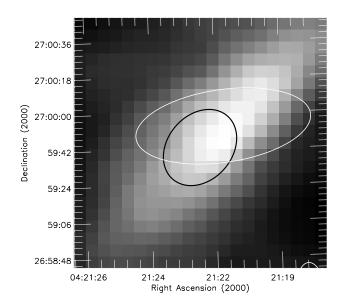
 Source Number:
 511

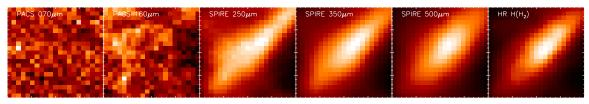
 Source Name:
 HGBS\_J042122.2+265942

 RA,Dec (J2000):
 04:21:22.2
 26:59:42

### Spectral Energy Distribution:

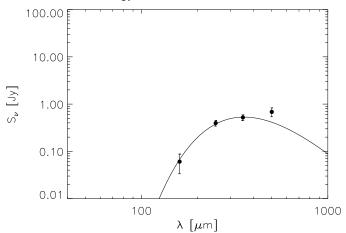


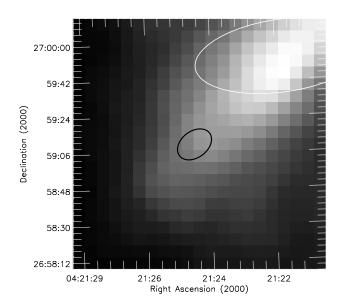


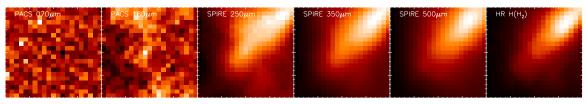


Source Number:512Source Name:HGBS\_J042124.6+265909RA,Dec (J2000):04:21:24.626:59:09

### Spectral Energy Distribution:

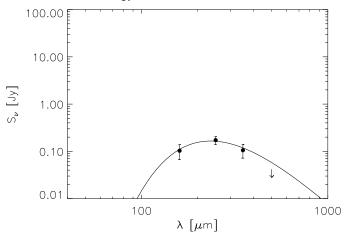


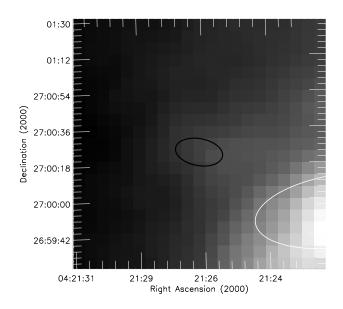


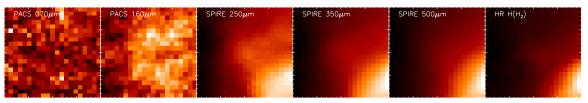


Source Number:513Source Name:HGBS\_J042126.6+270024RA,Dec (J2000):04:21:26.627:00:24

#### Spectral Energy Distribution:

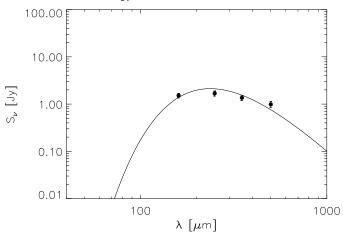


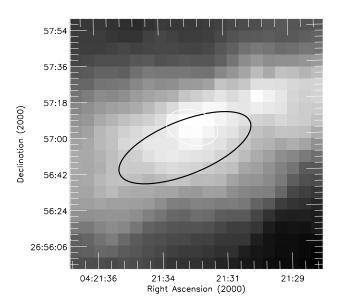


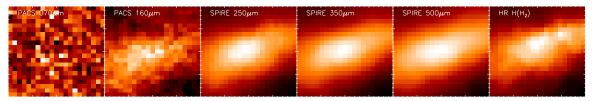


Source Number:514Source Name:HGBS\_J042132.7+265653RA,Dec (J2000):04:21:32.726:56:53

#### Spectral Energy Distribution:

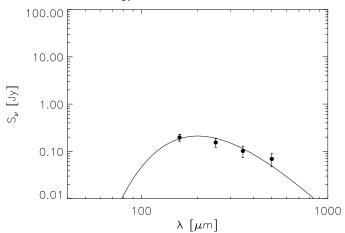


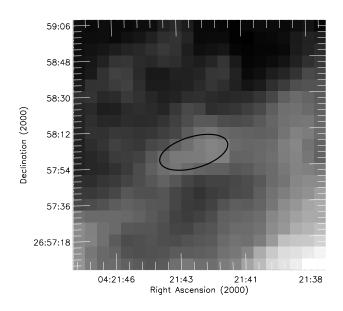


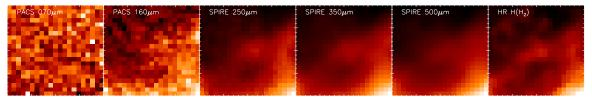


Source Number:515Source Name:HGBS\_J042142.6+265801RA,Dec (J2000):04:21:42.626:58:01

#### Spectral Energy Distribution:

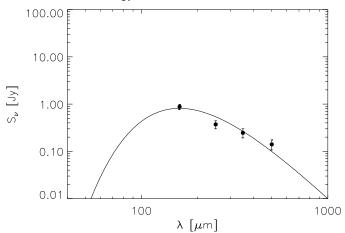


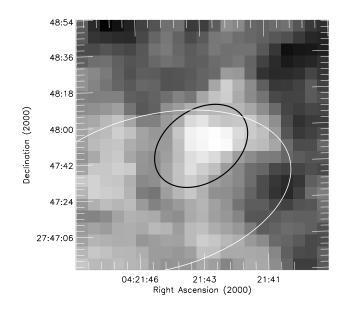


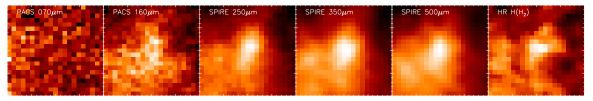


Source Number:516Source Name:HGBS\_J042143.2+274750RA,Dec (J2000):04:21:43.227:47:50

#### Spectral Energy Distribution:

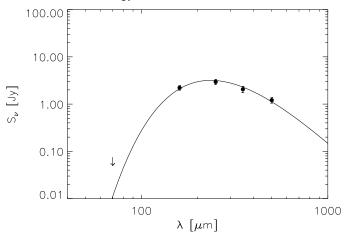


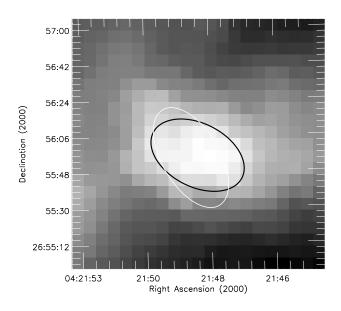


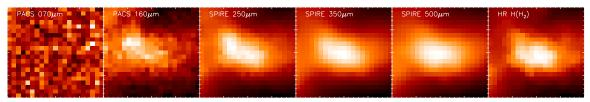


Source Number:517Source Name:HGBS\_J042148.5+265556RA,Dec (J2000):04:21:48.526:55:56

### Spectral Energy Distribution:

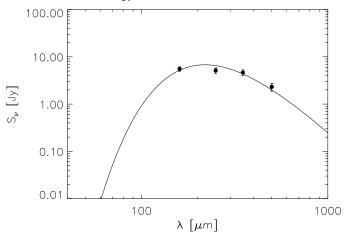


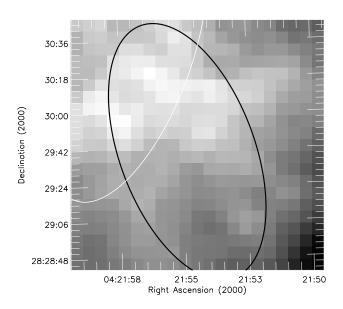


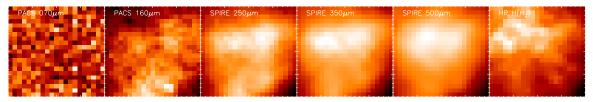


Source Number:518Source Name:HGBS\_J042155.1+282940RA,Dec (J2000):04:21:55.128:29:40

### Spectral Energy Distribution:





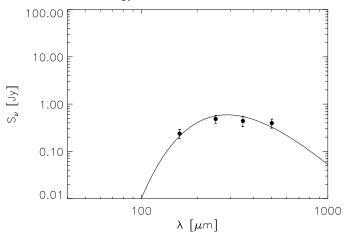


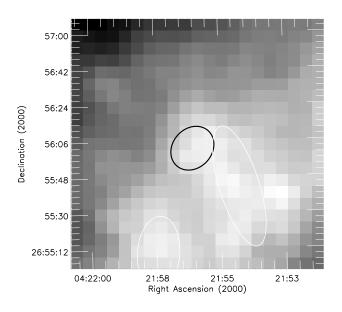
 Source Number:
 519

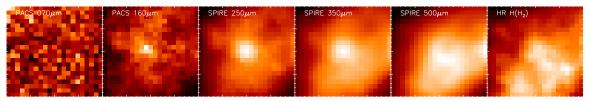
 Source Name:
 HGBS\_J042156.2+265602

 RA,Dec (J2000):
 04:21:56.2
 26:56:02

### Spectral Energy Distribution:





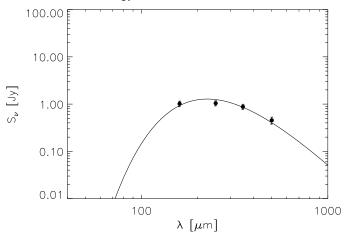


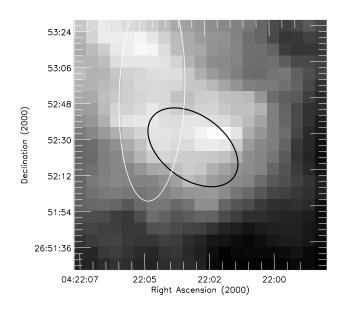
 Source Number:
 520

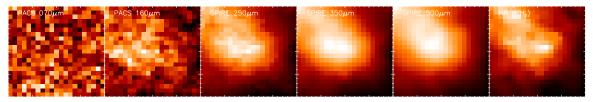
 Source Name:
 HGBS\_J042202.9+265224

 RA,Dec (J2000):
 04:22:02.9
 26:52:24

### Spectral Energy Distribution:

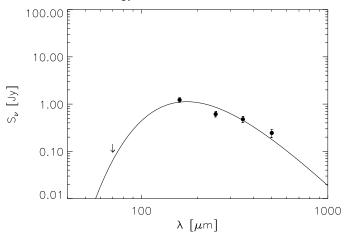


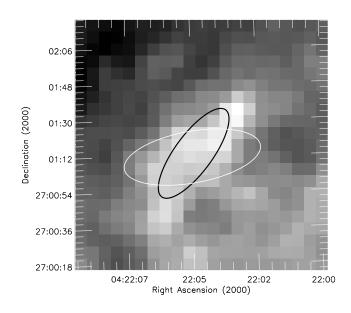


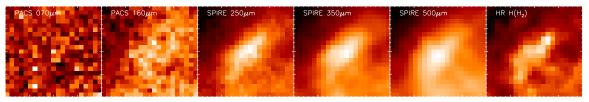


Source Number:521Source Name:HGBS\_J042204.7+270113RA,Dec (J2000):04:22:04.727:01:13

### Spectral Energy Distribution:

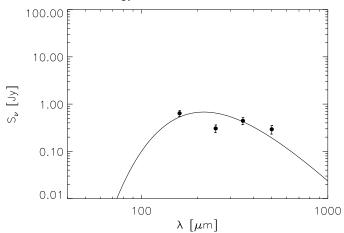


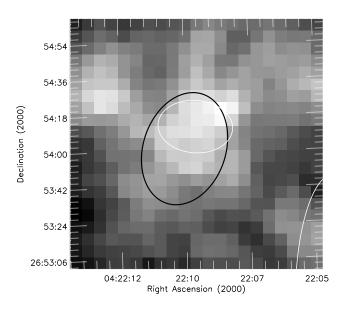


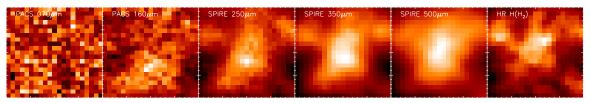


Source Number:522Source Name:HGBS\_J042209.6+265401RA,Dec (J2000):04:22:09.626:54:01

### Spectral Energy Distribution:





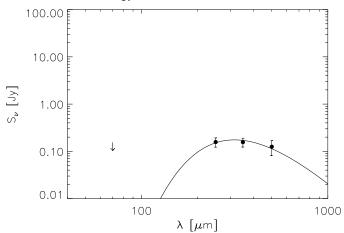


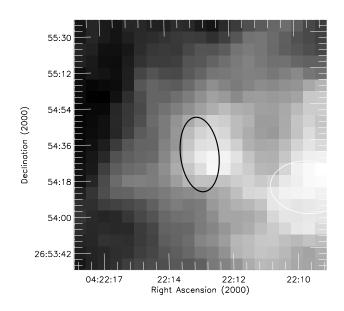
 Source Number:
 523

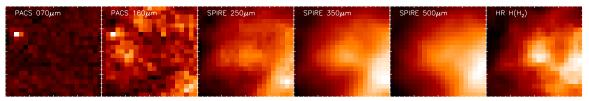
 Source Name:
 HGBS\_J042213.2+265429

 RA,Dec (J2000):
 04:22:13.2
 26:54:29

### Spectral Energy Distribution:

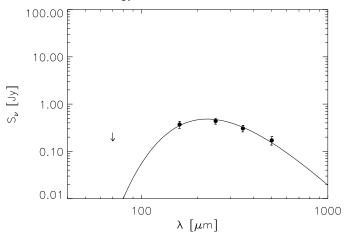


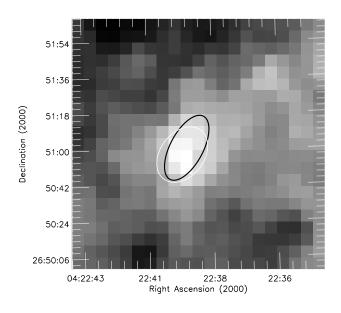


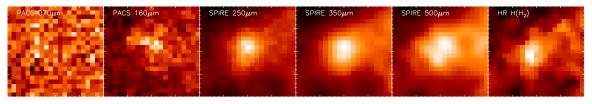


Source Number:524Source Name:HGBS\_J042239.4+265100RA,Dec (J2000):04:22:39.426:51:00

### Spectral Energy Distribution:

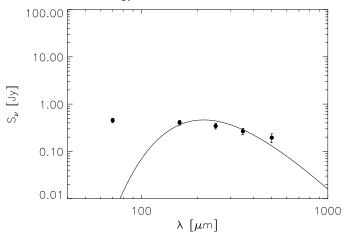


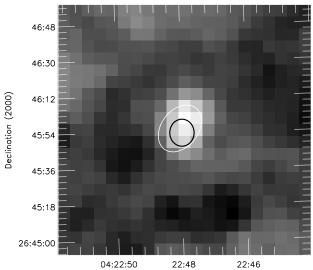





525 Source Number: Source Name: HGBS\_J042248.0+264553 RA,Dec (J2000): 04:22:48.0 26:45:53

### Spectral Energy Distribution:



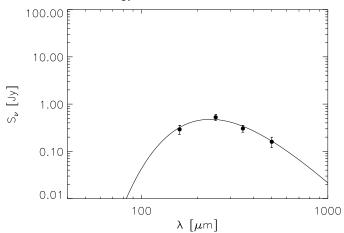


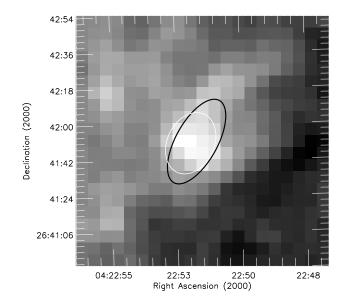
0 22:48 Right Ascension (2000)

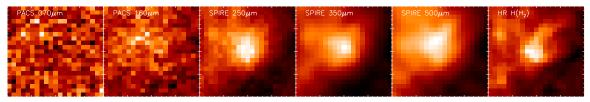


Source Number:526Source Name:HGBS\_J042252.0+264151RA,Dec (J2000):04:22:52.026:41:51

### Spectral Energy Distribution:

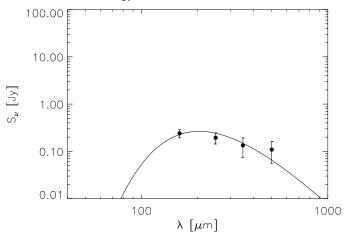


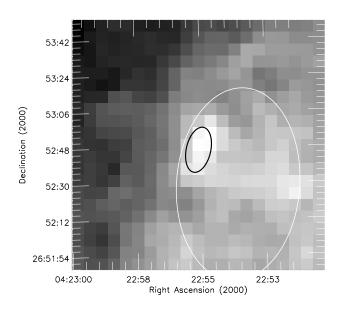


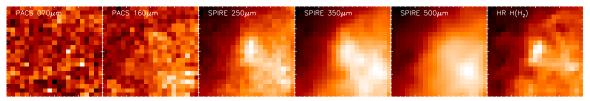


Source Number:527Source Name:HGBS\_J042255.3+265246RA,Dec (J2000):04:22:55.326:52:46

### Spectral Energy Distribution:

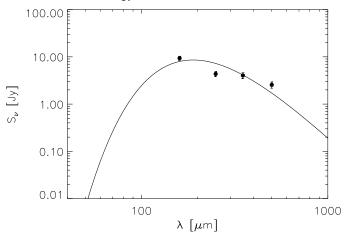


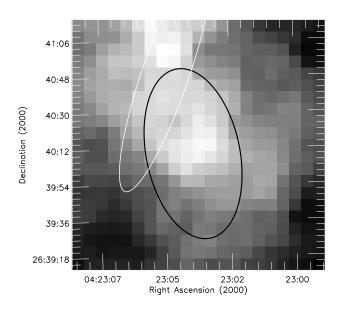


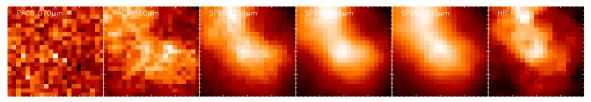


Source Number:528Source Name:HGBS\_J042303.8+264009RA,Dec (J2000):04:23:03.826:40:09

### Spectral Energy Distribution:

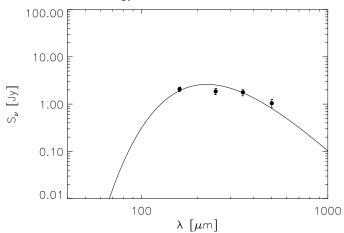


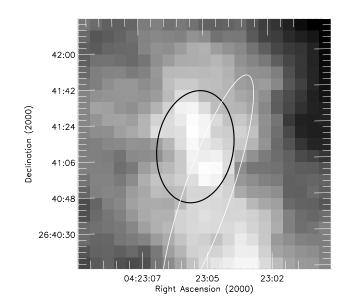


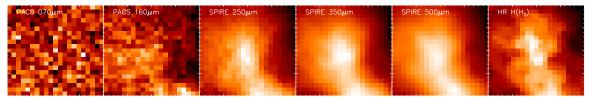


Source Number:529Source Name:HGBS\_J042305.2+264112RA,Dec (J2000):04:23:05.226:41:12

#### Spectral Energy Distribution:

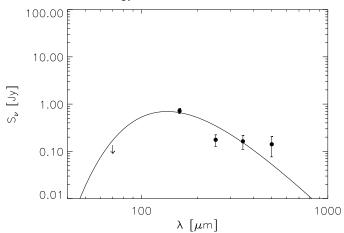


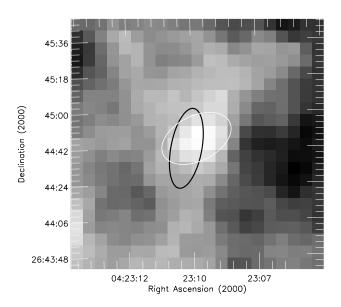


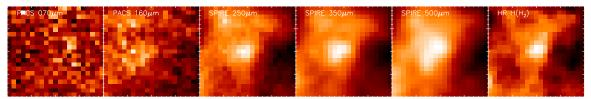


Source Number:530Source Name:HGBS\_J042309.8+264442RA,Dec (J2000):04:23:09.826:44:42

### Spectral Energy Distribution:

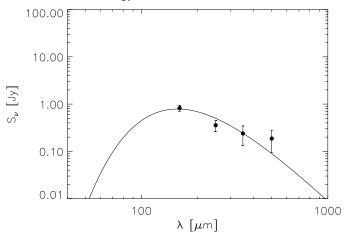


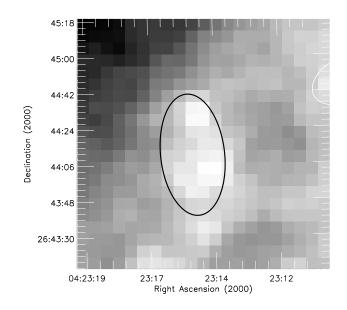


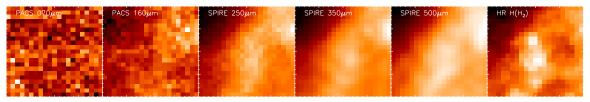


Source Number:531Source Name:HGBS\_J042315.2+264410RA,Dec (J2000):04:23:15.226:44:10

#### Spectral Energy Distribution:

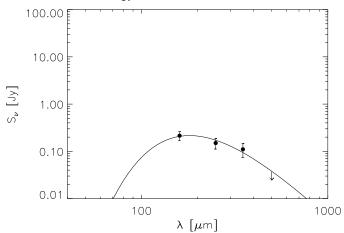


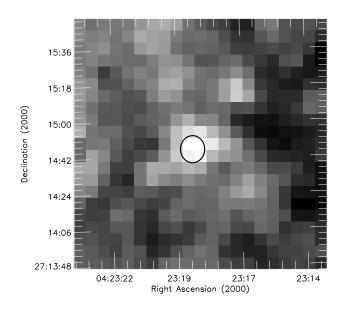


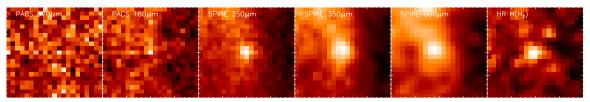


Source Number:532Source Name:HGBS\_J042318.6+271446RA,Dec (J2000):04:23:18.627:14:46

### Spectral Energy Distribution:

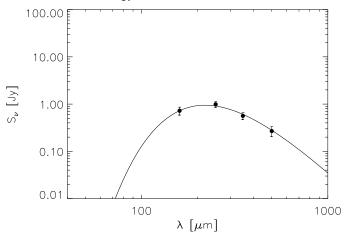


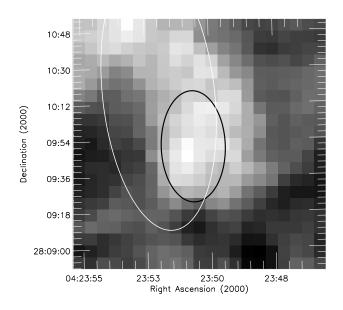





Source Number:533Source Name:HGBS\_J042351.0+280950RA,Dec (J2000):04:23:51.028:09:50

### Spectral Energy Distribution:

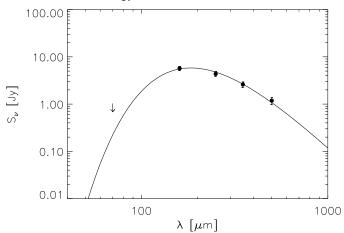


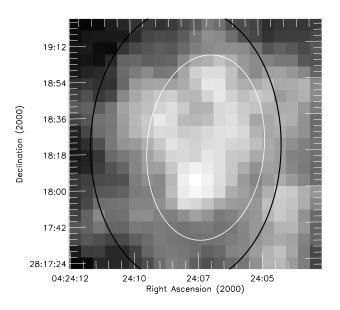


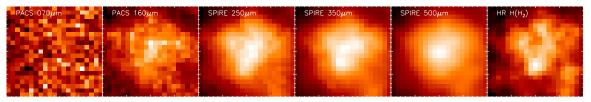


Source Number:534Source Name:HGBS\_J042407.6+281821RA,Dec (J2000):04:24:07.628:18:21

### Spectral Energy Distribution:

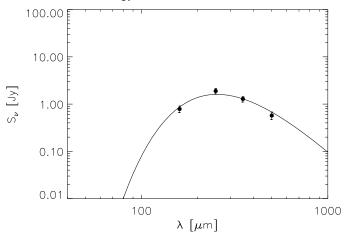


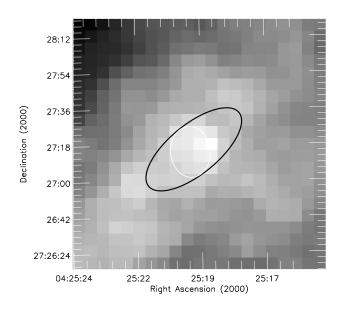


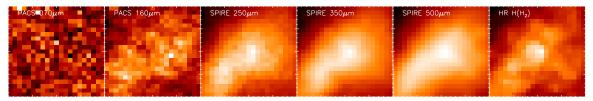


Source Number:535Source Name:HGBS\_J042519.5+272715RA,Dec (J2000):04:25:19.527:27:15

### Spectral Energy Distribution:







 Source Number:
 536

 Source Name:
 HGBS\_J042522.2+272645

 RA,Dec (J2000):
 04:25:22.2
 27:26:45

#### Spectral Energy Distribution:

